Epi Week: 11 2025



### Nigeria Centre for Disease Control and Prevention

Protecting the health of Nigerians

www.ncdc.gov.ng

PLOT 801 EBITU UKIWE STREET, JABI ABUJA, NIGERIA. TOLL-FREE CALL: 6232. Email: info@ncdc.gov.ng

@NCDCgov

# **Lassa Fever Situation Report**

Epi Week 11: 10<sup>th</sup> – 16<sup>th</sup> March 2025

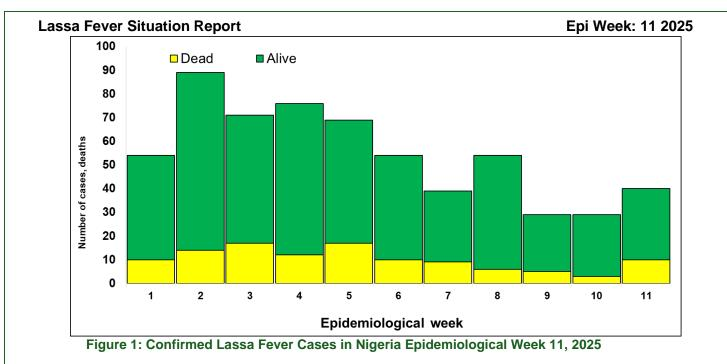
## **Key Points**

Table 1: Summary of the current week (11), cumulative Epi week 11, 2025 and comparison with the previous year (2024)

Reporting Period	Suspected cases	Confirmed cases	Probable cases	Deaths (Confirmed cases)	Case Fatality Ratio (CFR)	States and LGAs affected (Confirmed cases)
Current week (week 11)	262	40	0	10	25.0%	State(s):9 LGA(s): 23
2025 Cumulative (week 11)	3223	604	6	113	18.7%	State(s):16 LGA(s): 84
2024 Cumulative (week 11)	4726	766	16	142	18.5%	State(s):27 LGA(s): 123

## **Highlights**

- In week 11, the number of new confirmed cases increased from 28 in epi week 10, of 2025 to 40. These were reported in Taraba, Bauchi, Ondo, Edo, Kaduna, Ebonyi, Enugu, Nasarawa, and FCT States (Table 3)
- Cumulatively in week 11, 2025, 113 deaths have been reported with a case fatality rate (CFR) of 18.7% which is higher than the CFR for the same period in 2024 (18.5%)
- In total for 2025, 16 States have recorded at least one confirmed case across 84 Local Government Areas (Figures 2 and 3)
- Seventy-one (71%) of all confirmed Lassa fever cases were reported from these three states (Ondo, Bauchi and Edo) while 29% were reported from 13 states with confirmed Lassa fever cases. Of the 71% confirmed cases, Ondo reported 30%, Bauchi 24%, and Edo 17%
- The predominant age group affected is 21-30 years (Range: 1 to 94 years, Median Age: 30 years). The male-to-female ratio for confirmed cases is 1:0.8 (Figure 4)
- The number of suspected cases decreased compared to that reported for the same period in 2024.
- Two new healthcare workers were affected in the reporting week 11.
- National Lassa fever multi-partner, multi-sectoral Incident Management System (IMS) activated to coordinate the response activities at all levels.



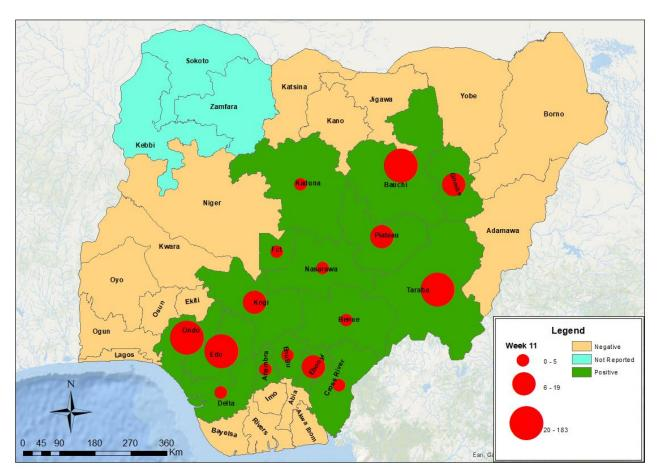
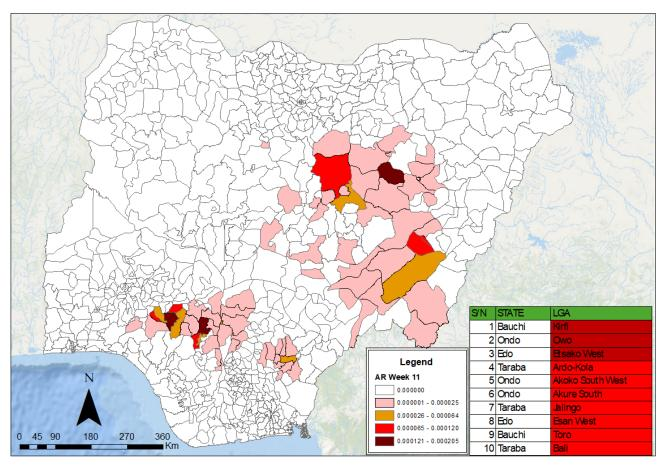


Figure 2: Confirmed Lassa Fever Cases by States in Nigeria, Week 11, 2025



#### Figure 3: Confirmed Lassa Fever Attack Rate per 100,000 Population for LGAs in Nigeria, Week 11, 2025

Table 2:Key Indicators for the Current Week in 2	025 and Trend Co	ompared to the Pre	vious Week, Nigeria

Symptomatic contacts	Number for current week	Trend from previous week	Cumulative number for 2025	
Probable cases	0	Ļ	6	
Health Care Worker affected	2	Ŷ	19	
Cases managed at the treatment centres	30	<b>↑</b>	490	
Contact tracing				
Cumulative contact listed	23	Ļ	1017	
Contacts under follow up	288	Ļ	288	
Contacts completed follow up	51	Ŷ	194	
Symptomatic contacts	0	$\leftarrow \rightarrow$	14	
Positive contacts	0	$\leftarrow \rightarrow$	12	
Contacts lost to follow up	0	$\leftarrow \rightarrow$	0	

Key

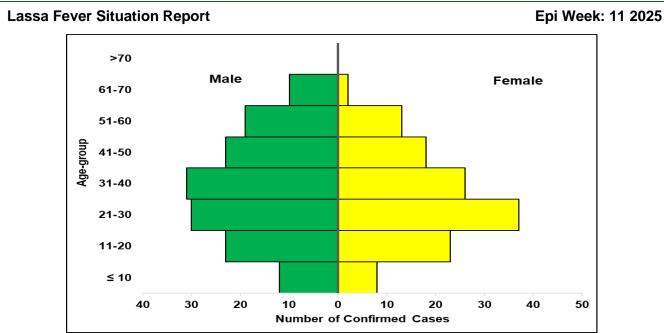
Increase
 Decrease
 No difference

➡ No difference

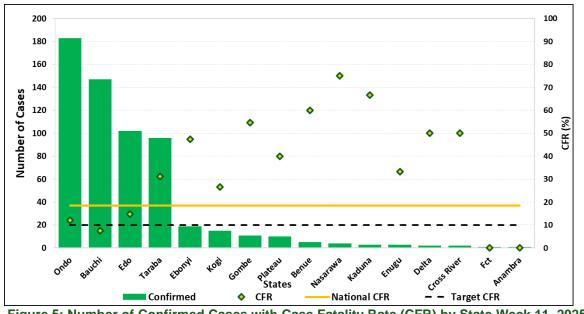
## Lassa Fever Situation Report Epi Week: 11 2025 Table 3: Weekly and Cumulative Number of Suspected and Confirmed Cases for 2025

		Current week: (Week 11 )						Cumulative (Week 1 - 11)					
	States	Cases				Deaths		Cases			Deaths		
	States	Suspected	Confirmed	Trend	Probable HCW*	(Confirmed Cases)	Suspected	Confirmed	Probable	HCW*	(Confirmed Cases		
1	Ondo	84	7	▼		1	872	183		8	22		
2	Bauchi	41	8	▼		1	617	147	1	4	12		
3	Edo	56	4	▼			1008	102		1	15		
4	Taraba	25	12	<b></b>		4	228	96		2	30		
5	Ebonyi	10	2	<b></b>	1	1	93	19		1	9		
6	Kogi	1		•			63	15			4		
7	Gombe	2					50	11	1	2	6		
8	Plateau	1		•			32	10			4		
9	Benue						27	5	4		3		
10	Nasarawa	4	1	<b></b>			54	4			3		
11	Kaduna	7	3	<b></b>		2	18	3			2		
12	Enugu	4	2	<b></b>		1	15	3			1		
13	Delta			•			15	2			1		
14	Cross River	10					29	2			1		
15	Fct	2	1	<b></b>	1		7	1		1			
16	Anambra	1		•			8	1					
17	Katsina	1					1						
18	Kwara	1					1						
19	Jigawa						1						
20	Yobe	1					3						
21	Akwa-Ibom						1						
22	Niger						1						
23	Borno						4						
24	Ekiti	1					8						
25	Rivers						4						
26	Adamawa						7						
27	Ogun	3					5						
28	Abia	1					6						
29	Imo						4						
30	Bayelsa						2						
	Оуо	5					23						
32	Lagos	1					9						
33	Kano						7						
	Total	262	40			10	2222	604	6	10	113		
	Total	262	40		2	10	3223	604	6	19	113		

Кеу						
	Decrease					
	Increase					









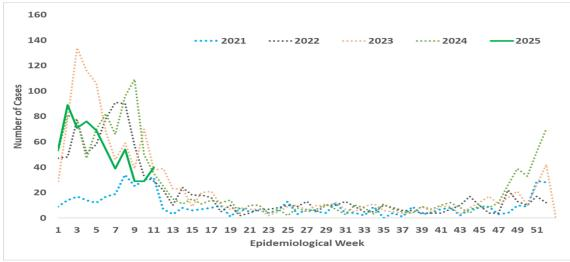


Figure 6: Trend of Confirmed Cases by Epidemiological Week, 2021–2025, Nigeria

#### Epi Week: 11 2025

#### Lassa Fever Situation Report Response activities

- Shared findings on the ongoing LF Case Management need assessment across the designated Treatment Centres
- Held the weekly National risk communication stakeholders meeting
- Held bilateral meeting with WHO HQ on areas of mutual collaboration
- Held a pre-deployment briefing for members of NRRT
- Deployed the 2nd Batch of NRRT to three states (Gombe, Nasarawa and Benue)
- Participated in the official handing over of laboratory equipment by IHVN to the Ondo State Public Health laboratory
- Held bilateral discussions with MSF Geneva on mutual areas of collaboration for Lassa fever
- Identified areas of mutual collaboration with the Nigeria Health Watch
- Conducted LF CM need assessment across the designated Treatment Centers
- Held the final and 7<sup>th</sup> Lassa Fever webinar in the readiness series for the 2024/2025 outbreak season
- Case management pillar with support from Georgetown Global Health Nigeria (GGHN) facilitated the 7<sup>th</sup> LF webinar
- Commenced the first round of 3-monthly participants follow-up and blood sampling exercise at FMC Owo and ISTH Edo states sites
- · Conducted the baseline audiometry assessment at FMCO and ISTH sites
- Deployed National Rapid Response Teams to support onsite control and management efforts using a One Health approach
- Collaborated with the HEPR department to hold a briefing for teams to guide logistics, reporting channels and conduct of teams in line with stipulated guidelines
- Ongoing need assessment across the designated LF TCs
- Planning meeting for a Monthly Webinar Series on Lassa fever Case Mgt (Initiated by Georgetown University & its local affiliate, GGHN
- Orientation on the use of the Lassa fever Advocacy toolkit for preparedness and response supported by BA-N
- · Plan to hold the 6th Lassa Fever webinar series in collaboration with the FMENv and partners
- HCWs trained on case mgt in Bauchi, Ebonyi & Benue states
- · Planning meeting for training of HCWs on case mgt in Plateau & Taraba state scheduled
- Activation of the Lassa Fever Incident Management System coordinated at the National Public Health Emergency Operation Centre
- Reviewed the Lassa Fever Advocacy toolkit with support from BA-N
- Held the 5<sup>th</sup> Webinar in the series in collaboration with the Laboratory pillar
- · Conducted the Lassa fever risk assement in preparation for the 2025 outbreak season
- Daily reviews of updates from SITAware/PHI meetings
- · Continued provision of offsite support to all States sending daily and weekly situation reports
- Confirmed cases are treated at identified treatment centres across the states
- · Dissemination of reviewed case management and safe burial practices guidelines
- · IPC Guideline development workshop conducted in Bauchi State supported by WB through CoPREP
- Diagnosis of all samples in the Eight Lassa fever testing laboratories across the country
- External Quality Assurance (EQA) panel preparation for all testing laboratories ongoing
- Optimization of UBTH Benin and FMC Makurdi
- Participated in the 5<sup>th</sup> webinar series focused on Laboratory Preparedness for Lassa fever Outbreaks
- Distribution of response commodities -PPEs, Ribavirin (injection and tablets) body-bags, thermometers, hypochloride hand sanitizers, and IEC materials distributed to states and treatment centres
- · Development of distribution plan and the prepositioning of Lassa Fever Commodities
- · Implementation of Nigeria Lassa fever epidemiological Study supported by CEPI
- Shared updates on the 'enable LF program-1.5' with funding from CEPI
- Shared report on Enable 1.5 Project Achievements
- Dissemination of media content including press releases, tweets, public advisories etc
- · Sensitization of healthcare workers and other community structures across hotspot LGAs
- · Collaborated with BA-N to review and validate the Lassa Fever advocacy toolkit
- Conducted a community survey in 3 States- Bauchi, Ebonyi, and Edo
- Developed a targeted communication strategy based on the data from the community survey conducted in 3 states
- Update of VHF Case Investigation Form (CIF) database
- Enhanced surveillance (contact tracing and active case finding) in affected states.

#### Lassa Fever Situation Report

- Monitoring of outbreak emergency composite indicators to guide action
- Conducted the LF webinar series focused on Surveillance
- Intensive response activities through a one-health approach in affected LGAs
- Activation of state burial team in Ogun State
- Developed and disseminated SMS on LF with the support of Breakthrough Action Nigeria (BA-N) in Benue State

## Challenges

- · Late presentation of cases leading to an increase in CFR
- Poor health-seeking behaviour due to the high cost of treatment and clinical management of Lassa fever
- · Poor environmental sanitation conditions observed in high-burden communities
- · Poor awareness observed in high-burden communities

## Notes on this report

#### Data Source

Information for this disease was case-based data retrieved from the National Lassa Fever Technical Working Group.

#### Case definitions

- **Suspected case**: any individual presenting with one or more of the following: malaise, fever, headache, sore throat, cough, nausea, vomiting, diarrhoea, myalgia, chest pain, hearing loss and either a. History of contact with excreta or urine of rodents b. History of contact with a probable or confirmed Lassa fever case within a period of 21 days of onset of symptoms OR Any person with inexplicable bleeding/haemorrhage.
- **Confirmed case**: any suspected case with laboratory confirmation (positive IgM antibody, PCR or virus isolation)
- **Probable case**: any suspected case (see definition above) who died or absconded without collection of specimen for laboratory testing
- **Contact:** Anyone who has been exposed to an infected person, or to an infected person's secretions, excretions, or tissues within three weeks of last contact with a confirmed or probable case of Lassa fever

#### Calculations

• Case Fatality Rate (CFR) for this disease is reported for confirmed cases only.

#### VIRAL HAEMORRHAGIC FEVER QUICK REFERENCE GUIDE

For social mobilization <u>https://ncdc.gov.ng/themes/common/docs/vhfs/83\_1517222929.pdf</u> For LGA Rapid Response Team <u>https://ncdc.gov.ng/themes/common/docs/vhfs/82\_1517222811.pdf</u> Healthcare worker laboratory <u>https://ncdc.gov.ng/themes/common/docs/vhfs/81\_1517222763.pdf</u> For healthcare workers <u>https://ncdc.gov.ng/themes/common/docs/vhfs/80\_1517222586.pdf</u> For community informants <u>https://ncdc.gov.ng/themes/common/docs/vhfs/79\_1517222512.pdf</u>

#### NATIONAL GUIDELINES FOR LASSA FEVER CASE MANAGEMENT

https://ncdc.gov.ng/themes/common/docs/protocols/92\_1547068532.pdf

VIRAL HAEMORRHAGIC FEVER AND RESPONSE PLAN

https://ncdc.gov.ng/themes/common/docs/protocols/24 1502192155.pdf NATIONAL GUIDELINE FOR INFECTION, PREVENTION AND CONTROL FOR VIRAL HAEMORRHAGIC FEVER INFORMATION RESOURCE https://ncdc.gov.ng/themes/common/docs/protocols/341\_1707300274.pdf

Nigeria Centre for Disease Control and Prevention: www.ncdc.gov.ng

<u>Disclaimer</u> – The information contained in this document is confidential, privileged and only for the intended recipient and may not be used, published, or redistributed to the public. A redacted version is available at <u>http://ncdc.gov.ng/diseases/sitreps</u>

