

## **Nigeria Centre for Disease Control and Prevention**

Protecting the health of Nigerians

Epi Week: 4 2024

www.ncdc.gov.ng

PLOT 801 EBITU UKIWE STREET, JABI ABUJA, NIGERIA. **TOLL-FREE CALL**: 6232. **Email**: info@ncdc.gov.ng

@NCDCgov

# **Lassa Fever Situation Report**

Epi Week 4: 22<sup>nd</sup> - 28<sup>th</sup> January 2024

# **Key Points**

Table 1: Summary of the current week (4), cumulative Epi week 4, 2024 and comparison with the previous year (2023)

Reporting Period	Suspected cases	Confirmed cases	Probable cases	Deaths (Confirmed cases)	Case Fatality Ratio (CFR)	States and LGAs affected (Confirmed cases)
Current week (week 4)	347	47	3	5	10.6%	State(s):9 LGA(s): 22
2024 Cumulative (week 4)	1239	258	3	48	18.6%	State(s):18 LGA(s): 60
2023 Cumulative (week 4)	607	308	0	55	17.9%	State(s):18 LGA(s): 67

# **Highlights**

- In week 4, the number of new confirmed cases decreased from 77 in epi week 3, 2024 to 47 in epi week 4, 2024. These were reported in Bauchi, Edo, Ondo, Benue, Taraba, Ebonyi, Adamawa, Plateau and Kogi States (Table 3)
- Cumulatively from week 4, 2024, 48 deaths have been reported with a case fatality rate (CFR) of 18.6 % which is higher than the CFR for the same period in 2023 (17.9%)
- In total for 2024, 18 States have recorded at least one confirmed case across 60 Local Government Areas (Figures 2 and 3)
- Seventy-two (72%) of all confirmed Lassa fever cases were reported from these three states (Ondo, Edo, and Bauchi) while 28% were reported from 15 states with confirmed Lassa fever cases. Of the 72% confirmed cases, Ondo reported 25%, Edo 24%, and Bauchi 24%
- The predominant age group affected is 21-30 years (Range: 1 to 98 years, Median Age: 31.5 years). The male-to-female ratio for confirmed cases is 1:1 (Figure 4)
- The number of suspected cases increased compared to that reported for the same period in 2023.
- One new Healthcare worker was affected in the reporting week 4.
- National Lassa fever multi-partner, multi-sectoral Emergency Operations Centre (EOC) activated to coordinate the response activities at all levels.

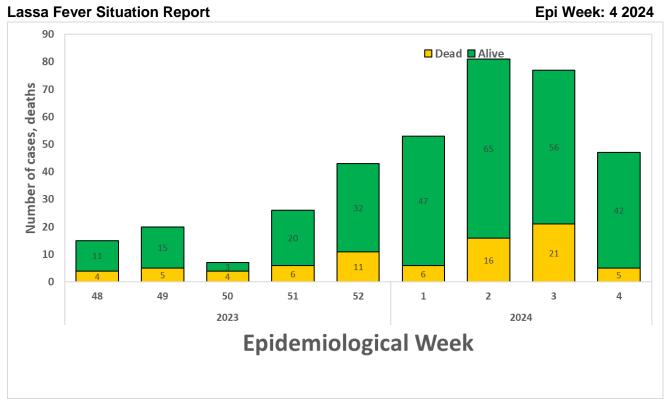


Figure 1. Confirmed Lassa fever cases in Nigeria epidemiological week 48, 2023 to week 4, 2024

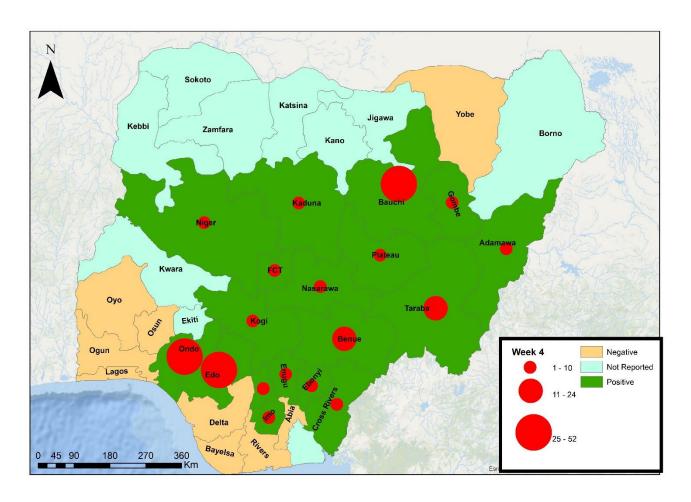


Figure 2. Confirmed Lassa fever cases by States in Nigeria, week 4, 2024

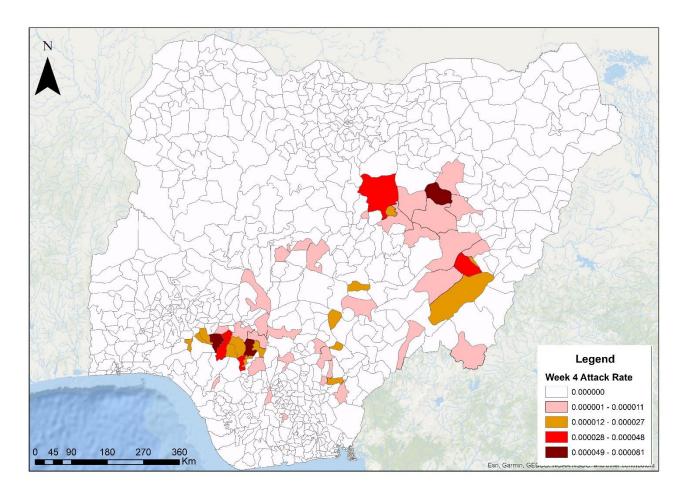


Figure 3. Confirmed Lassa fever rate per 100,000 population for LGAs in Nigeria, week 4, 2024

Table 2: Key indicators for current week 2023 and trend compared to the previous week, Nigeria

Symptomatic contacts	Number for current week	Trend from previous week	Cumulative number for 2024	
Probable cases	0	<b>\</b>	0	
Health Care Worker affected	1	<b>↑</b>	5	
Cases managed at the treatment centres	42	<b>\</b>	210	
Contact tracing	•			
Cumulative contact listed	135	<b>\</b>	902	
Contacts under follow up	536	<b>↑</b>	536	
Contacts completed follow up	87	<b>↑</b>	361	
Symptomatic contacts	2	<b>↑</b>	11	
Positive contacts	2	1	4	
Contacts lost to follow up	0	←→	0	



### **Lassa Fever Situation Report**

Table 3. Weekly and Cumulative number of suspected and confirmed cases for 2024

Epi Week: 4 2024

		Current week: (Week 4)						Cumulative (Week 1 - 4)				
	States	Cases			Deaths	Cases				Deaths		
	States	Suspected	Confirmed	Trend	Probable	HCW*	(Confirmed Cases)	Suspected	Confirmed	Probable	HCW*	(Confirmed Cases)
1	Bauchi	69	15	▼			1	213	63		2	16
2	Ondo	54	8	•				276	61			5
3	Edo	84	8	▼			1	359	60			9
4	Taraba	10	7	•			2	43	30			6
5	Benue	68	1	•				212	18	2		3
6	Ebonyi	15	3	<b>A</b>		1	1	36	7		1	3
7	Kogi	6	3	<b>A</b>				10	5	1		1
8	Plateau	8	1	<b>A</b>				12	2			
9	Gombe	3		▼				6	2			1
10	Fct	2		•				9	2			
11	Niger			▼				1	1			
12	Cross River	1		•				2	1			1
13	Kaduna							1	1			1
14	Anambra	2						6	1		1	1
15	Adamawa	1	1	<b>A</b>				2	1			
16	Nasarawa	2		•				5	1			
17	Imo	2						10	1		1	1
18	Enugu							3	1			
19	Borno	1						1				
20	Oyo	6						6				
21	Lagos	1						1				
22	Ogun	6						6				
23	Osun	1						1				
24	Abia							1				
25	Bayelsa							1				
26	Rivers							1				
27	Delta	3						12				
28	Yobe	2						3				
	Total	347	47	$\blacksquare$	0	1	5	1239	258	3	5	48

	Key
<b>V</b>	Decrease
	Increase



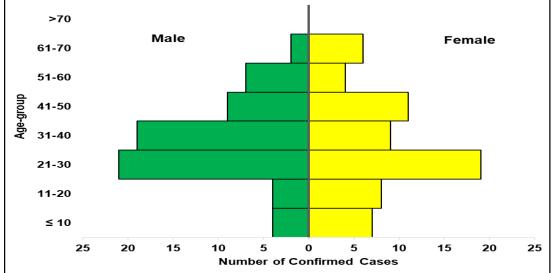


Figure 4. Age and sex pyramid showing the number of confirmed Lassa fever cases for 2024

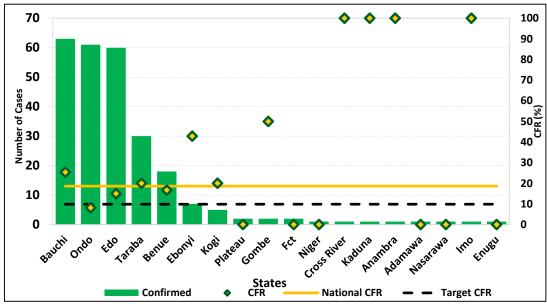


Figure 5: Number of confirmed cases with case fatality rate (CFR) by state week 4, 2024

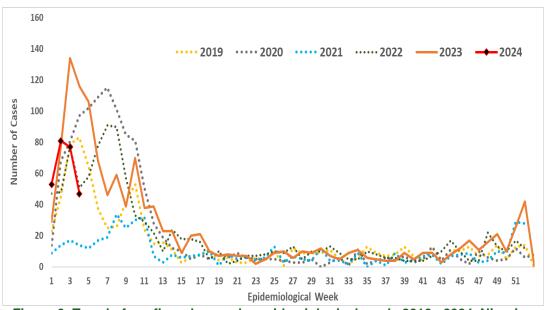


Figure 6: Trend of confirmed cases by epidemiological week, 2019–2024, Nigeria

#### **Lassa Fever Situation Report**

### Response activities

- Harmonisation of recommendations and challenges from State reports for action
- Participated in the activation of the IMS of the LF PHEOC for FCT
- Concluded the Lassa fever readiness webinar series
- Provided support to all States sending daily and weekly situation reports
- Press briefing on "Preventing Lassa fever together"
- Off-site support to states including medical countermeasures
- Confirmed cases are treated at identified treatment centres across the states
- Dissemination of reviewed case management and safe burial practices guidelines
- Diagnosis of all samples in Lassa fever testing laboratories across the country
- Reports on the preparedness survey in the 36 States and FCT to assess preparedness, readiness, and response to Lassa fever disseminated

Epi Week: 4 2024

- Dissemination of media content including press releases, tweets, public advisories, etc.
- Held the 1st Lassa Fever webinar for 2024 focused on "Empowering Communities to Combat Lassa Fever"
- Held a meeting with CEPI to strengthen the implementation of research activities both during the outbreak and at peace time.
- Off-site support on IPC and safe burial to affected states
- Monitoring of outbreak emergency composite indicators to guide action
- Activation of multi-sectoral incident management system for Lassa fever coordinated from the Public Health Emergency Operation Centres (PHEOC) at the National and some affected States

## **Challenges**

- Late presentation of cases leading to an increase in CFR
- Poor health-seeking behaviour due to the high cost of treatment and clinical management of Lassa fever
- · Poor environmental sanitation conditions observed in high-burden communities
- · Poor awareness observed in high-burden communities

# Notes on this report

Data Source

Information for this disease was case-based data retrieved from the National Lassa fever Emergency Operations Centre.

#### Case definitions

- Suspected case: any individual presenting with one or more of the following: malaise, fever, headache, sore throat, cough, nausea, vomiting, diarrhoea, myalgia, chest pain, hearing loss and either a. History of contact with excreta or urine of rodents b. History of contact with a probable or confirmed Lassa fever case within a period of 21 days of onset of symptoms OR Any person with inexplicable bleeding/haemorrhage.
- **Confirmed case**: any suspected case with laboratory confirmation (positive IgM antibody, PCR or virus isolation)
- **Probable case**: any suspected case (see definition above) who died or absconded without collection of specimen for laboratory testing
- Contact: Anyone who has been exposed to an infected person, or to an infected person's secretions, excretions, or tissues within three weeks of last contact with a confirmed or probable case of Lassa fever

#### **Lassa Fever Situation Report**

#### Calculations

• Case Fatality Rate (CFR) for this disease is reported for confirmed cases only.

#### VIRAL HAEMORRAGHIC FEVER QUICK REFERENCE GUIDE

For social mobilisation <a href="https://ncdc.gov.ng/themes/common/docs/vhfs/83\_1517222929.pdf">https://ncdc.gov.ng/themes/common/docs/vhfs/83\_1517222929.pdf</a>
For LGA Rapid Response Team <a href="https://ncdc.gov.ng/themes/common/docs/vhfs/82\_1517222811.pdf">https://ncdc.gov.ng/themes/common/docs/vhfs/82\_1517222811.pdf</a>
Healthcare worker laboratory <a href="https://ncdc.gov.ng/themes/common/docs/vhfs/81\_1517222763.pdf">https://ncdc.gov.ng/themes/common/docs/vhfs/81\_1517222763.pdf</a>
For community informant <a href="https://ncdc.gov.ng/themes/common/docs/vhfs/80\_1517222586.pdf">https://ncdc.gov.ng/themes/common/docs/vhfs/80\_1517222586.pdf</a>
For community informant <a href="https://ncdc.gov.ng/themes/common/docs/vhfs/79\_1517222512.pdf">https://ncdc.gov.ng/themes/common/docs/vhfs/80\_1517222586.pdf</a>

Epi Week: 4 2024

#### NATIONAL GUIDELINES FOR LASSA FEVER CASE MANAGEMENT

https://ncdc.gov.ng/themes/common/docs/protocols/92 1547068532.pdf

#### VIRAL HAEMORRHAGIC FEVER AND RESPONSE PLAN

https://ncdc.gov.ng/themes/common/docs/protocols/24\_1502192155.pdf

# NATIONAL GUIDELINE FOR INFECTION, PREVENTION AND CONTROL FOR VIRAL HAEMORRAGHIC FEVER

https://ncdc.gov.ng/themes/common/docs/protocols/24 1502192155.pdf

#### **INFORMATION RESOURCE**

Nigeria Centre for Disease Control and Prevention: www.ncdc.gov.ng