



SIIUAIION KEPOKI

Nigeria Centre For Disease Control (NCDC)

www.ncdc.gov.ng

PLOT 800 EBITU UKIWE STREET, JABI ABUJA, NIGERIA. TOLL FREE CALL: 0800-970000-10. E: info@ncdc.gov.ng



TITLE:	YELLOW FEVER OUTBREAK IN NIGERIA
SERIAL NUMBER:	042
EPI-WEEK:	50
DATE:	10 th – 16 th December, 2018

Highlights

- In the reporting week 50 (10th-16th December 2018), 13 new positive cases from Edo (9) FCT (3) and Ekiti (1) States were confirmed at WHO regional reference laboratory, Institut Pasteur, Dakar (IP Dakar)
- From the onset of the outbreak in September 2017 to date, 3,902 suspected cases have been reported from all 36 States and the FCT in Nigeria
- Of the 3295 samples that were collected and tested, 185 were presumptive positive in-country and were sent for confirmation to IP Dakar
- So far, 78 positive cases from 14 states (Kwara, Kogi, Kano, Zamfara, Kebbi, Nasarawa, Niger, Katsina, Edo, Ekiti, Rivers, Anambra, FCT, and Benue States) have been confirmed at IP Dakar
- Since the onset of the outbreak, 13 deaths in IP Dakar confirmed cases and 27 deaths in presumptive positive cases have been recorded. Case Fatality Rate among presumptive positive and IP Dakar confirmed cases is 14.6% and 16.7% respectively
- Yellow fever preventive mass vaccination campaigns have been conducted in 6 States (Borno, Kebbi, Niger, Plateau, Sokoto and the FCT) between 22nd November 2018 and 2nd December 2018, bringing the total states covered by preventive mass vaccination campaign to 12
- A multi-agency national Emergency Operations Centre (EOC) at NCDC is coordinating the national response.

Key Indicators	Number
Total Suspected cases reported	3902
Total samples tested	3295
Number of presumptive positive cases	185
Number of confirmed Yellow Fever cases (Dakar)	78
Total deaths from suspected cases	33
Total deaths from presumptive positive cases	27
Total deaths from confirmed cases	13
LGAs that have reported at least one suspected case	580
Number of states with confirmed cases from IP Dakar	14



















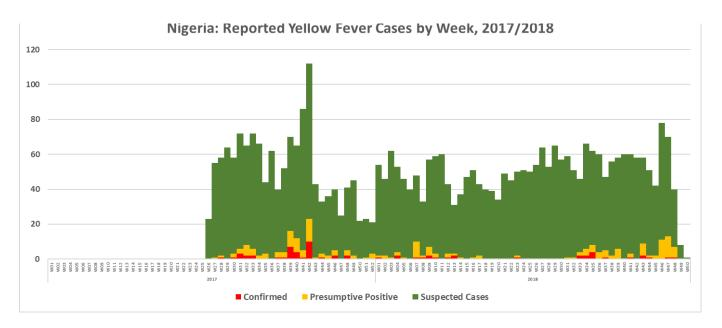


Fig 1. 2017/2018 Weekly Epidemiological curve of yellow fever cases in Nigeria

Nigeria: Map of Reported Yellow Fever Cases, 2017/2018

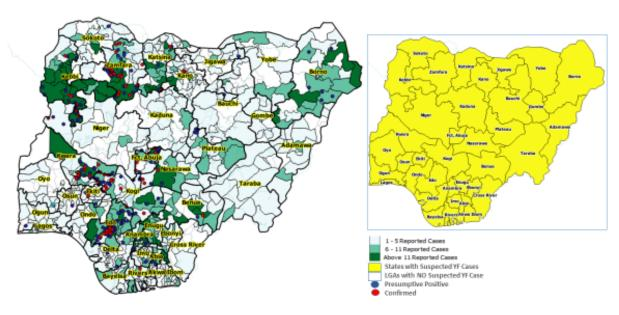
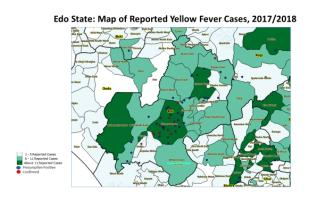


Fig 2. Map of Nigeria showing affected LGAs



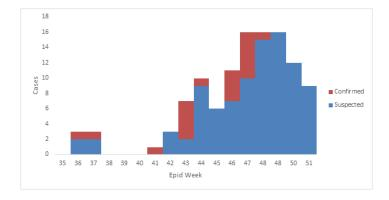


Fig 3:Yellow Fever Cases in Edo State as at 15/12/18

Fig 4: Epicurve of Suspected and Presumptive Yellow fever cases in Edo