Nigeria Centre for Disease Control

Protecting the health of Nigerians

www.ncdc.gov.ng PLOT 801 EBITU UKIWE STREET, JABI ABUJA, NIGERIA. TOLL FREE CALL: 0800-970000-10. Email: info@ncdc.gov.ng @NCDCgov

Lassa fever Situation Report

Epi Week 15: 6 - 12 April 2020

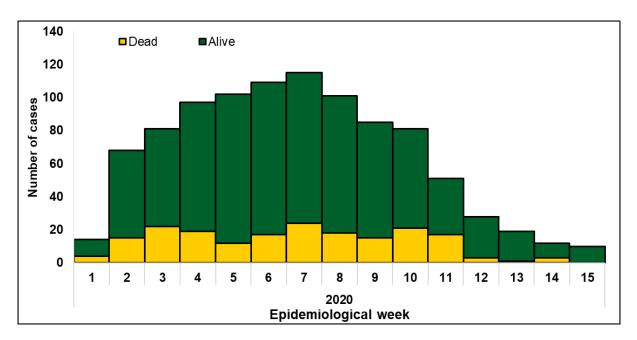
Key Points

Table 1: Summary of current week (15), cumulative from Epi week 01–15, 2020 and comparison with previous year (2019)

Reporting Period	Suspected cases	ed Confirmed Probable cases cases		Deaths (Confirmed cases)	Case Fatality Ratio (CFR)	States and LGAs affected (Confirmed cases)	
Current week (week 15)	99	10	0	0	0.0%	State(s): 5 LGA(s): 6	
2020 Cumulative (week 1-15)	4386	973	14	188	19.3%	State(s): 27 LGA(s): 127	
2019 Cumulative (week 1-15)	2217	540	15	122	22.6%	State(s): 21 LGA(s): 81	

Highlights

- In week 15, the number of new confirmed cases decreased from 12 cases in week 14, 2020 to 10 cases. These were reported from 5 States (Edo, Ondo, Kogi, Nasarawa and Plateau) (Table 3).
- Cumulatively from week 1 to week 15, 2020, 188 deaths have been reported with a case fatality rate (CFR) of 19.3% which is lower than the CFR for the same period in 2019 (22.6%).
- In total for 2020, 27 States have recorded at least one confirmed case across 127 Local Government Areas (Figure 2 and 3).
- Of all confirmed cases, 73% are from Edo (33%), Ondo (32%) and Ebonyi (8%) States.
- The predominant age-group affected is 21-30 years (Range: <1 to 78 years, Median Age: 33 years). The male to female ratio for confirmed cases is 1:1.2 (Figure 4).
- The number of suspected cases has significantly increased compared to that reported for the same period in 2019.
- No new Healthcare worker was affected in the reporting week 15.





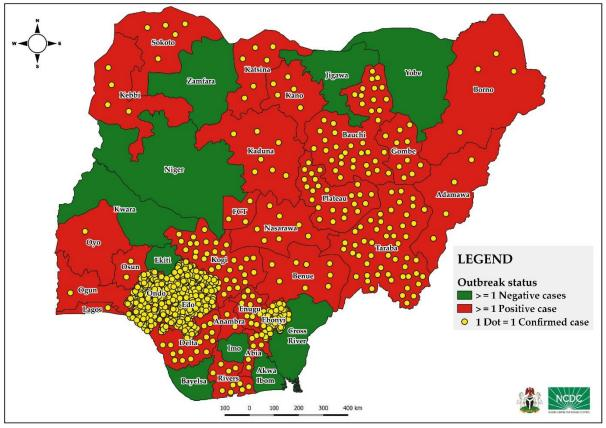


Figure 2. Confirmed Lassa fever cases by States in Nigeria, week 01-15, 2020

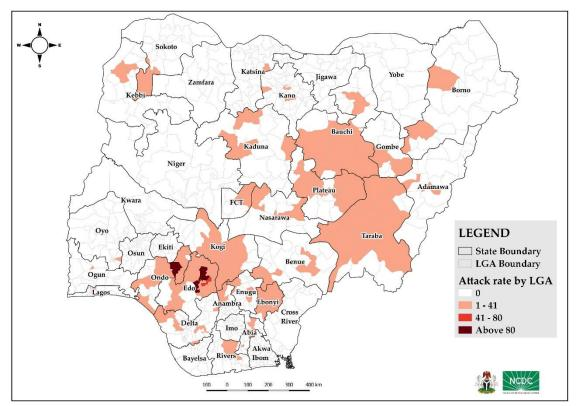


Figure 3. Confirmed Lassa fever rate per 100,000 population for LGAs in Nigeria, week 01-15, 2020

Table 2: Key indicators for current week 2020 and trend com	npared to previous week, Nigeria
---	----------------------------------

Indicator	Number for current week	Trend from previous week	Cumulative number for 2020
Probable cases	0	$\leftarrow \rightarrow$	14
Health Care Worker affected	0	$\leftarrow \rightarrow$	37
Cases undergoing treatment in Treatment centres	15	Ļ	998
Contact tracing	•		
Cumulative contact listed	62	↓	9625
Contacts under follow up	598	Ļ	598
Contacts completed follow up	421	Ŷ	8967
Symptomatic contacts	0	$\leftrightarrow \rightarrow$	168
Positive contacts	0	$\leftrightarrow \rightarrow$	53
Contacts lost to follow up	1	↑	7

Key **1**

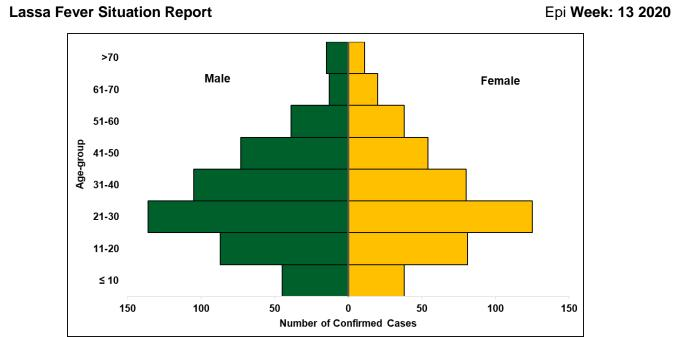
Increase Decrease

→ No difference

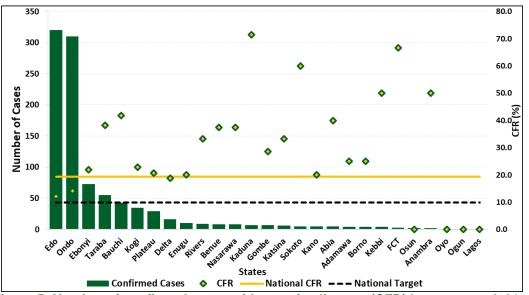
		Current week: (Week 15)						Cumulative (Week 1 - 15)					
	C+++++	Cases				Deaths		Cases			Deaths		
	States	Suspected	Confirmed	Trend	Probable	HCW*	(Confirmed Cases)	Suspected	Confirmed	Probable	HCW	(Confirmed Cases)	
1	Abia							50	5			2	
2	Adamawa							17	4			1	
3	Akwa Ibom							11					
4	Anambra							26	2			1	
5	Bauchi	3		V				303	43	3	7	18	
6	Bayelsa							5					
7	Benue							32	8		1	3	
8	Borno	1						30	4		1	1	
9	Cross River	1						12					
10	Delta	4						102	16		3	3	
11	Ebonyi	5		V				252	73		1	16	
12	Edo	32	6					1690	320	1	10	39	
13	Ekiti	1						14					
14	Enugu	2						52	10			2	
15	FCT							66	3			2	
16	Gombe	1						41	7	1	1	2	
17	Imo							18					
18	Jigawa	1						26			1		
19	Kaduna							121	7	2	1	5	
20	Kano	1						13	5	2	3	1	
21	Katsina	1						45	6	1	1	2	
22	Kebbi	2						29	4			2	
23	Kogi	5	1					102	35	1		8	
24	Kwara	1						13					
25	Lagos							29	1				
26	Nasarawa	2	1					43	8			3	
27	Niger							9					
28	Ogun							34	1				
29	Ondo	23	1	▼				845	310	1	6	44	
30	Osun							30	2				
31	Оуо							12	1				
32	Plateau	8	1					119	29			6	
33	Rivers							20	9			3	
34	Sokoto			▼				23	5			3	
35	Taraba	4						129	55	2	1	21	
36	Yobe							5					
37	Zamfara	1						18					
	Total	99	10	V	0	0	0	4386	973	14	37	188	

Table 3. Weekly and Cumulative number of suspected and confirmed cases for 2020











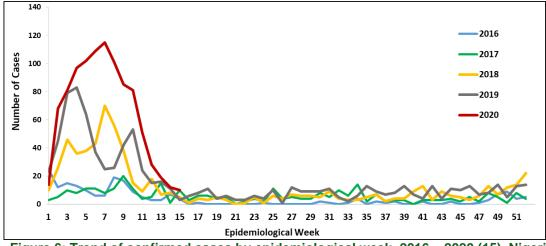


Figure 6: Trend of confirmed cases by epidemiological week, 2016 – 2020 (15), Nigeria

Lassa Fever Situation Report

Response activities

- The National Emergency Operations Centre (EOC) has been activated to coordinate response activities across states. States with confirmed cases have activated state-level EOCs.
- National Rapid Response Teams have been deployed from NCDC to support response activities in ten States
- Surge staff (Doctors, Nurses, Laboratorians and Hygienist) deployed to ISTH and FMC Owo
- State Public Health Emergency Operations Centre activated in affected States
- The five molecular laboratories for Lassa fever testing in the NCDC network are working full capacity to ensure that all samples are tested and results provided within the shortest turnaround time
- NCDC is working to support every state in Nigeria to identify one treatment centre, while supporting existing ones with care, treatment and IPC commodities
- Risk communications and community engagement activities have been scaled up across states using television, radio, print, social media and other strategies
- Implementation of Lassa fever Environmental response campaign in high burden states by Federal Ministry of Environment

Notes on this report

Data Source

Information for this disease was case based data retrieved from the National Lassa fever Emergency Operations Centre.

Case definitions

- **Suspected case**: any individual presenting with one or more of the following: malaise, fever, headache, sore throat, cough, nausea, vomiting, diarrhoea, myalgia, chest pain, hearing loss and either a. History of contact with excreta or urine of rodents b. History of contact with a probable or confirmed Lassa fever case within a period of 21 days of onset of symptoms OR Any person with inexplicable bleeding/hemorrhagia.
- **Confirmed case**: any suspected case with laboratory confirmation (positive IgM antibody, PCR or virus isolation)
- Probable case: any suspected case (see definition above) who died or absconded without collection of specimen for laboratory testing
- **Contact:** Anyone who has been exposed to an infected person, or to an infected person's secretions, excretions, or tissues within three weeks of last contact with a confirmed or probable case of Lassa fever
- *Healthcare workers(HCW) infections may not necessarily be of nosocomial origin, proposed study to differentiate nosocomial healthcare worker infection from community infection

😿 UK-PHRST <u>ahrica.cp.</u> 🛄 🌐

Calculations

• Case Fatality Rate (CFR) for this disease is reported for confirmed cases only

🕂 gíz 🕬 BNITM

Mana & Constant Const