



SITUATION REPORT

Nigeria Centre For Disease Control (NCDC)

www.ncdc.gov.ng

PLOT 800 EBITU UKIWE STREET, JABI ABUJA, NIGERIA. TOLL FREE CALL: 0800-970000-10. E: info@ncdc.gov.ng



TITLE:	YELLOW FEVER OUTBREAK IN NIGERIA
SERIAL	018
NUMBER:	
EPI-WEEK:	17
DATE:	23 th – 29 th April, 2018

HIGHLIGHTS

- In this reporting week 23th 29th April, 2018
 - Three new samples were re-confirmed by Institut Pasteur (IP) Dakar in the reporting week: [(2 in Kebbi in two LGAs-Ngaski 1, Yuari 1) and (1 in Katsina in Danje LGA)]
 - Katsina State has been included among the states in Nigeria that have reported confirmed cases of yellow fever
 - o **Eight States** in Nigeria have cases re-confirmed by IP Dakar for yellow fever
 - All the states in the country have reported at least one suspected case
 - o No presumptive positive cases from in-country labs in the reporting week
 - o Last presumptive positive case in the Nigerian lab was 17 April, 2018
 - o Last IP Dakar confirmed case from Nigeria was on 24th April, 2018
 - o No new IP Dakar confirmed case of yellow fever in the reporting week

SUMMARY OF OUTBREAK

- A yellow fever outbreak is currently active in Nigeria. Confirmed cases have been recorded in eight States (Kwara, Kogi, Kano, Zamfara, Kebbi, Nasarawa, Niger and Katsina): in 19 Local Government areas (LGAs)
- 121 samples (presumptive positive and inconclusive) in 57 LGAs sent to IP Dakar
- All Nigerian states have reported suspected cases in 400 LGAs
- From the onset of this outbreak on September 12, 2017, a total of 1,745 suspected yellow fever cases have been line-listed as at week 17 [23th 29th April, 2018 (Table 1)].
- Of the 1,745 suspected cases, 1,572 (90.1%), had blood samples collected and sent to the Nigeria laboratories for confirmation
- Of the 1,572 samples collected, **105** (6.7%) tested positive for yellow fever (presumptive positives) and **16** (1.01%) inconclusive results in six Nigerian laboratories.
- As at Epi week 17 (23th 29th April, 2018,) 44 (36.4%) samples out of the 121 (positive and inconclusive) samples in Nigeria have been confirmed positive by IP, Dakar. 71 samples were negative, 6 samples are awaiting results from IP Dakar [Table 1].
- Predominant age groups affected are 20 years and below accounting for 62.9% (See fig 3).
 - \circ Median age is 14 years (range 1 92 years)
 - o Male to female ratio is 1.4 to 1 (male 57.8%, female 42.2%):
 - o Among the confirmed, male to female ratio is 1.6:1 (male 61.4%, female 38.6%)
- Yellow fever vaccination campaigns have been successfully completed in six states
- o 2013 Preventive mass vaccination campaign (PMVC) 2013 in Nasarawa, Cross River Akwa Ibom;

- 2018 phase 1 PMVC in Kogi, Kwara and Zamfara and in fifty-eight political wards in 25 LGAs in Borno State
- Total number of deaths in all cases (suspected, probable and confirmed cases) is 47, while 10 deaths were recorded among confirmed cases only. Therefore, the case fatality ratio (CFR) for all cases (including suspected, probable and confirmed) is 2.7%, and 22.7% for confirmed cases.

EPI- SUMMARY

Table 1: Showing all affected states and cases with Yellow fever as at week 17 (23rd - 29th) April, 2018

Table 1: Snowing all	uj.	jec	ieu	Su	uie	5 0	un	u c	cus	es	W	uir	ı ı	lei	uo	W,	jе	ve	r	ıs	ш	W	eel	K]	L /	(2	J	_	4.	9) [1 <i>p</i>	ru	, 4	נטג	10		
State	Abia	Вогно	Kogi	Kwara	Plateau	Zanfara	Kebbi	Enugu	Oyo	Anambra	Edo	Lagos	Kano	Nasarawa	Katsina	Niger	Bayelsa	Cross River	Kaduna	Rivers	Sokoto	Imo	Delta	Jigawa	Akwa Ibom	Eb on yi	Ekiti	FCT	Ogun	Ondo	Osun	Benue	Adamawa	Bauchi	Gombe	Taraba	Yobe	Total
Total Number of cases in the linelist	84	217	74	116	12	136	253	74	15	91	80	38	76	56	64	23	7	11	9	20	33	38	36	6	24	24	13	15	13	20	17	36	4	3	3	2	2	1745
Number of LGAs with suspected cases	14	21	19	12	7	10	19	15	12	14	18	9	24	13	14	9	5	6	5	15	11	15	17	6	11	9	10	4	7	10	13	16	4	2	1	2	1	400
Number of LGAs with Presumptive																															П					П		
/inonclusive cases	1	3	6	2	1	4	6	2	1	2	4	2	1	1	2	1	0	0	0	3	0	3	4	1	1	1	2	1	0	2	0	0	0	0	0	0	0	57
Number of LGAs with confirmed	0	0	4	2	0	4	5	0	0	0	0	0	1	1	1	1	0	0	0	0	0	0	0	0	0	0	0	0	0	0	0	0	0	0	0	0	0	19
Number suspected cases with Blood sample																																				П		
collected in Nigeria	83	215	67	11	12	49	253	74	15	91	84	38	75	16	64	23	7	11	9	20	33	38	36	6	24	24	13	15	13	20	17	36	4	3	3	2	2	1572
Number of Presumptive Positives in Nigeria	1	5	18	12	5	24	17	1	1	2	3	1	1	1	3	2	0	0	0	2	0	1	1	1	0	0	2	1	0	0	0	0	0	0	0	0	0	105
Number with inconclusive results in Nigeria	0	1	(1	0	0	0	0	0	1	2	1	0	0	0	0	0	0	0	1	0	2	3	0	1	1	0	0	0	2	0	0	0	0	0	0	0	16
Total number of samples sent to Dakar	1	6	18	13	5	24	17	1	1	3	5	2	1	1	3	2	0	0	0	3	0	3	4	1	1	1	2	1	0	2	0	0	0	0	0	0	0	121
Number positive cases from IP Dakar	0	0	10	1	0	18	5	0	0	0	0	0	1	1	1	l	0	0	0	0	0	0	0	0	0	0	0	0	0	0	0	0	0	0	0	0	0	44
Total number negative in Dakar	1	6	7	6	5	6	12	1	1	3	4	2	0	0	2	1	0	0	0	2	0	2	4	1	1	1	0	1	0	2	0	0	0	0	0	0	0	71
Number awaiting result from Dakar	0	0	1	0	0	0	0	0	0	0	1	0	0	0	0	0	0	0	0	1	0	1	0	0	0	0	2	0	0	0	0	0	0	0	0	0	0	6
Number of deaths from all cases	0	1	4	16	0	26	0	0	0	0	0	0	0	0	0	0	0	0	0	0	0	0	0	0	0	0	0	0	0	0	0	0	0	0	0	0	0	47
Number of deaths among presumptive positives	0	0	4	1	0	9	0	0	0	0	0	0	0	0	0	0	0	0	0	0	0	0	0	0	0	0	0	0	0	0	0	0	0	0	0	0	0	14
Number of deaths from IP Dakar confirmed	0	0	3	0	0	7	0	0	0	0	0	0	0	0	0	0	0	0	0	0	0	0	0	0	0	0	0	0	0	0	0	0	0	0	0	0	0	10

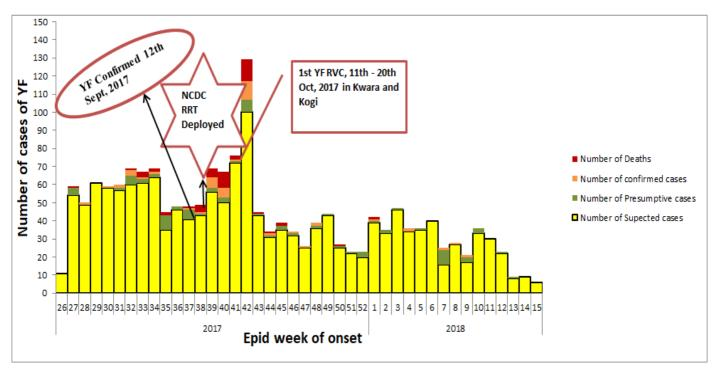


Figure 1: Epidemic curve of suspected / confirmed cases of yellow fever in Nigeria as at week 17 (23rd- 29th) April, 2018

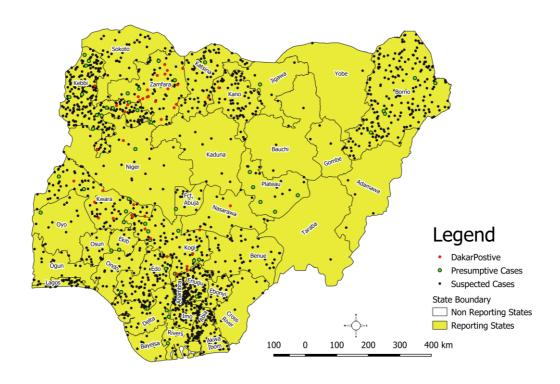


Figure 3: Map of Nigeria showing states with suspected/presumptive/confirmed as at week 17 (23rd - 29th) April, 2018

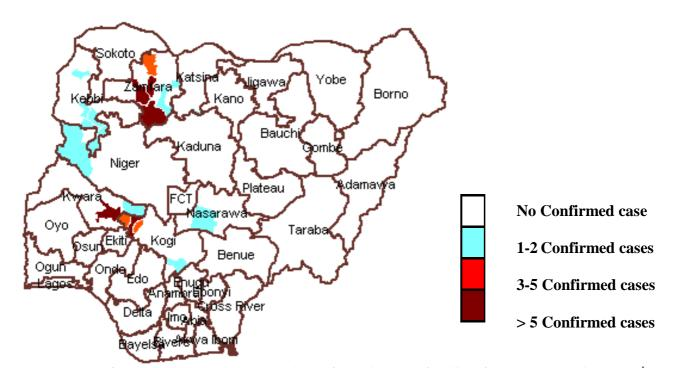


Figure 3: Map of Nigeria showing LGAs with confirmed cases of Yellow fever, as at week 17 (23rd - 29th) April, 2018

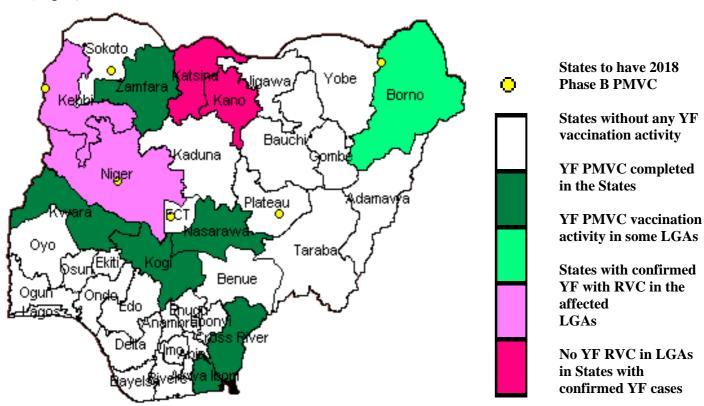


Figure 4: Map of Nigeria showing states that have received YF vaccination campaign as at week 17 $(23^{rd} - 29^{th})$ April, 2018