



# **Nigeria Centre for Disease Control**

Protecting the health of Nigerians

www.ncdc.gov.ng

PLOT 801 EBITU UKIWE STREET, JABI ABUJA, NIGERIA. **TOLL FREE CALL**: 6232. **Email**: info@ncdc.gov.ng

@NCDCgov

Epi Week: 34 2021

# **Cholera Situation Report**

# **WEEKLY EPIDEMIOLOGICAL REPORT 11**

Epi Week 34: 23 - 29 August 2021

# **Key Points**

Table 1: Summary of current week (Epi week 34,2021)

Suspected	Deaths	Case Fatality	States	LGAs
Cases	(Suspected)	Ratio (%)	Reporting Cases	Reporting cases
2,127	48	2.3%	17	83

#### Table 2: Cumulative summary from Epi week 1-33,2020

Suspected	Deaths	Case Fatality	States	LGAs
Cases	(Suspected)	Ratio (%)	Reporting Cases	Reporting cases
65,145	2,141	3.3%	24	

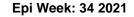
# **Highlights**

- Twenty-three states and FCT have reported suspected cholera cases in 2021. These are Benue, Delta, Zamfara, Gombe, Bayelsa, Kogi, Sokoto, Bauchi, Kano, Kaduna, Plateau, Kebbi, Cross River, Nasarawa, Niger, Jigawa, Yobe, Kwara, Adamawa, Enugu, Katsina, Borno, Taraba and FCT
- In the reporting week, 16 states plus FCT reported **2,127** suspected cases Bauchi (855), Katsina (396), Kano (306), Yobe (162), Zamfara (80), Niger (78), Borno (67), Sokoto (45), Kaduna (41), Gombe (21), FCT (18), Kebbi (17), Adamawa (15), Taraba (13), Nasarawa (10), Plateau (2) and Jigawa (1)
- Of the suspected cases, there were 32 RDT confirmed cases from Adamawa (11), Katsina (8), Kaduna (7), Borno (4), Taraba (1) and Yobe (1). There were 32 culture confirmed cases from Yobe (12), Adamawa (11), Katsina (8) and Borno (1)
- Of the cases reported, there were 48 deaths from Bauchi (10), Kano (7), Katsina (6), Taraba (5), Zamfara (4), Sokoto (4), Borno (4), Niger (3), Nasarawa (2), Kebbi (1), Yobe (1) and Kaduna (1) states with a case fatality ratio (CFR) of 2.3%
- No new state reported cases in epi week 34
- The national multi-sectoral EOC activated at level 02 continues to coordinate the national response

#### **Epi-Summary**

- As at 2<sup>nd</sup> September 2021, a total of 65,145 suspected cases including 2,141 deaths (CFR 3.3%) have been reported from 23 states and FCT in 2021
- There was a 62% decrease in the number of new suspected cases in week 33 (2,127) compared with week 32 (3,098)
- Bauchi (855), Katsina (396) and Kano (306) account for 73.2% of 2,127 suspected cases reported in week 34
- Of the suspected cases since the beginning of the year, age group 5 14 years is the most affected age group for both male and female
- Of all suspected cases, 51% are males and 49% are females
- 1 Page <u>Disclaimer The information contained in this document is confidential, privileged and only for the intended recipient and may not be used, published or redistributed to the public. A redacted version is available on <a href="http://ncdc.gov.ng/diseases/sitreps">http://ncdc.gov.ng/diseases/sitreps</a></u>

### **Cholera Situation Report**



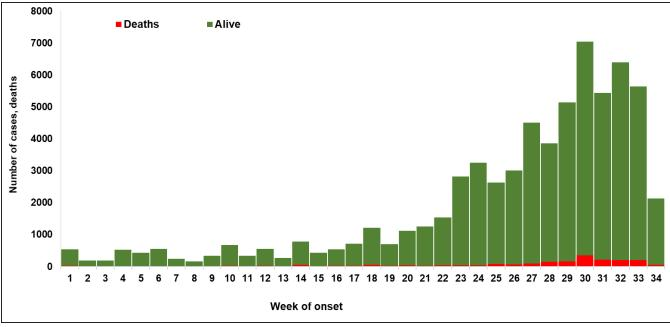
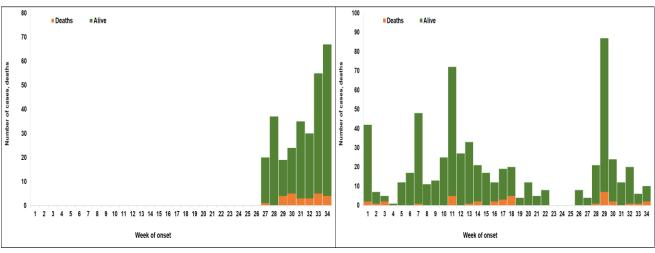
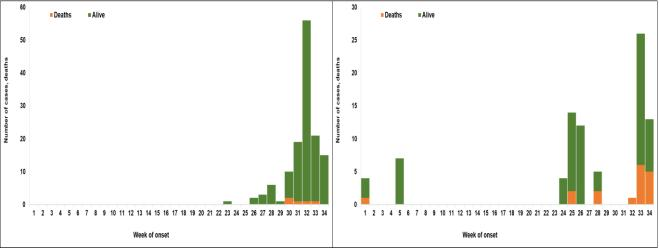


Figure 1. Epidemic curve of weekly reported Cholera cases, week 1 to week 34, 2021



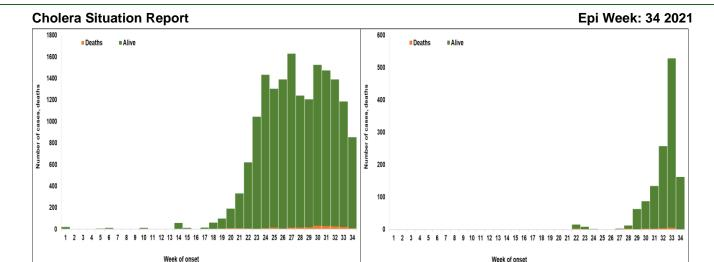
#### Borno state

#### Nasarawa state



Adamawa state

Taraba state



Bauchi state Yobe state

Figure 2. State epidemic curve of weekly reported cholera cases, week 1 to week 34, 2021

Table 3: Top 10 states in cumulative cases

			Percent of	Cumulative % of
No	State	Cases	cumulative cases	total cases
1	Bauchi	17,120	16%	26%
2	Kano	10,195	15%	31%
3	Jigawa	8,929	14%	45%
4	Sokoto	5,755	9%	54%
5	Katsina	4,816	7%	61%
6	Zamfara	4,518	7%	68%
7	Kebbi	2,576	4%	72%
8	Niger	2,056	3%	75%
9	Kaduna	1,895	3%	78%
10	Plateau	1,309	2%	80%
	Total	59,169	80%	

Table 4: Top 15 Local Government Areas (LGAs) in cumulative cases

				Percent of	Cumulative % of
No	LGA	State	Cases	cumulative cases	total cases
1	Bauchi	Bauchi	8692	13%	13%
2	Hadeija	Jigawa	2132	3%	16%
3	Dutse	Jigawa	2123	3%	19%
4	Gusau	Zamfara	2000	3%	22%
5	Sumaila	Kano	1502	2%	24%
6	Toro	Bauchi	1498	2%	26%
7	Ganjuwa	Bauchi	1245	2%	28%
8	Funtua	Katsina	1192	2%	30%
9	Zurmi	Zamfara	1079	2%	32%
10	Birnin Kudu	Jigawa	970	1%	33%
11	Tafawa Balewa	Bauchi	921	1%	34%
12	Bichi	Kano	822	1%	35%
13	Ningi	Bauchi	772	1%	36%
14	Gwadabawa	Sokoto	760	1%	37%
15	Illela	Sokoto	721	1%	38%
	Total		26,429	38%	

#### **Cholera Situation Report**



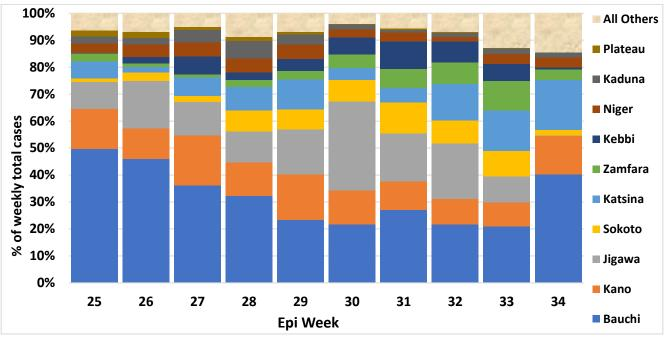


Figure 3. Percentage contribution of weekly cases by state in recent 10 weeks, week 24-34, 2021

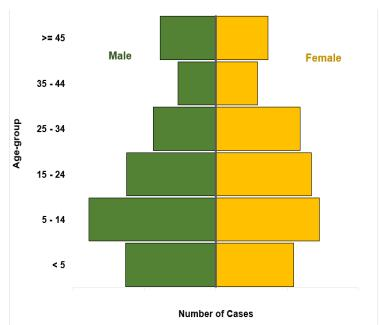


Figure 3. Age-Sex Pyramid for cumulative Cholera Cases, week 1-34, 2021: N=65,134

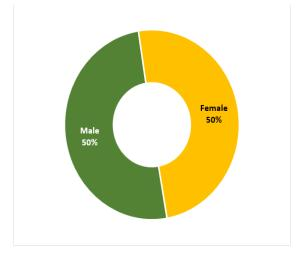


Figure 4. Sex disaggregation for cumulative Cholera cases, week 1-34, 2021: N=65,134

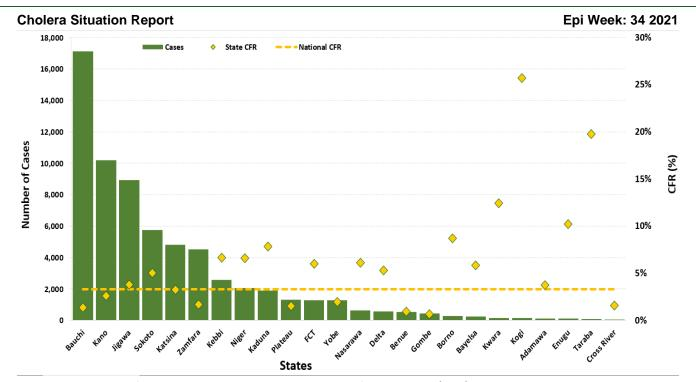


Figure 5: Number of cumulative cholera cases with case fatality ratio (CFR) by state, week 1-34, 2021

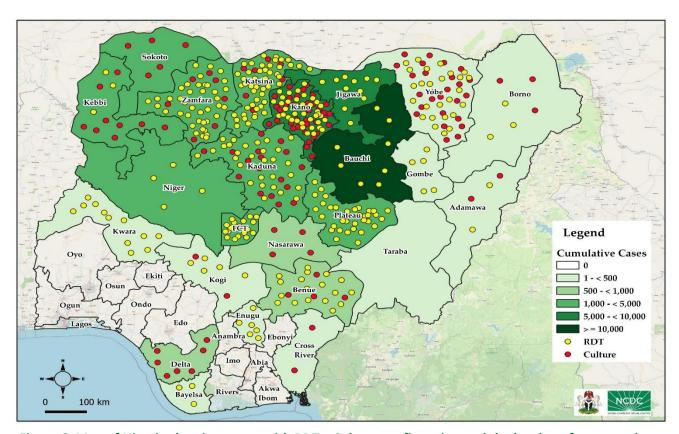


Figure 6. Map of Nigeria showing states with RDT + Culture confirmation and the burden of suspected cases, week 1-34, 2021

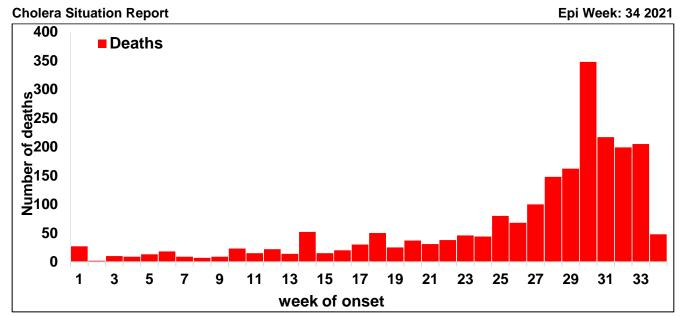


Figure 7: Trends in Deaths, week 1-34, 2021, Nigeria

Table 5. Summary table for Weekly & Cumulative number of Cholera Cases, for 2021

States		Current week: (Week 34 )							Cumulative (Week 1 - 34)					
Reporting cases in 2021	State	Cases		Deaths		Tests					Tests			
	outbreak status*	Cases	% ch	ange	Deaths	% ch	ange	RDT (%Pos)	Culture (%pos)	Cases	Deaths	CFR	RDT (%Pos)	Culture (%pos)
1 Bauchi	Active	855		28%	10	_	47%			17,120	230	1.3%	8 (100%)	
2 Kano	Active	306	▼	38%	7	▼	50%			10,195	265	2.6%	4 (100%)	4 (100%
3 <b>Jigawa</b>	Active	1	$\blacksquare$	100%		▼	100%			8,929	337	3.8%	37 (54%)	
4 Sokoto	Active	45	▼	91%	4	▼	83%			5,755	291	5.1%		5 (80%
5 Katsina	Active	396	▼	53%	6	▼	75%	8 (0%)	8 (0%)	4,816	157	3.3%	191 (26%)	111 (6%
6 Zamfara	Active	80	▼	87%	4	▼	69%			4,518	76	1.7%	83 (61%)	20 (35%
7 <b>Kebbi</b>	Active	17	▼	95%	1	▼	95%			2,576	172	6.7%	59 (73%)	11 (73%
8 Niger	Active	78	▼	61%	3	▼	83%			2,054	135	6.6%	56 (23%)	
9 <b>Kaduna</b>	Active	41	▼	67%	1	▼	95%	7 (43%)		1,895	149	7.9%	160 (58%)	15 (87%
10 Plateau	Active	2	▼	82%						1,309	20	1.5%	75 (44%)	6 (0%
11 FCT	Active	18	▼	22%		•	100%			1,286	77	6.0%	34 (62%)	1 (0%
12 Yobe	Active	162	▼	69%	1	▼	83%	1 (100%)	12 (100%)	1,273	25	2.0%	72 (85%)	87 (879
13 Nasarawa	Active	10	_	67%	2	<b>A</b>	100%			623	38	6.1%	16 (100%)	
14 Delta										567	30	5.3%		5 (40%
15 Benue										539	5	0.9%	17 (100%)	4 (100%
16 <b>Gombe</b>	Active	21	▼	59%						443	3	0.7%	8 (63%)	
17 Borno	Active	67	_	22%	4	▼	20%	4 (100%)	1 (0%)	287	25	8.7%	16 (88%)	10 (60%
18 Bayelsa										256	15	5.9%	4 (75%)	8 (09
19 Kwara	Active									153	19	12.4%	124 (10%)	
20 <b>Kogi</b>	Active		$\blacksquare$	100%		•	100%			140	36	25.7%	13 (54%)	8 (50%
21 Adamawa	Active	15	▼	29%		$\blacksquare$	100%	11 (91%)	11 (91%)	134	5	3.7%	52 (75%)	52 (739
22 Enugu										127	13	10.2%	7 (100%)	
23 <b>Taraba</b>	Active	13	▼	50%	5	•	17%	1 (100%)		86	17	19.8%	12 (67%)	
24 Cross River										64	1	1.6%		3 (67%
National	19	2,127	▼	62%	48	•	77%	32 (59%)	32 (69%)	65,145	2,141	3.3%	1048 (50%)	350 (509

<sup>\*</sup>State is considered active if it has reported cases in the last 3 weeks. Other states listed have reported cases during the year but not in the last 3 weeks

# **Table 6: Response activities**

Pillar	Activities to date	Next steps
Coordination	<ul> <li>Response is being coordinated by the national multi-sectoral EOC hosted at NCDC, in collaboration with Federal Ministry of Health (FMOH), Federal Ministry of Water Resources (FMWR), Federal Ministry of Environment (FMEnvrt), and partners</li> <li>National Rapid Response Teams (RRTs) with response commodities deployed by NCDC to support the response in ten states - Benue, Kano, Kaduna, Zamfara, Bauchi, Plateau, Jigawa, Katsina, Niger and the FCT</li> </ul>	<ul> <li>The national multi-sectoral EOC activated at level 02 continues to coordinate the national response</li> <li>Planned zonal level training on cholera surveillance, case management and work-plan development</li> </ul>
Surveillance	<ul> <li>Ongoing surveillance in all states through the routine Integrated Disease Surveillance and Response (IDSR) and Event Based Surveillance (EBS)</li> <li>Provide offsite/onsite support to states and follow up for daily reporting and progress with response activities</li> </ul>	<ul> <li>Data collation and harmonisation</li> <li>Evaluation of cholera data collated from the recently concluded Integrated Supportive Supervision (ISS) in the 18 Northern States</li> </ul>
Case Management & IPC	Provided technical support and response commodities to affected states	<ul> <li>Continue providing technical support on case management and IPC to states</li> <li>Planned training of Health Care Workers (HCW) on management of cholera</li> <li>Continuous follow up with the states for updates</li> </ul>
Laboratory	<ul> <li>Supported testing of samples received from Benue, Niger, Plateau, Bauchi, Jigawa, Kaduna, Kano, Kwara, Katsina, Enugu, Bayelsa, Adamawa, Nasarawa, Gombe, Yobe, Borno and FCT at NCDC National Reference Laboratory (NRL), Abuja</li> <li>Ongoing testing across state-level laboratories</li> </ul>	Planned training of State Laboratory Scientists on sample collection and analysis
WASH	<ul> <li>Hygiene promotion, provision of safe water, water chlorination, household disinfection and sensitisation on dangers of open defecation ongoing in high-risk communities by WASH sector partners and Community Health Volunteers in the affected states</li> <li>National Youth Volunteer Programme on Clean Nigeria Campaign launched by the</li> </ul>	Planned distribution of additional 100 hygiene kits to affected states

Cholera Situation Rep	Cholera Situation Report Epi Week: 34 2021							
	Federal Ministry of Water Resources (FMWR)  • Continuous construction of sanitation and hygiene facilities with boreholes in cholera hotspots							
Logistics	Essential response commodities are being distributed to all cholera affected states	<ul> <li>Continue supporting affected states with essential response commodities</li> </ul>						
Vaccination	<ul> <li>Epidemiological trend is being monitored to guide ICG request for planned vaccination campaigns</li> <li>Reactive OCV campaigns were conducted in Agatu LGA, Benue State and Bauchi LGA, Bauchi State</li> </ul>	Continue monitoring epidemiological trend to guide ICG request for planned vaccination campaigns						
Risk communication	<ul> <li>Cholera jingles are being aired in English and local languages</li> <li>Community social mobilisation, media interviews, distribution of Information, Education and Communication (IEC) materials and awareness campaigns ongoing in affected communities</li> <li>Conducted Ministerial press briefings</li> </ul>	<ul> <li>Continue airing of cholera jingles and distribution of IEC materials</li> <li>Continue media engagement meetings and training of journalist, other media professionals</li> <li>Continued follow-up with states for update on risk communication</li> </ul>						
State Response	Multi-sectoral State-level EOCs currently activated in Zamfara, Kaduna, Bauchi, Plateau, Kano, Enugu, Jigawa, Niger, Gombe, Sokoto, Katsina and the FCT	Continue supporting state response activities						

#### **Cholera Situation Report**

#### Challenges

- Difficulty in accessing some communities due to security concerns
- Open defecation in affected communities
- Lack of potable drinking water in some rural areas and urban slums
- Inadequate vaccines to cover all LGAs, wards and settlements with cholera outbreaks
- Inadequate health facility infrastructure and cholera commodities for management of patients (Ringer's lactate and ORS)

Epi Week: 34 2021

- Inadequate trained manpower for Cholera outbreak, detection, investigation and management
- · Poor and inconsistent reporting from states

#### **Next Steps**

- Conduct training on cholera surveillance, hotspot mapping and develop state level preparedness and response plans
- Maintain communication with states for data reporting and response support
- Develop and submit cholera vaccination request to International Coordinating Group (ICG) and the Global Task Force for Cholera Control (GTFCC) for reactive and preventive cholera campaign with NPHCDA
- Continue advocacy to State Governments to increase funding in WASH infrastructure
- Pre-position response commodities across states
- Build capacity for sample collection, transportation and laboratory diagnosis
- Planned deployment of RRTs to more affected states
- · Scale up risk communications

#### Notes on this report

#### Data Source

Information for this disease was case based data retrieved from the National Cholera Emergency Operations Centre.

Case definitions

#### **Suspected Case:**

- ➤ Any patient aged ≥2 years with acute watery diarrhoea and severe dehydration or dying from acute watery diarrhoea with or without vomiting
- In areas where a Cholera outbreak is declared, any person presenting with or dying from acute watery diarrhoea with or without vomiting

**Confirmed Case:** A suspected case in which Vibrio cholerae O1 or O139 has been isolated in the stool by culture

# DATA AS REPORTED AND ACCURATE BY NCDC AS AT MIDNIGHT 2<sup>nd</sup> SEPTEMBER 2021