

www.ncdc.gov.ng



PLOT 800 EBITU UKIWE STREET, JABI ABUJA, NIGERIA. TOLL FREE CALL: 0800-970000-10. E: info@ncdc.gov.ng

SITUATION REPORT

Nigeria Centre For Disease Control (NCDC)

@NCDCgov

TITLE:	2019 LASSA FEVER OUTBREAK SITUATION REPORT
SERIAL NUMBER:	13
EPI-WEEK:	13
DATE:	31 st March 2019

HIGHLIGHTS

- In the reporting Week 13 (25th- 31st March, 2019) 16 new confirmedⁱ cases were reported from five states Edo(6), Ondo(4), Bauchi(2), Taraba(2) and Plateau(2) with two new deaths in Bauchi(1) and Taraba (1) states
- From 1st January to 31st March, 2019, a total of 2034 suspectedⁱ cases have been reported from 21 states. Of these, 526 were confirmed positive, 15 probable and 1693 <u>negative</u> (not a case)
- Since the onset of the 2019 outbreak, there have been **121** deaths in confirmed cases. Case fatality ratio in confirmed cases is 23.0%
- Twenty-one (21) States (Edo, Ondo, Bauchi, Nasarawa, Ebonyi, Plateau, Taraba, FCT, Adamawa, Gombe, Kaduna, Kwara, Benue, Rivers, Kogi, Enugu, Imo, Delta, Oyo, Kebbi and Cross River) have recorded at least one confirmed case across 81 Local Government Areas- *Figure 1*
- In the reporting week 13, one new health care worker was affected in Plateau state. A total of seventeen health care workers have been infected since the onset of the outbreak in seven States Edo (7), Ondo (3), Ebonyi (2), Enugu (1), Rivers (1), Bauchi (1) Benue (1) and Plateau (1) with two deaths in Enugu and Edo States
- Twenty-nine (29) patients are currently being managed at various treatment centres across the country: Irrua Specialist Teaching Hospital(ISTH) treatment Centre (10), Federal Medical Centre Owo (9), Federal Teaching Hospital Abakaliki (3), Bauchi (2), Plateau (3) and Taraba (2)
- A total of **6489** contacts have been identified from 20 States. Of these 1443(22.2%) are currently being followed up, 4983 (76.8%) have completed 21 days follow up, while 8(0.1%) were lost to follow up. 112(1.7%) symptomatic contacts have been identified, of which **55** (1.0%) have tested positive *-Table 1*
- Multi sectoral one health national rapid response teams (NCDC, NFELTP, Federal Ministry of Agricultural and Federal Ministry of Environment) deployed to Taraba and Bauchi states
- National Lassa fever multi-partner, multi-sectoral Emergency Operations Centre(EOC) continues to coordinate the response activities at all levels

giz betrationed

ALIMAICRO

WINDERST MARICA COC

BNITM



UNIVERSITY & MARYLAND

Ization AFENET

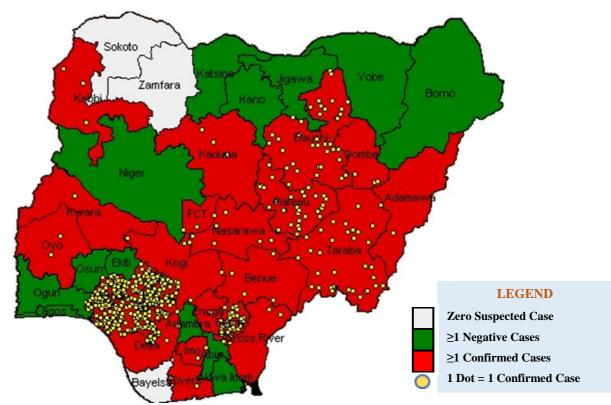


Figure 1. Distribution of Confirmed Lassa Fever cases in Nigeria as at 31st March, 2019

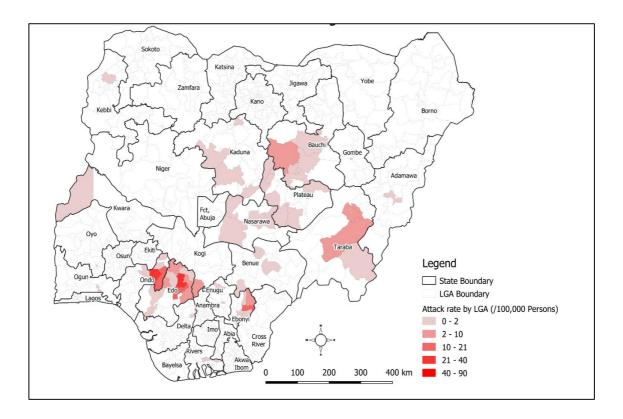


Figure 2. LGA attack rate of confirmed Lassa fever cases in Nigeria as at 31st March, 2019



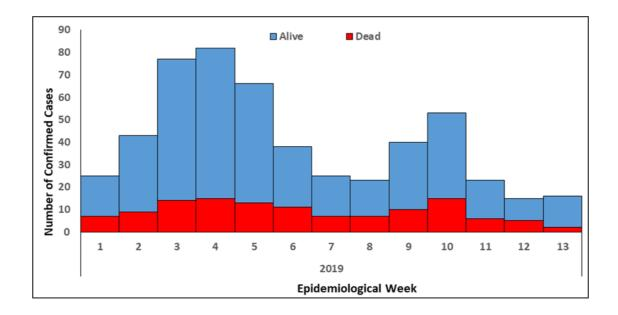


Figure 3. Epicurve of Lassa fever Confirmed (526) Cases in Nigeria - week 01-13, 2019

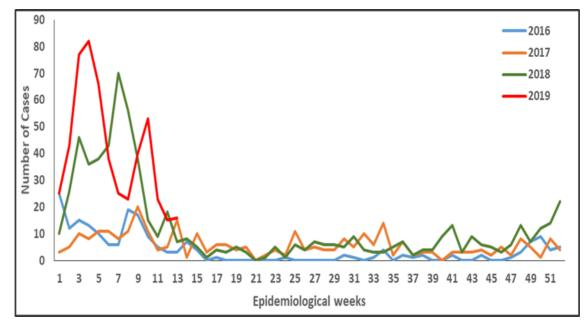


Figure 4. Weekly trends of Lassa fever Confirmed Cases in Nigeria, 2019/week 01-2019/week 13



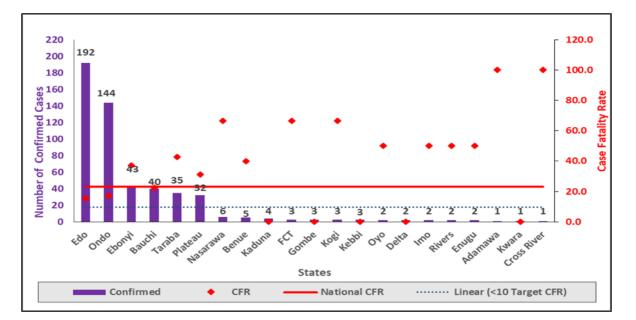


Figure 5. Confirmed Lassa fever cases in Nigeria with state specific Case Fatality Rates (CFR) as at 31st March, 2019

- iiiAny suspected case (see definition above) who died without collection of specimen for laboratory testing
- ^{iv} "Active" means where there has been at least one confirmed case, and contacts within 21 days post exposure

<u>Disclaimer –</u> The information contained in this document is confidential, privileged and only for the intended recipient and may not be used, published or redistributed to the public. A redacted version is available on http://ncdc.gov.ng/diseases/sitreps







ⁱSuspected case describes any individual presenting with one or more of the following: malaise, fever, headache, sore throat, cough, nausea, vomiting, diarrhoea, myalgia, chest pain, hearing loss and either a. History of contact with excreta or urine of rodents b. History of contact with a probable or confirmed Lassa fever case within a period of 21 days of onset of symptoms OR Any person with inexplicable bleeding/hemorrhagia.

[&]quot;Any suspected case with laboratory confirmation (positive IgM antibody, PCR or virus isolation)