NCDC INGERIA CENTRE FOR DISEASE CONTROL AND PREVENTION

# COVID-19 SITUATION REPORT BI-WEEKLY EPIDEMIOLOGICAL REPORT 20

Epi Week 3 – 4: 16<sup>th</sup> – 29<sup>th</sup> January 2023

DATA AS REPORTED AND ACCURATE BY NCDC AS OF MIDNIGHT 29<sup>TH</sup> JANUARY 2023

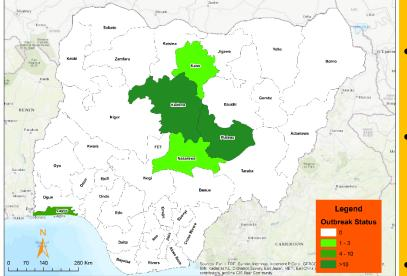


Fig 1. Distribution of cases (Epi Weeks 3 & 4, 2023 only)

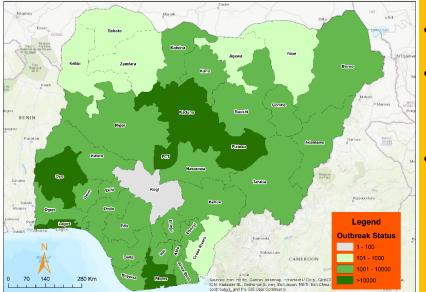


Fig 2. Distribution of cumulative cases as of Epi Week 4, 2023

## HIGHLIGHTS

- In weeks 03 & 04, the number of samples tested increased to 22,637 from 9,714 reported in weeks 01 & 02. These were reported in 36 states and FCT (Table 1).
- In weeks 03 & 04, the number of confirmed cases increased to 43 (0.2%) from 40 (0.4%) reported in weeks 01 & 02. These were reported in 5 states (Tables 1 & 2) based on RDT & PCR testing.
- In weeks 03 & 04, discharged cases decreased to 9 from 14 in weeks 01 & 02.
- There were **no** deaths reported in the last two weeks (Tables 1 & 4).
- No deaths reported in 2023 and since Epi weeks 35 & 36 in 2022.
- Cumulatively, since the outbreak began on Week 9, 2020, there have been 266,250 cases and 3,155 deaths (case fatality rate (CFR) of 1.2% (Tables 1 & 4).
- Worldwide, there have been 755,703,002 confirmed COVID-19 cases with
  6,836,825 deaths giving a case fatality rate of 1.0%.

## **GENERAL FACT SHEET – DATA AS AT 29th JANUARY 2023**

Table 1: States with reported laboratory-confirmed COVID-19 cases, recoveries, deaths, samples tested and active cases.

		IRMED	RECOV			ATHS	ACTIVE		STING
STATE	Total	Last 2 Weeks	Total	Last 2 Weeks	Total	Last 2 Weeks	CASES	Total	Last 2 Weeks
Abia	2,260	0	2,210	0	34	0	16	134,980	491
Adamawa	1,309	0	1,140	0	38	0	131	50,909	161
Akwa Ibom	4,976	0	4,891	0	44	0	41	141,480	966
Anambra	2,825	0	2,760	0	19	0	46	69,370	3
Bauchi	2,032	0	1,996	0	24	0	12	46,556	-
Bayelsa	1,373	0	1,353	0	28	0	-8	49,226	-
Benue	2,311	0	2,204	0	25	0	82	68,675	-
Borno	1,629	0	1,580	0	44	0	5	33,505	40
Cross River	948	0	919	0	25	0	4	37,231	-
Delta	5,811	0	5,170	0	112	0	529	158,715	1,604
Ebonyi	2,064	0	2,004	0	32	0	28	45,733	-
Edo	7,928	0	7,646	0	322	0	-40	187,714	54
Ekiti	2,451	0	2,398	0	28	0	25	144,478	47
Enugu	2,952	0	2,910	0	29	0	13	89,200	5
FCT	29,403	0	29,076	0	249	0	78	763,152	1,613
Gombe	3,313	0	3,239	0	66	0	8	126,518	2
Imo	2,691	0	2,590	0	58	0	43	100,761	14
Jigawa	669	0	649	0	18	0	2	38,143	-
Kaduna	11,649	20	11,528	3	90	0	31	268,116	13,005
Kano	5,383	1	5,214	4	126	0	43	180,173	13
Katsina	2,418	0	2,381	0	37	0	0	79,730	-
Kebbi	480	0	454	0	16	0	10	93,083	103
Kogi	5	0	3	0	2	0	0	21,898	1
Kwara	4,691	0	4,175	0	64	0	452	112,786	2
Lagos	104,251	8	101,977	0	771	0	1,503	1,389,365	145
Nasarawa	2,819	2	2,345	0	39	0	435	64,631	503
Niger	1,183	0	998	0	20	0	165	40,379	-
Ogun	5,810	0	5,717	0	82	0	11	168,303	2,008
Ondo	5,173	0	4,749	0	109	0	315	116,913	5
Osun	3,311	0	3,183	0	92	0	36	82,482	928

07475	CONF	IRMED	RECOV	/ERIES	DE	EATHS	ACTIVE	TE	STING
STATE	Total	Last 2 Weeks	Total	Last 2 Weeks	Total	Last 2 Weeks	CASES	Total	Last 2 Weeks
Оуо	10,350	0	10,135	1	202	0	13	140,873	40
Plateau	10,347	12	10,225	1	75	0	47	114,426	744
Rivers	18,089	0	17,922	0	155	0	12	515,121	87
Sokoto	822	0	794	0	28	0	0	98,955	19
Taraba	1,511	0	1,447	0	34	0	30	38,776	34
Yobe	638	0	625	0	9	0	4	39,015	-
Zamfara	375	0	366	0	9	0	0	19,774	-
Total	266,250	43	258,973	9	3,155	0	4,122	5,871,145	22,637

# Test type disaggregation (last two weeks)

Туре	Number of tests done	Percentage of tests done
PCR	602	2.7%
RDT	22,035	97.3%
TOTAL	22,637	

Test type disa	aggregation (cumulative)	
Туре	Number of tests done	Percentage of tests done
PCR	3,993,444	68.0%
RDT	1,877,701	32.0%
TOTAL	5,871,145	

#### **PASSENGERS TESTS:**

Laboratories and COVID-19 tests for Returning and Outbound Persons of Interest

LABORATORY	INBOUND
Everight diagnostics (Imo)	256
MEDICAID	87
BIOSENSORS MEDICAL DIAGNOSTICS	81
BLUE COAT	62
IML	38
FUNBELL	35
MEDBURY	20
ACCOUNS	20
DNA Labs Abuja	17
ARRIVE ALIVE	16
EVERCARE	11
CAPITOL HILL MOLECULAR LAB	11
ESH	8
DDW	6
LIFE CENTER	5
Everight diagnostics (Abuja)	5
BIOLOGIX	3
Cedarcrest Hospitals Abuja	3
E-clinic & Diagnostics	3
BLUECORAL	1
TOTAL	688

LABORATORY	OUTBOUND
Cedarcrest Hospitals Abuja	210
MEDBURY	108
MEDICAID	100
LIFE CENTER	95
Everight diagnostics (Imo)	78
DNA Labs Abuja	55
ARRIVE ALIVE	52
ESH	36
BIOSENSORS MEDICAL DIAGNOSTICS	14
Everight diagnostics (Abuja)	13
NIZAMIYE	10
CoolSpring	8
FUNBELL	8
EVERCARE	7
ACCOUNS	6
IML	4
BIOLOGIX	4
MEDILAG	2
CAPITOL HILL MOLECULAR LAB	1
E-clinic & Diagnostics	1
TOTAL	812

## DAILY CONFIRMED CASES – DATA AS AT 29<sup>TH</sup> JANUARY 2023

Table 2: States with reported laboratory-confirmed COVID-19 cases daily over the last two weeks

Table 2. States							1363 uai		10 1051 10						
	WEEK	16 <sup>th</sup>	17 <sup>th</sup>	18 <sup>th</sup>	19 <sup>th</sup>	20 <sup>th</sup>	21 <sup>st</sup>	22 <sup>nd</sup>	23 <sup>rd</sup>	24 <sup>th</sup>	25 <sup>th</sup>	26 <sup>th</sup>	27 <sup>th</sup>	28 <sup>th</sup>	29 <sup>th</sup>
	03 - 04	Jan													
CONFIRMED CASES	TOTAL	Monday	Tuesday	Wednesday	Thursday	Friday	Saturday	Sunday	Monday	Tuesday	Wednesday	Thursday	Friday	Saturday	Sunday
Abia	0	0	0	0	0	0	0	0	0	0	0	0	0	0	0
Adamawa	0	0	0	0	0	0	0	0	0	0	0	0	0	0	0
Akwa Ibom	0	0	0	0	0	0	0	0	0	0	0	0	0	0	0
Anambra	0	0	0	0	0	0	0	0	0	0	0	0	0	0	0
Bauchi	0	0	0	0	0	0	0	0	0	0	0	0	0	0	0
Bayelsa	0	0	0	0	0	0	0	0	0	0	0	0	0	0	0
Benue	0	0	0	0	0	0	0	0	0	0	0	0	0	0	0
Borno	0	0	0	0	0	0	0	0	0	0	0	0	0	0	0
Cross River	0	0	0	0	0	0	0	0	0	0	0	0	0	0	0
Delta	0	0	0	0	0	0	0	0	0	0	0	0	0	0	0
Ebonyi	0	0	0	0	0	0	0	0	0	0	0	0	0	0	0
Edo	0	0	0	0	0	0	0	0	0	0	0	0	0	0	0
Ekiti	0	0	0	0	0	0	0	0	0	0	0	0	0	0	0
Enugu	0	0	0	0	0	0	0	0	0	0	0	0	0	0	0
FCT	0	0	0	0	0	0	0	0	0	0	0	0	0	0	0
Gombe	0	0	0	0	0	0	0	0	0	0	0	0	0	0	0
Imo	0	0	0	0	0	0	0	0	0	0	0	0	0	0	0
Jigawa	0	0	0	0	0	0	0	0	0	0	0	0	0	0	0
Kaduna	20	1	0	0	0	0	0	1	0	0	0	0	0	0	18
Kano	1	0	0	0	0	0	0	1	0	0	0	0	0	0	0
Katsina	0	0	0	0	0	0	0	0	0	0	0	0	0	0	0

	WEEK 03 - 04	16 <sup>th</sup> Jan	17 <sup>th</sup> Jan	18 <sup>th</sup> Jan	19 <sup>th</sup> Jan	20 <sup>th</sup> Jan	21 <sup>st</sup> Jan	22 <sup>nd</sup> Jan	23 <sup>rd</sup> Jan	24 <sup>th</sup> Jan	25 <sup>th</sup> Jan	26 <sup>th</sup> Jan	27 <sup>th</sup> Jan	28 <sup>th</sup> Jan	29 <sup>th</sup> Jan
CONFIRMED CASES	TOTAL	Monday	Tuesday	Wednesday	Thursday	Friday	Saturday	Sunday	Monday	Tuesday	Wednesday	Thursday	Friday	Saturday	Sunday
Kebbi	0	0	0	0	0	0	0	0	0	0	0	0	0	0	0
Kogi	0	0	0	0	0	0	0	0	0	0	0	0	0	0	0
Kwara	0	0	0	0	0	0	0	0	0	0	0	0	0	0	0
Lagos	8	1	0	1	1	0	0	0	0	2	0	0	0	1	2
Nasarawa	2	0	0	0	0	0	0	0	0	2	0	0	0	0	0
Niger	0	0	0	0	0	0	0	0	0	0	0	0	0	0	0
Ogun	0	0	0	0	0	0	0	0	0	0	0	0	0	0	0
Ondo	0	0	0	0	0	0	0	0	0	0	0	0	0	0	0
Osun	0	0	0	0	0	0	0	0	0	0	0	0	0	0	0
Оуо	0	0	0	0	0	0	0	0	0	0	0	0	0	0	0
Plateau	12	0	5	0	2	0	1	0	1	2	0	0	0	0	1
Rivers	0	0	0	0	0	0	0	0	0	0	0	0	0	0	0
Sokoto	0	0	0	0	0	0	0	0	0	0	0	0	0	0	0
Taraba	0	0	0	0	0	0	0	0	0	0	0	0	0	0	0
Yobe	0	0	0	0	0	0	0	0	0	0	0	0	0	0	0
Zamfara	0	0	0	0	0	0	0	0	0	0	0	0	0	0	0
Total	43	2	5	1	3	0	1	2	1	6	0	0	0	1	21

## DAILY RECOVERIES – DATA AS AT 29<sup>TH</sup> JANUARY 2023

Table 5: States	WEEK	16 <sup>th</sup>	17 <sup>th</sup>	18 <sup>th</sup>	19 <sup>th</sup>	20 <sup>th</sup>	21 <sup>st</sup>	22 <sup>nd</sup>	23 <sup>rd</sup>	24 <sup>th</sup>	25 <sup>th</sup>	26 <sup>th</sup>	27 <sup>th</sup>	28 <sup>th</sup>	29 <sup>th</sup>
	03 - 04	Jan													
RECOVERIES	TOTAL	Monday	Tuesday	Wednesday	Thursday	Friday	Saturday	Sunday	Monday	Tuesday	Wednesday	Thursday	Friday	Saturday	Sunday
Abia	0	0	0	0	0	0	0	0	0	0	0	0	0	0	0
Adamawa	0	0	0	0	0	0	0	0	0	0	0	0	0	0	0
Akwa Ibom	0	0	0	0	0	0	0	0	0	0	0	0	0	0	0
Anambra	0	0	0	0	0	0	0	0	0	0	0	0	0	0	0
Bauchi	0	0	0	0	0	0	0	0	0	0	0	0	0	0	0
Bayelsa	0	0	0	0	0	0	0	0	0	0	0	0	0	0	0
Benue	0	0	0	0	0	0	0	0	0	0	0	0	0	0	0
Borno	0	0	0	0	0	0	0	0	0	0	0	0	0	0	0
Cross River	0	0	0	0	0	0	0	0	0	0	0	0	0	0	0
Delta	0	0	0	0	0	0	0	0	0	0	0	0	0	0	0
Ebonyi	0	0	0	0	0	0	0	0	0	0	0	0	0	0	0
Edo	0	0	0	0	0	0	0	0	0	0	0	0	0	0	0
Ekiti	0	0	0	0	0	0	0	0	0	0	0	0	0	0	0
Enugu	0	0	0	0	0	0	0	0	0	0	0	0	0	0	0
FCT	0	0	0	0	0	0	0	0	0	0	0	0	0	0	0
Gombe	0	0	0	0	0	0	0	0	0	0	0	0	0	0	0
Imo	0	0	0	0	0	0	0	0	0	0	0	0	0	0	0
Jigawa	0	0	0	0	0	0	0	0	0	0	0	0	0	0	0
Kaduna	3	1	0	0	0	0	0	1	0	0	0	0	0	0	1
Kano	4	0	4	0	0	0	0	0	0	0	0	0	0	0	0
Katsina	0	0	0	0	0	0	0	0	0	0	0	0	0	0	0
Kebbi	0	0	0	0	0	0	0	0	0	0	0	0	0	0	0

Table 3: States with reported case management confirmed COVID-19 recoveries daily over the last two weeks.

	WEEK 03 - 04	16 <sup>th</sup> Jan	17 <sup>th</sup> Jan	18 <sup>th</sup> Jan	19 <sup>th</sup> Jan	20 <sup>th</sup> Jan	21 <sup>st</sup> Jan	22 <sup>nd</sup> Jan	23 <sup>rd</sup> Jan	24 <sup>th</sup> Jan	25 <sup>th</sup> Jan	26 <sup>th</sup> Jan	27 <sup>th</sup> Jan	28 <sup>th</sup> Jan	29 <sup>th</sup> Jan
RECOVERIES	TOTAL	Monday	Tuesday	Wednesday	Thursday	Friday	Saturday	Sunday	Monday	Tuesday	Wednesday	Thursday	Friday	Saturday	Sunday
Kogi	0	0	0	0	0	0	0	0	0	0	0	0	0	0	0
Kwara	0	0	0	0	0	0	0	0	0	0	0	0	0	0	0
Lagos	0	0	0	0	0	0	0	0	0	0	0	0	0	0	0
Nasarawa	0	0	0	0	0	0	0	0	0	0	0	0	0	0	0
Niger	0	0	0	0	0	0	0	0	0	0	0	0	0	0	0
Ogun	0	0	0	0	0	0	0	0	0	0	0	0	0	0	0
Ondo	0	0	0	0	0	0	0	0	0	0	0	0	0	0	0
Osun	0	0	0	0	0	0	0	0	0	0	0	0	0	0	0
Оуо	1	0	1	0	0	0	0	0	0	0	0	0	0	0	0
Plateau	1	0	1	0	0	0	0	0	0	0	0	0	0	0	0
Rivers	0	0	0	0	0	0	0	0	0	0	0	0	0	0	0
Sokoto	0	0	0	0	0	0	0	0	0	0	0	0	0	0	0
Taraba	0	0	0	0	0	0	0	0	0	0	0	0	0	0	0
Yobe	0	0	0	0	0	0	0	0	0	0	0	0	0	0	0
Zamfara	0	0	0	0	0	0	0	0	0	0	0	0	0	0	0
Total	9	1	6	0	0	0	0	1	0	0	0	0	0	0	1

### DAILY FATALITIES – DATA AS AT 29<sup>TH</sup> JANUARY 2023

#### Table 4: States with reported COVID-19 fatalities daily over the last two weeks

	WEEK 03 - 04	16 <sup>th</sup> Jan	17 <sup>th</sup> Jan	18 <sup>th</sup> Jan	19 <sup>th</sup> Jan	20 <sup>th</sup> Jan	21 <sup>st</sup> Jan	22 <sup>nd</sup> Jan	23 <sup>rd</sup> Jan	24 <sup>th</sup> Jan	25 <sup>th</sup> Jan	26 <sup>th</sup> Jan	27 <sup>th</sup> Jan	28 <sup>th</sup> Jan	29 <sup>th</sup> Jan
DEATHS	TOTAL	Monday	Tuesday	Wednesday	Thursday	Friday	Saturday	Sunday	Monday	Tuesday	Wednesday	Thursday	Friday	Saturday	Sunday
Abia	0	0	0	0	0	0	0	0	0	0	0	0	0	0	0
Adamawa	0	0	0	0	0	0	0	0	0	0	0	0	0	0	0
Akwa Ibom	0	0	0	0	0	0	0	0	0	0	0	0	0	0	0
Anambra	0	0	0	0	0	0	0	0	0	0	0	0	0	0	0
Bauchi	0	0	0	0	0	0	0	0	0	0	0	0	0	0	0
Bayelsa	0	0	0	0	0	0	0	0	0	0	0	0	0	0	0
Benue	0	0	0	0	0	0	0	0	0	0	0	0	0	0	0
Borno	0	0	0	0	0	0	0	0	0	0	0	0	0	0	0
Cross River	0	0	0	0	0	0	0	0	0	0	0	0	0	0	0
Delta	0	0	0	0	0	0	0	0	0	0	0	0	0	0	0
Ebonyi	0	0	0	0	0	0	0	0	0	0	0	0	0	0	0
Edo	0	0	0	0	0	0	0	0	0	0	0	0	0	0	0
Ekiti	0	0	0	0	0	0	0	0	0	0	0	0	0	0	0
Enugu	0	0	0	0	0	0	0	0	0	0	0	0	0	0	0
FCT	0	0	0	0	0	0	0	0	0	0	0	0	0	0	0
Gombe	0	0	0	0	0	0	0	0	0	0	0	0	0	0	0
Imo	0	0	0	0	0	0	0	0	0	0	0	0	0	0	0
Jigawa	0	0	0	0	0	0	0	0	0	0	0	0	0	0	0
Kaduna	0	0	0	0	0	0	0	0	0	0	0	0	0	0	0
Kano	0	0	0	0	0	0	0	0	0	0	0	0	0	0	0
Katsina	0	0	0	0	0	0	0	0	0	0	0	0	0	0	0
Kebbi	0	0	0	0	0	0	0	0	0	0	0	0	0	0	0

	WEEK 03 - 04	16 <sup>th</sup> Jan	17 <sup>th</sup> Jan	18 <sup>th</sup> Jan	19 <sup>th</sup> Jan	20 <sup>th</sup> Jan	21 <sup>st</sup> Jan	22 <sup>nd</sup> Jan	23 <sup>rd</sup> Jan	24 <sup>th</sup> Jan	25 <sup>th</sup> Jan	26 <sup>th</sup> Jan	27 <sup>th</sup> Jan	28 <sup>th</sup> Jan	29 <sup>th</sup> Jan
DEATHS	TOTAL	Monday	Tuesday	Wednesday	Thursday	Friday	Saturday	Sunday	Monday	Tuesday	Wednesday	Thursday	Friday	Saturday	Sunday
Kogi	0	0	0	0	0	0	0	0	0	0	0	0	0	0	0
Kwara	0	0	0	0	0	0	0	0	0	0	0	0	0	0	0
Lagos	0	0	0	0	0	0	0	0	0	0	0	0	0	0	0
Nasarawa	0	0	0	0	0	0	0	0	0	0	0	0	0	0	0
Niger	0	0	0	0	0	0	0	0	0	0	0	0	0	0	0
Ogun	0	0	0	0	0	0	0	0	0	0	0	0	0	0	0
Ondo	0	0	0	0	0	0	0	0	0	0	0	0	0	0	0
Osun	0	0	0	0	0	0	0	0	0	0	0	0	0	0	0
Оуо	0	0	0	0	0	0	0	0	0	0	0	0	0	0	0
Plateau	0	0	0	0	0	0	0	0	0	0	0	0	0	0	0
Rivers	0	0	0	0	0	0	0	0	0	0	0	0	0	0	0
Sokoto	0	0	0	0	0	0	0	0	0	0	0	0	0	0	0
Taraba	0	0	0	0	0	0	0	0	0	0	0	0	0	0	0
Yobe	0	0	0	0	0	0	0	0	0	0	0	0	0	0	0
Zamfara	0	0	0	0	0	0	0	0	0	0	0	0	0	0	0
Total	0	0	0	0	0	0	0	0	0	0	0	0	0	0	0

#### **DAILY EPICURVE**

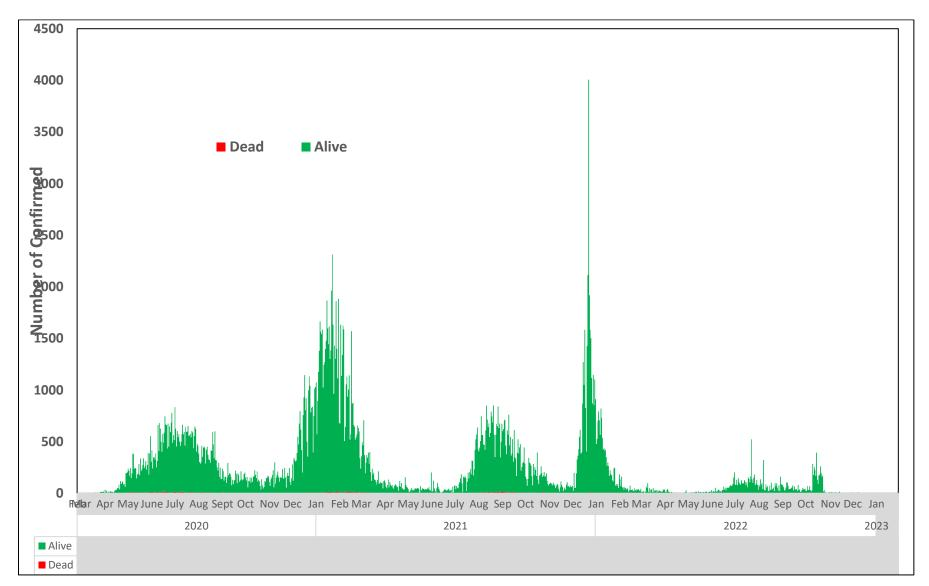


Figure 3: Daily epidemic curve of reported confirmed cases as of 29th January 2023

11

NCDC COVID-19 Situation Report | covid19.ncdc.gov.ng

Figure 9: Trends in weekly case fatality ratio (2wks Moving average) (WK 17, 2020 – WK 04, 2023)

#### **AGE-GENDER BREAKDOWN**

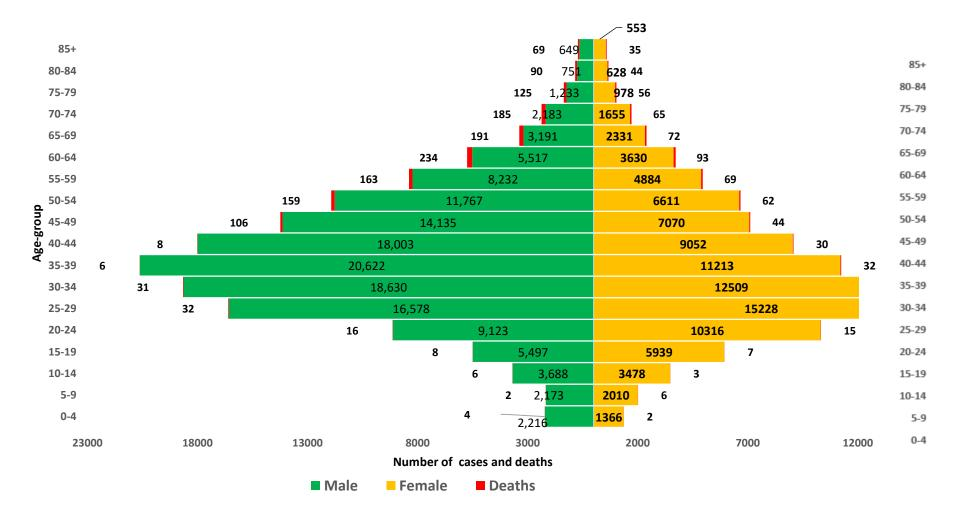


Figure 4: Age and gender distribution of cases and deaths (WK 10, 2020 – WK 52, 2022)

12

NCDC COVID-19 Situation Report | covid19.ncdc.gov.ng

## RESPONSE

On 28<sup>th</sup> February 2020, a multi-sectoral Emergency Operations Centre (EOC) was activated at Level 3 which is the highest emergency level in Nigeria. This is led by the NCDC in close coordination with the State Public Health Emergency Operations Centres and through the deployment of **62** Rapid Response Teams to states. Following de-escalation on April 23, 2022, the EOC now operates at response level 2. The current response activities include:

- Engagement meetings with state teams on the ongoing response, Sitrep reporting and Ag-RDT data harmonization, challenges, and way forward.
- Mainstreaming of COVID-19 response activities into routine public health interventions such as surveillance, risk communication, testing etc.
- Continue to monitor global trends on COVID-19.
- Ongoing ISS and data collection on functionality of isolation centres across Nigeria
- Concluded review of the national guideline on case management for COVID-19
- Ongoing technical evaluation of synchronization issues on SORMAS mobile application in 18 states
- Continue to follow up with states for reports, initial samples, contact tracing and challenges
- Ongoing COVID-19 Ag-RDTs deployment/decentralization
- Monitoring, supervision visits and training of health care workers: UNITAID wave 111 COVID-19 project.
- Completed Zonal Training of Trainers (TOT) on Medical Counter Measures (MCM) Supply Chain Management
- Conducted routine stock inventory & control management.
- Continue media appearances on Covid-19.
- Continue to disseminate COVID-19 preventive messages across all platforms.
- Vaccine Hesitancy Study among Health Care Workers" manuscript writing is ongoing.
- Published COVID-19 Vaccine Effectiveness studies in Nigeria.(Akande et al., 2022)
  - Addition of Paxlovid and inclusion of pharmacovigilance
  - Inclusion of clinical reporting for more evidence-based decision making
  - Treatment consideration for lactating mothers etc.
  - Ongoing finalisation of the guideline
- Enhance surveillance at points of entry.
- Strengthen quality data collection at the LGAs/states & ensure prompt reporting.
- Ongoing monitoring and supervision of healthcare activities across health facilities
- Reviewed IPC workplan in health facilities in Kebbi State
- Ongoing routine monitoring and supervision of patient care activities in health facilities.
- Ongoing integration of COVID-19 packages into other disease specific trainings and community sensitization
- Ongoing COVID-19 laboratory quality performance audit for existing labs in the network.
- Continue sequencing of qualified positive samples among travellers to Nigeria and positive cases detected in-country. *Omicron variant remains the dominant circulating strain of SARS-CoV-2 in Nigeria*

- Conducted quarterly commodity monitoring and stock verification exercise to reconcile data across states, check available stock balance and utilisation records.
- Continue pre-positioning of PPE and commodities at the sub-national level for labs, treatment centres, sample collection centres and other relevant facilities as preparedness for surge in cases
- Continue to integrate COVID-19 messages to activities in the states.
- Community listening and monitoring for COVID-19 updates and misinformation.
- Offsite support to state health promotion officers.
- Held infodemic management meeting with partners to address misinformation and disinformation challenges.
- Completed stepdown infodemic management training for subnational stakeholders in 12 states.
- Develop IEC materials and messages for RDT testing.
- Developed and disseminated health advisory on COVID-19 to the public.
- Continue training states on demand creation for RDT testing.
- Continue support to NPHCDA in the COVID-19 vaccination campaign.
- Continued engagement with states on weekly sitrep reporting.
- Roadmap to Covid-19 scale up and Surge testing.
- Complete ongoing COVID-19-related studies
- Scale up infodemic training to the remaining states.
- Continue to engage states on scaling up samples collection and weekly Sitrep reporting.
- Continue the process of Ag-RDT data harmonization.
- Continue integration of COVID-19 into routine health services
- Continue to monitor global trends on COVID-19
- Continue training of trainers on safe and appropriate use of Ag-RDTs for US-CDC implementing partners (APIN, IHVN)
- Intensify genomic surveillance activities across the country.

## PREPAREDNESS

Since the confirmation of the first case on 27<sup>th</sup> February 2020, the NCDC has released advisories, guidelines, and statements to help Nigerians and affected groups to respond to the pandemic:

- NCDC published <u>COVID-19 Vaccine Effectiveness studies in Nigeria</u>
- To control spread of COVID-19 in Nigeria, NCDC has recently issued <u>"COVID-19 Public</u> <u>Health Advisory Amidst Increasing Case Numbers"</u>
- NCDC revised and updated the Nigeria International Travel Portal (NITP)
- Presidential Steering Committee on COVID-19 updated the international travel protocol: <u>http://covid19.ncdc.gov.ng/media/files/Revised\_Travel\_protocol\_revised\_2nd\_April\_2022.p</u> <u>df</u>
- Celebrate Responsibly Campaign: <u>NCDC Intensifies COVID-19 Awareness ahead of the</u> <u>Yuletide</u>

- NCDC issued a press release on the detection of the
- NCDC revised and updated the <u>Nigeria International Travel Portal (NITP)</u>
- Presidential Steering Committee on COVID-19 released a press statement on <u>Revised</u>
   <u>International Travel Protocol into Nigeria</u>
- NCDC published <u>COVID-19 safety guidelines for Conferences and Events in Nigeria</u>
- NCDC issued a press release on the detection of the <u>first confirmed case of delta variant of</u> <u>SARS-CoV-2 in Nigeria</u>
- Presidential Steering Committee on COVID-19 reviewed and published <u>Travel advisory for</u> passengers arriving Nigeria from Brazil, India and Turkey to include South Africa
- Presidential Steering Committee on COVID-19 published <u>Travel advisory for passengers</u> <u>arriving Nigeria from Brazil, India and Turkey</u>
- Presidential Steering Committee on COVID-19 published <u>Implementation guidelines for</u> <u>phased restriction of movement</u>
- NCDC published <u>One year of COVID-19 response in Nigeria</u>
- NCDC and NIMR publish <u>findings of COVID-19 household seroprevalence surveys in four</u> <u>states of Nigeria</u>
- NCDC published a <u>Statement on variants of SARS-CoV-2 in Nigeria</u>
- The Federal Ministry of Education (FME) and partners, PTF and NCDC have developed: <u>Guidance for integrated safe school re-opening 26<sup>th</sup> January 2021</u>
- COVID-19 Health Protection Regulation signed by President Muhammadu Buhari on 26<sup>th</sup> January 2021: <u>Coronavirus Disease (COVID-19) Health Protection Regulations 2021</u>
- NCDC published an updated <u>community case definitions for coronavirus disease 2019</u>
- The Federal Ministry of Health and NCDC published <u>COVID-19 Patient's handbook for home-based care in Nigeria</u>
- NCDC published an updated <u>case definitions for coronavirus disease</u>
- NCDC published <u>Guidance for the use of approved COVID-19 antigen-based rapid</u> <u>diagnostic tests in Nigeria</u>
- Update of <u>travel protocols</u> for all travellers into Nigeria from <u>UK and South Africa</u>
- NCDC recently launched the <u>Celebrate Responsibly</u> campaign in response to the increase in cases of coronavirus disease (COVID-19) and poor adherence to public health and social measures across the country: <u>Celebrate Responsibly and Save Lives – New Awareness</u> <u>Campaign for the Yuletide Season</u>
- Ahead of the Christmas and end of year festivity, NCDC published the <u>End-of-Year Travel</u> <u>Advisory on COVID-19</u>
- NCDC recently launched the <u>COVID-19 blog</u> for telling the stories of Nigeria's response to the COVID-19 pandemic.
- NCDC published guidelines on 2020 National Youth Service Corps (NYSC) Orientation Camp activities in conjunction with PTF and NYSC: <u>Guidelines on 2020 National Youth</u> <u>Service Corps (NYSC) Orientation Camp activities</u>
- NCDC published guidance on the use of antigen RDTS: <u>Guidance on the use of Antigen</u> <u>Rapid Diagnostic Kits for diagnosis of SARS-CoV-2 infection in Nigeria</u>
- NCDC published guidance on safe school re-opening: <u>Public Health guidance for Safe</u> <u>School re-opening in Nigeria</u>
- NCDC published second interim guidance Infection Prevention and Control: <u>Recommendations during health care provision for suspected and confirmed cases of</u> <u>COVID-19</u>
- NCDC recently published the first edition of a quick reference guide on setting up sample collection centre - <u>A step by step guide on setting up a sample collection centre</u>
- NCDC has launched an online course on <u>Infection, Prevention and Control (IPC) for COVID-</u> <u>19</u> NCDC eLearning platform

- Ahead of forthcoming elections in the country, NCDC has issued <u>Guidelines for Conducting</u> <u>Elections During the COVID-19 Outbreak in Nigeria</u>.
- To protect our elders, and those with pre-existing medical conditions, NCDC has issued an <u>Advisory for Vulnerable Groups</u>.
- NCDC has released guidelines on the re-opening of places for worship.
- NCDC has released <u>Strategies to Improve Surveillance for COVID-19 Guidance for States</u>
- The Nigeria Police Force has released COVID-19 operational guidelines for the <u>Police and</u> <u>other Law Enforcement Agencies</u> in Nigeria
- Guidelines have been issued for the <u>safe transportation of remains of persons suspected or</u> <u>confirmed to have died of COVID-19</u>
- Information on diagnostics of the COVID-19 virus can be found in our <u>detailed FAQ</u> <u>document.</u>
- To increase our testing capacity, NCDC has issued guidelines for the *integration of private labs*.
- Guidelines for *businesses and employers* have been updated.
- NCDC has updated its <u>case definition</u>, <u>community case definition</u> and <u>case management</u> <u>guide</u>.
- NCDC releases periodic *public health advisories* to Nigerians on the COVID-19 disease.
- To adhere to post-lockdown measures, NCDC has released an <u>advisory on the use of face</u> <u>masks</u>, as well as information on the <u>Use of Cloth face masks</u> and <u>how to make your cloth</u> <u>face masks</u>.
- NCDC has released guidelines for the <u>management of pregnant women and nursing mothers</u> during the pandemic.
- To address burials of loved ones who die from COVID-19, guidelines have been issued to advise on the <u>safe burials</u>
- For health centres managing cases, the following documents have been released- a guideline for the <u>Rational Use of Personal Protective Equipment in the care of COVID-19</u> <u>cases</u>.
- As part of plans to increase the testing capacity of the country, the NCDC published a <u>National Strategy to Scale Up Access to Coronavirus Disease Testing in Nigeria</u> document.
- The Presidential Task Force has published policies and announcements on COVID-19 available on the website of the Presidency – including presidential addresses, task force updates and information on livelihood and economic support.

## **INFORMATION RESOURCES**

- Nigeria Centre for Disease Control: <u>www.covid19.ncdc.gov.ng</u> | <u>www.ncdc.gov.ng</u>
- Nigerian Presidency Website on COVID-19: <u>www.statehouse.gov.ng/COVID19</u>
- WHO Coronavirus Disease (COVID-19) Dashboard (source for global updates) <u>https://covid19.who.int/</u>
- Akande OW, Igumbor EU, Elimian KO, Ohonsi CE, Nwozor L, Oden O, Ekpenyong EN, Ndodo N, Ike IF, Egede M, Nwachukwu W, Onoja AM, Fofah JG, Azi RI, Ochu CL, Adetifa IM. COVID-19 vaccine effectiveness studies in Nigeria: Quo vadis? J Glob Health. 2022 Aug 3;12:03055. doi: 10.7189/jogh.12.03055. PMID: 35916589; PMCID: PMC9344979.