Lassa Fever Situation Report





Nigeria Centre for Disease Control

Protecting the health of Nigerians

Epi Week: 1 2022

www.ncdc.gov.ng

PLOT 801 EBITU UKIWE STREET, JABI ABUJA, NIGERIA. **TOLL FREE CALL**: 6232. **Email**: info@ncdc.gov.ng

@NCDCgov

Lassa fever Situation Report

Epi Week 1: 3 - 9 January, 2022

Key Points

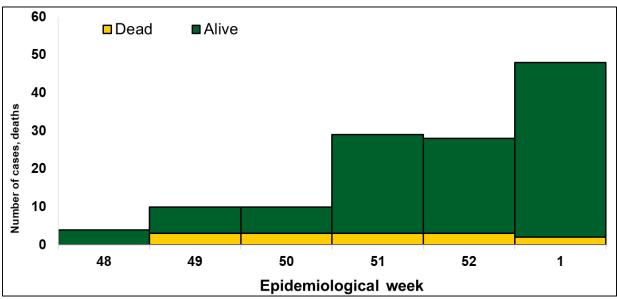
Table 1: Summary of current week (1), cumulative as of Epi week 01, 2022 and comparison with previous year (2021)

Reporting Period	Silenactan		Confirmed Probable cases cases		Case Fatality Ratio (CFR)	States and LGAs affected (Confirmed cases)		
Current week (week 1)	222	48	0	2	4.2%	State(s): 10 LGA(s): 20		
2022 Cumulative (week 1)	222	48	0	2	4.2%	State(s): 10 LGA(s): 20		
2021 Cumulative (week 1)	109	9	0	2	22.2%	State(s): 4 LGA(s): 6		

Highlights

- In week 1, the number of new confirmed cases increased from 28 in week 52, 2021 to 48 cases. These were reported from Bauchi, Edo, Ondo, Benue, Taraba, Kaduna, Plateau, Kogi, Cross River and Ebonyi States (Table 3)
- Cumulatively as of week 1, 2022, 2 deaths have been reported with a case fatality rate (CFR) of 4.2% which is lower than the CFR for the same period in 2021 (22.2%)
- In total for 2022, 10 States have recorded at least one confirmed case across 20 Local Government Areas (Figure 2 and 3)
- Of all confirmed cases, 79% are from Bauchi (29%), Edo (27%) and Ondo (23%) States.
- The predominant age-group affected is 31-40 years (Range: 3 to 70 years, Median Age: 31.5 years). The male to female ratio for confirmed cases is 1:0.9 (Figure 4)
- The number of suspected cases has increased compared to that reported for the same period in 2021
- One new Healthcare worker affected from Benue State in the reporting week 1
- National Lassa fever multi-partner, multi-sectoral Technical Working Group (TWG) continues to coordinate the response activities at all levels

Lassa Fever Situation Report



Epi Week: 1 2022

Figure 1. Epidemic curve of confirmed Lassa fever cases epidemiological week 1, 2022

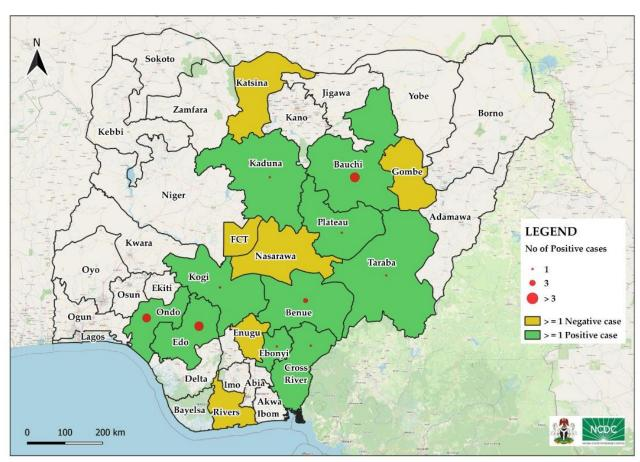


Figure 2. Confirmed Lassa fever cases by States in Nigeria, week 1, 2022

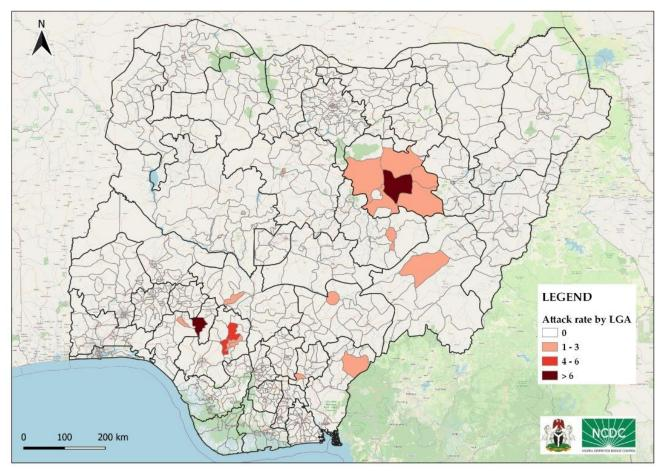


Figure 3. Confirmed Lassa fever rate per 100,000 population for LGAs in Nigeria, week 1, 2022

Table 2: Key indicators for current week 2022 and trend compared to previous week, Nigeria

Indicator	Number for current week	Trend from previous week	Cumulative number for 2022		
Probable cases	0	←→	0		
Health Care Worker affected	1	1	1		
Cases undergoing treatment in Treatment centres	48	1	69		
Contact tracing	<u>.</u>	<u>.</u>	nico e		
Cumulative contact listed	24	1	3490		
Contacts under follow up	379	1	379		
Contacts completed follow up	55	1	3085		
Symptomatic contacts	0	←→	40		
Positive contacts	0	←→	19		
Contacts lost to follow up	0	←→	7		


↑ Increase
Decrease
No difference

Lassa Fever Situation Report

Table 3. Weekly and Cumulative number of suspected and confirmed cases for 2021

		Current week: (Week 1)							Cumula	tive (Wee	ek 1 -	1)
	C+-+						Deaths		Cases	-		Deaths
	States	Suspected	Confirmed	Trend	Probable	HCM,	(Confirmed Cases)	Suspected	Confirmed	Probable	HCM,	(Confirmed Cases)
1	Bauchi	51	14					51	14			
2	Edo	76	13	_				76	13			
3	Ondo	46	11					46	11			
4	Benue	3	3	_		1	1	3	3		1	
5	Taraba	9	2				1	9	2			
6	Kaduna	11	1	_				11	1			
7	Plateau	6	1					6	1			
	Kogi	3	1					3	1			
9	Cross River	1	1					1	1			
10	Ebonyi	4	1	. 🔺				4	1			
11	Gombe	2						2				
	Katsina	1						1				
13	FCT	4						4				
14	Nasarawa	2						2				
	Rivers	1						1				
16	Enugu	2						2				
	Total	222	48		0	1	2	222	48	0	1	

Epi Week: 1 2022





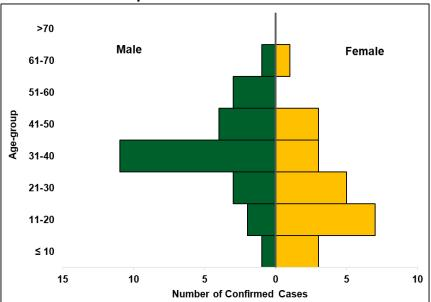


Figure 4. Age and sex pyramid showing number of confirmed Lassa fever cases for 2022

Epi Week: 1 2022

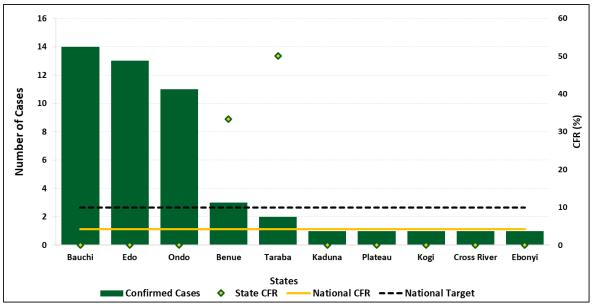


Figure 5: Number of confirmed cases with case fatality rate (CFR) by state week 1 2022

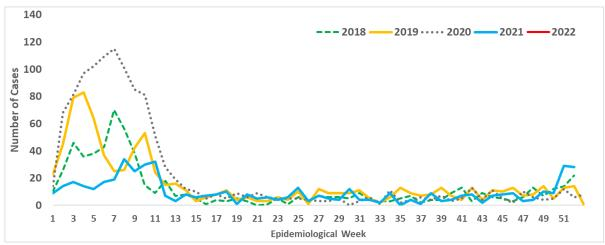


Figure 6: Trend of confirmed cases by epidemiological week, 2018-2022, Nigeria

Lassa Fever Situation Report Response activities

- Lassa fever alert letters sent to States
- The National Emergency Operations Centre alert mode activated 2022 for effective multi-sectoral, multidisciplinary coordination of Lassa fever response

Epi Week: 1 2022

- State Public Health Emergency Operations Centre activated in affected States
- The Seven Lassa fever molecular laboratories in the NCDC network are working full capacity to ensure that all samples are tested and results provided within the shortest turnaround time
- Confirmed cases are treated at identified treatment centres across the states
- Dissemination of reviewed case management and safe burial practices guidelines
- Dissemination of reviewed IPC guideline and health facility IPC advisory
- Risk communications and community engagement activities have been scaled up across states using television, radio, print, social media and other strategies
- Implementation of Lassa fever Environmental response campaign in high burden states by Federal Ministry of Environment
- Distribution of Response commodities to states and treatment centres
- Deployment of National Rapid Respond Teams (NRRT) to Nasarawa and FCT

Notes on this report

Data Source

Information for this disease was case based data retrieved from the National Lassa fever Emergency Operations Centre.

Case definitions

- Suspected case: any individual presenting with one or more of the following: malaise, fever, headache, sore throat, cough, nausea, vomiting, diarrhoea, myalgia, chest pain, hearing loss and either a. History of contact with excreta or urine of rodents b. History of contact with a probable or confirmed Lassa fever case within a period of 21 days of onset of symptoms OR Any person with inexplicable bleeding/hemorrhagia.
- **Confirmed case**: any suspected case with laboratory confirmation (positive IgM antibody, PCR or virus isolation)
- Probable case: any suspected case (see definition above) who died or absconded without collection of specimen for laboratory testing
- Contact: Anyone who has been exposed to an infected person, or to an infected person's secretions, excretions, or tissues within three weeks of last contact with a confirmed or probable case of Lassa fever

Calculations

Case Fatality Rate (CFR) for this disease is reported for confirmed cases only