# COVID-19 SITUATION REPORT SITUATION REPORT 40 April 8, 2020





DATA AS REPORTED AND ACCURATE BY NCDC by 12 Midnight April 8th 2020

# **HIGHLIGHTS**

- No new state reported COVID-19 case in Nigeria Total number of affected states is 17
- Twenty-two new cases reported from Lagos 15, FCT 4, Bauchi 2, and Edo 1
- Health workers efforts in the ongoing response to COVID-19 outbreak lauded by Honourable Minister of State for Health and DG NCDC during the Presidential Task Force Press Briefing

# STATE OF THE NATION

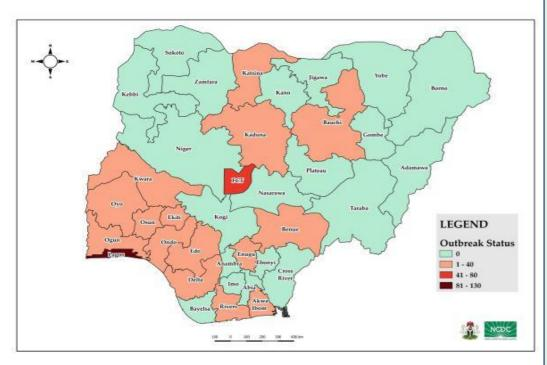


Fig. 1: Map of Nigeria showing the 17 states affected by COVID-19

### **UPDATES IN NUMBERS**

**GENERAL** 

**TOTAL NUMBER OF CASES** 

276

**NEW CASES** 

**22** (15 Lagos, 4 FCT, 2 Bauchi, 1 Edo)

DISCHARGED CASES **44** (Lagos-32, FCT-7, Ogun -2, Osun-1, Rivers-1 and Ekiti-1)

**FATALITIES** 

NEW DEATH | 0

DEATHS **6 (2.2% CFR)** 

#### DEMOGRAPHICS

MALE (195) (**71**%) FEMALE (81) (**29**%)

MOST AFFECTED AGE GROUP 31 - 50 (**51%**)

TOTAL NUMBER OF
PASSENGERS OF INTEREST
9003(Total)
8767(97.3% - Exceeded Follow Up)

PROVENANCE
TRAVEL HISTORY – **121 (44%)**CONTACTS – **65 (23%)**INCOMPLETE – **90 (33%)** 

#### **GLOBAL UPDATES**

TOTAL NUMBER OF CASES **1,356, 780 (79,385 deaths)** 

COUNTRIES AFFECTED
212

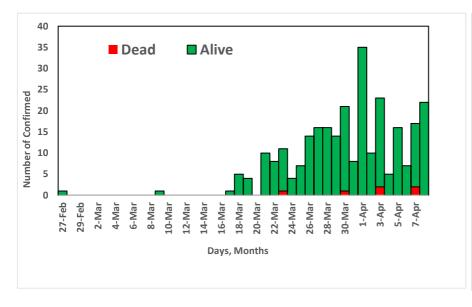
https://www.who.int/docs/default-source/coronaviruse/situation-reports/20200405-sitrep-76-covid-19.pdf?sfvrsn=6ecf0977\_2

Covid19.ncdc.gov.ng | RESTRICTED ACCESS

# **GENERAL FACT SHEET (April 8th, 2020)**

| STATES    | TOTAL<br>CONFIRMED<br>CASES | NEW<br>CONFIRMED<br>CASES | TOTAL<br>DISCHARGED<br>CASES | NEW<br>DISCHARGED<br>CASES | TOTAL<br>DEATHS | NEW<br>DEATHS | TOTAL<br>ACTIVE<br>CASES | DAYS<br>SINCE LAST<br>EPORTED CASE |
|-----------|-----------------------------|---------------------------|------------------------------|----------------------------|-----------------|---------------|--------------------------|------------------------------------|
| Lagos     | 145                         | 15                        | 32                           | 0                          | 2               | 0             | 111                      | 0                                  |
| FCT       | 54                          | 4                         | 7                            | 0                          | 2               | 0             | 45                       | 0                                  |
| Osun      | 20                          | 0                         | 1                            | 0                          | 0               | 0             | 19                       | 5                                  |
| Edo       | 12                          | 1                         | 0                            | 0                          | 1               | 0             | 11                       | 0                                  |
| Oyo       | 11                          | 0                         | 0                            | 0                          | 0               | 0             | 11                       | 1                                  |
| Bauchi    | 8                           | 2                         | 0                            | 0                          | 0               | 0             | 8                        | 0                                  |
| Akwa Ibom | 5                           | 0                         | 0                            | 0                          | 0               | 0             | 5                        | 7                                  |
| Kaduna    | 5                           | 0                         | 0                            | 0                          | 0               | 0             | 5                        | 3                                  |
| Ogun      | 4                           | 0                         | 2                            | 0                          | 0               | 0             | 2                        | 8                                  |
| Ekiti     | 2                           | 0                         | 1                            | 0                          | 0               | 0             | 1                        | 7                                  |
| Enugu     | 2                           | 0                         | 0                            | 0                          | 0               | 0             | 2                        | 12                                 |
| Rivers    | 2                           | 0                         | 1                            | 0                          | 0               | 0             | 1                        | 2                                  |
| Kwara     | 2                           | 0                         | 0                            | 0                          | 0               | 0             | 2                        | 2                                  |
| Benue     | 1                           | 0                         | 0                            | 0                          | 0               | 0             | 1                        | 11                                 |
| Ondo      | 1                           | 0                         | 0                            | 0                          | 0               | 0             | 1                        | 5                                  |
| Delta     | 1                           | 0                         | 0                            | 0                          | 0               | 0             | 1                        | 1                                  |
| Katsina   | 1                           | 0                         | 0                            | 0                          | 1               | 0             | 0                        | 1                                  |
| Total     | 276                         | 22                        | 44                           | 0                          | 6               | 0             | 226                      |                                    |

## **SELECTED CHARTS**



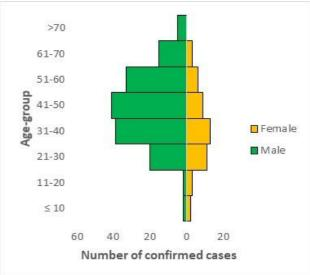


Fig. 3: Daily Epi-Curve of Confirmed Cases (wk9 - wk 15)

Fig. 4: Age-Sex distribution of Confirmed Cases (wk9 – wk15)

# **MAJOR RESPONSE ACTIVITIES**

ON FEBRUARY 28<sup>th</sup> 2020, A multi-sectoral Emergency Operations Centre (EOC) was activated at Level 3 – the highest emergency response level in Nigeria. This is led by NCDC.

- Daily laboratory testing capacity has been increased to 1500 a day
- Deployment of COVID-19 starter packs to all tertiary institutions and Federal Medical Centres
- Fully set up expanded laboratory network for COVID-19 across the 6 geopolitical zones with 9 laboratories activated (NRL, DRL, IDH, LUTH, NIMR, ACEGID, UCH, ISTH and FETHA)
- Deployment of Rapid Response Team (RRT) to support response in all states with confirmed case(s).
   Currently 19 RRTs deployed
- All education materials can be found via www.covid19.ncdc.gov.ng