



### **Nigeria Centre for Disease Control**

Protecting the health of Nigerians

www.ncdc.gov.ng

PLOT 801 EBITU UKIWE STREET, JABI ABUJA, NIGERIA. **TOLL FREE CALL**: 0800-970000-10. **Email**: info@ncdc.gov.ng



# **Lassa fever Situation Report**

Epi Week 16: 13 - 19 April 2020

# **Key Points**

Table 1: Summary of current week (16), cumulative from Epi week 01–16, 2020 and comparison with previous year (2019)

Reporting Period	Suspected cases	Confirmed cases	Probable cases	Deaths (Confirmed cases)	Case Fatality Ratio (CFR)	States and LGAs affected (Confirmed cases)		
Current week (week 16)	89	6	0	0	0.0%	State(s): 3 LGA(s): 3		
2020 Cumulative (week 1-16)	4475	979	14	188	19.2%	State(s): 27 LGA(s): 127		
2019 Cumulative (week 1-16)	2289	546	15	123	22.5%	State(s): 21 LGA(s): 81		

## **Highlights**

- In week 16, the number of new confirmed cases decreased from 10 cases in week 15, 2020 to 6 cases. These were reported from 3 States (Ondo, Gombe and Taraba) (Table 3).
- Cumulatively from week 1 to week 16, 2020, 188 deaths have been reported with a case fatality rate (CFR) of 19.2% which is lower than the CFR for the same period in 2019 (22.5%).
- In total for 2020, 27 States have recorded at least one confirmed case across 127 Local Government Areas (Figure 2 and 3).
- Of all confirmed cases, 73% are from Edo (33%), Ondo (32%) and Ebonyi (7%) States.
- The predominant age-group affected is 21-30 years (Range: <1 to 78 years, Median Age: 33 years). The male to female ratio for confirmed cases is 1:1.2 (Figure 4).
- The number of suspected cases has significantly increased compared to that reported for the same period in 2019.
- No new Healthcare worker was affected in the reporting week 16.

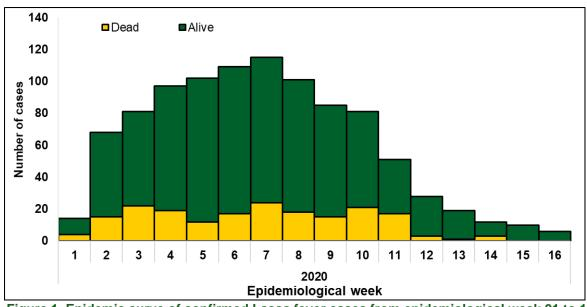


Figure 1. Epidemic curve of confirmed Lassa fever cases from epidemiological week 01 to 16, 2020

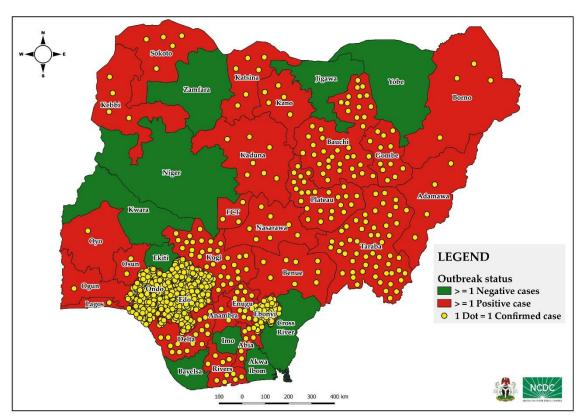


Figure 2. Confirmed Lassa fever cases by States in Nigeria, week 01-16, 2020

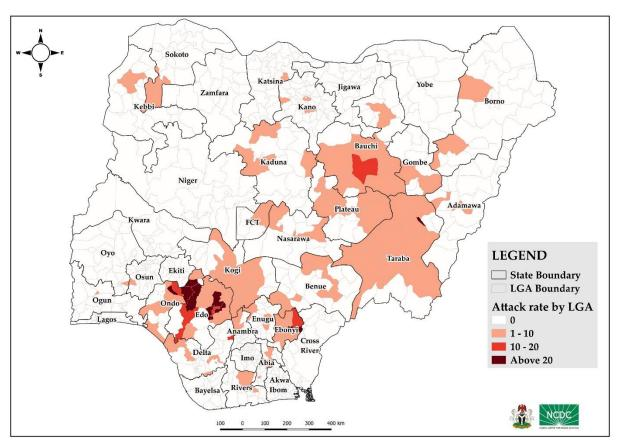


Figure 3. Confirmed Lassa fever rate per 100,000 population for LGAs in Nigeria, week 01-16, 2020

Table 2: Key indicators for current week 2020 and trend compared to previous week, Nigeria


Indicator	Number for current week	Trend from previous week	Cumulative number for 2020	
Probable cases	0	←→	14	
Health Care Worker affected	0	←→	37	
Cases undergoing treatment in Treatment centres	6	1004		
Contact tracing	•			
Cumulative contact listed	24	<b>↓</b>	9625	
Contacts under follow up	275	Ţ	275	
Contacts completed follow up	326	<b>↓</b>	9290	
Symptomatic contacts	0	←→	168	
Positive contacts	0	←→	53	
Contacts lost to follow up	0	←→	7	

Increase
Decrease
No difference

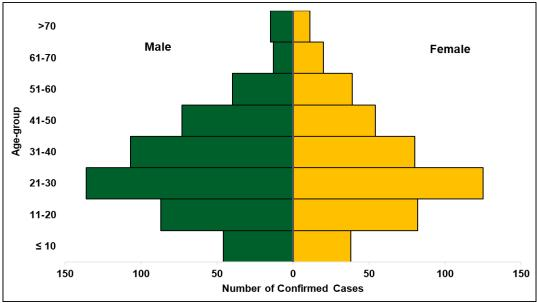
Table 3. Weekly and Cumulative number of suspected and confirmed cases for 2020

Epi **Week: 13 2020** 

			Curr	ent we	ek: (Week	16)	)		Cumulat	ive (Wee	k1-	16)
	States	Cases				Deaths					Deaths	
		Suspected	Confirmed	Trend	Probable H	CW <sup>:</sup>	(Confirmed Cases)	Suspected	Confirmed	Probable	HCW <sup>5</sup>	(Confirmed Cases)
1	Abia							50	5			2
2	Adamawa							17	4			1
3	Akwa Ibom							11				
4	Anambra							26	2			1
5	Bauchi	6						309	43	3	7	18
6	Bayelsa							5				
7	Benue							32	8		1	3
8	Borno							30	4		1	1
9	Cross River							12				
10	Delta	3						105	16		3	3
11	Ebonyi	4						256	73		1	16
12	Edo	38		<b>V</b>				1728	320	1	10	39
13	Ekiti							14				
14	Enugu	1						53	10			2
15	FCT	2						68	3			2
16	Gombe	3	2	<b>A</b>				44	9	1	1	2
17	Imo							18				
18	Jigawa							26			1	
19	Kaduna	5						126	7	2	1	5
20	Kano							13	5	2	3	1
21	Katsina	1						46	6	1	1	2
22	Kebbi							29	4			2
23	Kogi							102	35	1		8
24	Lagos	2						31	1			
	Nasarawa	1		▼				44	8			3
26	Niger							9				
	Ogun	2						36	1			
	Ondo	16	3	<b>A</b>				861	313	1	6	44
	Osun							30				
	Оуо							12				
	Plateau			▼				119				6
	Rivers							20				3
	Sokoto							23				3
	state											
	Taraba	5	1	<b>A</b>				134	56	2	1	21
	Yobe							5				
	Zamfara							18				
	Total	89	6	▼	0	0	0	4462	979	14	37	188



#### **Lassa Fever Situation Report**



Epi Week: 13 2020

Figure 4. Age and sex pyramid showing number of confirmed Lassa fever cases for 2020

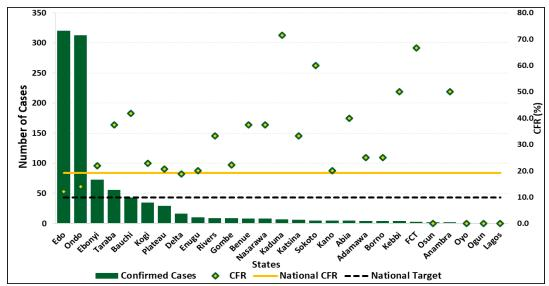


Figure 5: Number of confirmed cases with case fatality rate (CFR) by state, week 01-16, 2020

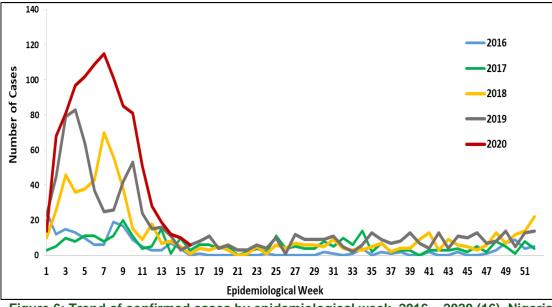


Figure 6: Trend of confirmed cases by epidemiological week, 2016 - 2020 (16), Nigeria

## Response activities

• The National Emergency Operations Centre (EOC) has been activated to coordinate response activities across states. States with confirmed cases have activated state-level EOCs.

Epi **Week: 13 2020** 

- National Rapid Response Teams have been deployed from NCDC to support response activities in ten States
- Surge staff (Doctors, Nurses, Laboratorians and Hygienist) deployed to ISTH and FMC Owo
- State Public Health Emergency Operations Centre activated in affected States
- The five molecular laboratories for Lassa fever testing in the NCDC network are working full
  capacity to ensure that all samples are tested and results provided within the shortest turnaround
  time
- NCDC is working to support every state in Nigeria to identify one treatment centre, while supporting existing ones with care, treatment and IPC commodities
- Risk communications and community engagement activities have been scaled up across states using television, radio, print, social media and other strategies
- Implementation of Lassa fever Environmental response campaign in high burden states by Federal Ministry of Environment

## Notes on this report

#### **Data Source**

Information for this disease was case based data retrieved from the National Lassa fever Emergency Operations Centre.

#### Case definitions

- Suspected case: any individual presenting with one or more of the following: malaise, fever, headache, sore throat, cough, nausea, vomiting, diarrhoea, myalgia, chest pain, hearing loss and either a. History of contact with excreta or urine of rodents b. History of contact with a probable or confirmed Lassa fever case within a period of 21 days of onset of symptoms OR Any person with inexplicable bleeding/hemorrhagia.
- **Confirmed case**: any suspected case with laboratory confirmation (positive IgM antibody, PCR or virus isolation)
- Probable case: any suspected case (see definition above) who died or absconded without collection of specimen for laboratory testing
- Contact: Anyone who has been exposed to an infected person, or to an infected person's secretions, excretions, or tissues within three weeks of last contact with a confirmed or probable case of Lassa fever
- \*Healthcare workers(HCW) infections may not necessarily be of nosocomial origin, proposed study to differentiate nosocomial healthcare worker infection from community infection

#### Calculations

Case Fatality Rate (CFR) for this disease is reported for confirmed cases only