



www.ncdc.gov.ng

PLOT 800 EBITU UKIWE STREET, JABI ABUJA, NIGERIA. TOLL FREE CALL: 0800-970000-10. E: info@ncdc.gov.ng

SITUATION REPORT

Nigeria Centre For Disease Control (NCDC)

@NCDCgov

TITLE:	NIGERIA MONKEYPOX OUTBREAK REPORT
SERIAL NUMBER:	027
DATE:	November 13, 2018

SUMMARY OF OUTBREAK INDICATORS FOR 2018

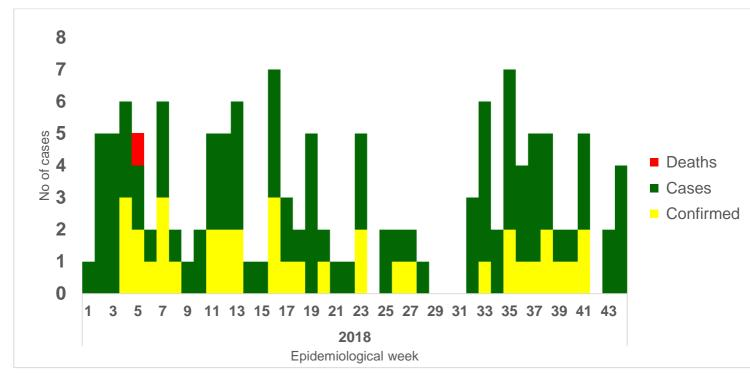
KEY INDICATORS	NUMBERS
New cases reported	29
New confirmed	9
Total number of cases reported in 2018	104
Total confirmed cases in 2018	38
Total deaths in 2018	1
States with at least one Confirmed case (including FCT)	17
Confirmed health worker infection	2
Total confirmed cases from onset of outbreak in September, 2017	126
Total cases reported from onset of outbreak in September, 2017	300

HIGHLIGHTS

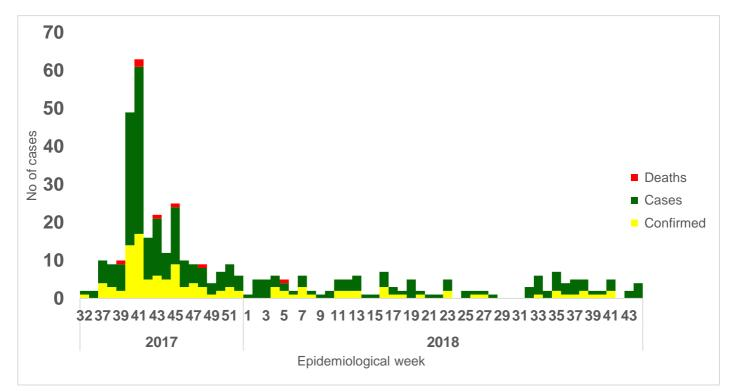
- Nigeria continues to report sporadic cases of monkeypox since the beginning of the outbreak-September 2017
- A total of nine new confirmed cases were recorded in 4 states (Bayelsa 4; Rivers 2; Delta 2; Oyo - 1) out of twenty-nine (29) new cases reported to the NCDC in the last one month
- A total of 104 cases have been reported in 2018 from 19 States (Rivers, Akwa-Ibom, Bayelsa, Cross River, Delta, Ebonyi, Edo, Enugu, Imo, Kebbi, Lagos, Nasarawa, Oyo, Abia, Anambra, Bauchi, Plateau, Adamawa and the FCT)
- Of the 104 cases reported, there are 38 confirmed cases, one probable case and one death
- Rivers state and Bayelsa state in South-south Nigeria remain the most affected states
- Males are more affected with a female to male ratio of 1:3 •
- The most affected age group in confirmed cases is 21-40 years (Median Age = 31). •
- Since the beginning of the outbreak in September 2017, 126 confirmed cases, four probable ٠ cases and seven deaths have been recorded
- Genetic sequencing suggests multiple sources of introduction of monkeypox virus into the human population with some evidence of human to human transmission
- Ongoing analysis of findings from monkeypox animal surveillance activities



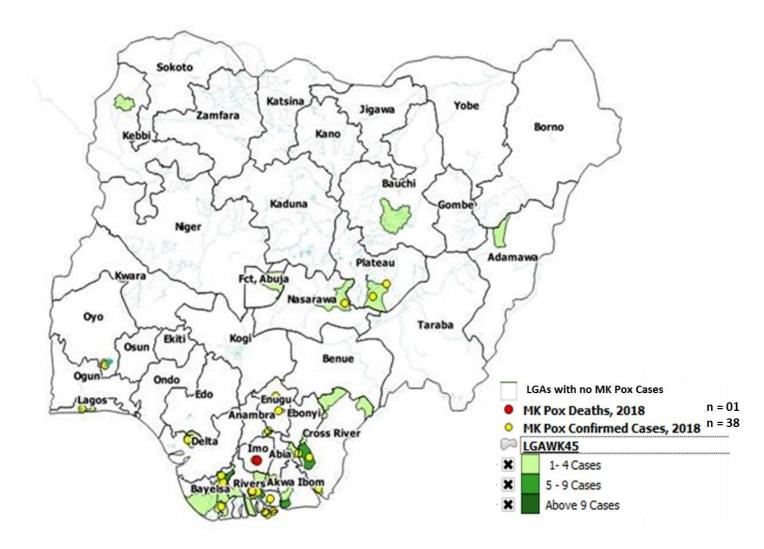




Nigeria monkeypox cases distribution by Epi week, weeks 1-45, 2018



Nigeria monkeypox cases distribution; September 2017- 13 November, 2018



Map of Nigeria showing distribution of 2018 monkeypox cases as at 13 November

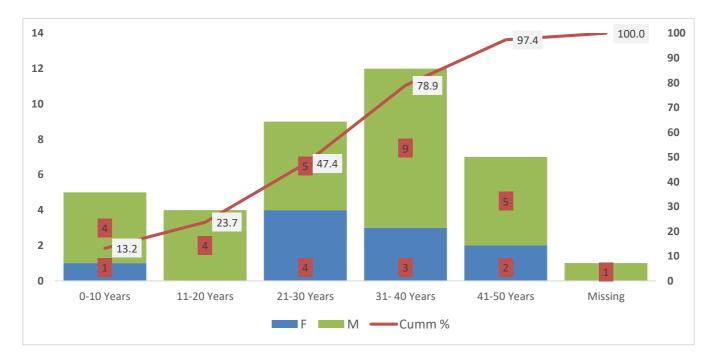


Chart showing Age-Sex distribution of Nigeria confirmed monkeypox cases, 2018

Table1: Monkeypox case distribution by state 2018

State	No of Cases	Confirmed	Deaths
Rivers	37	11	0
Bayelsa	10	7	0
Delta	7	4	0
Оуо	4	3	0
Abia	2	2	0
Cross River	15	2	0
Enugu	2	2	0
Imo	2	2	1
Plateau	2	2	0
Anambra	2	1	0
Lagos	3	1	0
Nasarawa	1	1	0
Adamawa	3	0	0
Akwa Ibom	9	0	0
Bauchi	1	0	0
Ebonyi	1	0	0
Edo	1	0	0
FCT	1	0	0
Kebbi	1	0	0
Total	104	38	1

RESPONSE ACTIVITIES

Coordination:

- NCDC in collaboration with partners continues to coordinate monkeypox control activities in the affected states
- Long term national Monkeypox control strategy is being developed

Surveillance

- Enhanced surveillance is ongoing in States
- Animal surveillance to be conducted in other affected states before the end of the year

Laboratory

- Courier service for specimen transportation from all States to the National Reference Laboratory in place and functional
- NCDC is working with partners to ensure sustainable capacity for laboratory testing

Case Management

. Suspected and confirmed cases are managed in designated health facilities in affected States using the National guidelines







Planned activities

- Regional monkeypox training to be cascaded to other affected regions
- Long term National Monkeypox Control strategic meeting





