

Nigeria Centre for Disease Control and Prevention

Protecting the health of Nigerians

Epi **Week: 39, 2023**

www.ncdc.gov.ng

PLOT 801 EBITU UKIWE STREET, JABI ABUJA, NIGERIA. **TOLL FREE CALL**: 6232. **Email**: info@ncdc.gov.ng

@NCDCgov

Cholera Situation Report

MONTHLY EPIDEMIOLOGICAL REPORT 09

Epidemiological week 35-39: (28 August 2023 - 01 October 2023)

Key Points

Table 1: Current Epi-summary for week 39, 2023

Suspected	Deaths (Suspected cases)	Case Fatality	States	LGAs
Cases		Ratio (%)	Reporting Cases	Reporting cases
3	0	0.0%	3	3

Table 2: Cumulative suspected cases (Epi week 1 - 39, 2023)

Suspected	Deaths	Case Fatality	States	LGAs
Cases	(Suspected cases)	Ratio (%)	Reporting Cases	Reporting cases
3276	102	3.1%	27	143

Months	Epi- Weeks	Suspected Cases	Deaths (Suspected cases)	Case Fatality Ratio (%)	States Reporting Cases	LGAs Reporting cases
January	1 - 4	572	21	3.7%	14	44
February	5 - 9	1097	31	2.8%	14	54
March	10 - 13	320	2	0.6%	14	41
April	14 - 17	159	6	3.7%	10	29
May	18 - 21	180	2	1.1%	11	26
June	22 - 26	240	8	3.3%	13	29
July	27 - 30	184	12	6.5%	12	35
August	31 - 34	205	10	4.8%	8	22
September	35 - 39	319	10	3.1%	12	30

Table 3: Summary of monthly reported cases (Epi week 1 - 39, 2023)

	Week	Week	
	1	39	
Summary	2022	2023	% Change
Suspected Cases	15,819	3,276	-79%
Deaths	448	102	-77%
CFR	2.8%	3.1%	10%

Epi **Week: 39, 2023**

Table 4: Comparison of cumulative cases as at week 39, 2022 and 2023

Week 39 Highlight

- 3 new cases were reported, 0 deaths with CFR = 0.0%
- 3 States Kano (1), Ogun (1) and Oyo (1) reported cases of Cholera within the Epidemiological week

In the reporting month,

- States have reported 319 suspected cases of Cholera, Zamfara (125), Ogun (65), Adamawa (38), Bayelsa (29), Niger (25), Oyo (11), Jigawa (10), Kebbi (10), Kano (2) and both Rivers, Bauchi and Borno reported (1) case each
- 10 Deaths were recorded with CFR = 3.1%
- 27 Rapid Diagnostic Tests (RDT) were conducted with 16 positive results (Zamfara 14 and Ogun 2)
- 9 stool culture tests were conducted with 2 positive results (Adamawa 2)
- National multi-sectoral Cholera TWG continues to monitor response across states

Cumulative Epi-Summary for 2023

- As of 1st October 2023, a total of 3,276 suspected cases including 102 deaths (CFR 3.1%)
 have been reported from 27 states
- Of the suspected cases since the beginning of the year, age groups <5 years are mostly affected, followed by the age groups 5 14 years in aggregate of both males and females
- Of all suspected cases, 51% are males and 49% are females
- Zamfara (907 cases) accounts for 28% of all suspected cases in the country of the 27 States that have reported cases of cholera
- Obubra LGA (515 cases) in Cross River State accounts for 16% of all suspected cases reported in the country
- Other States; Cross River (718 cases), Bayelsa (341 cases), Katsina (302 cases), Ebonyi (227 cases), Niger (161 cases) and Abia (149 cases) account for 58% of the suspected cases this year
- Comparatively, suspected cases of Cholera in the current year have decreased by 79% compared to what was reported as at Epi-week 39 in 2022. Likewise, cumulative deaths recorded have decreased by 77% in 2023

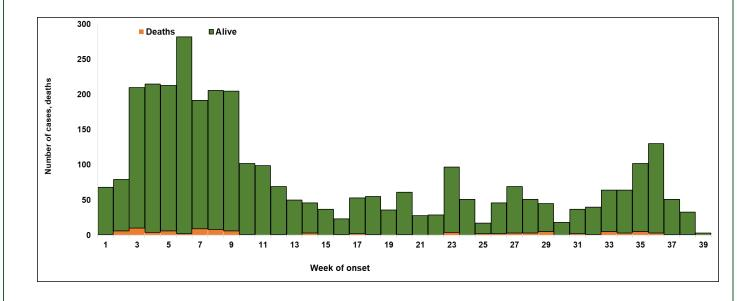


Figure 1: National Epidemic curve of weekly reported Cholera cases, week 1 to week 39, 2023

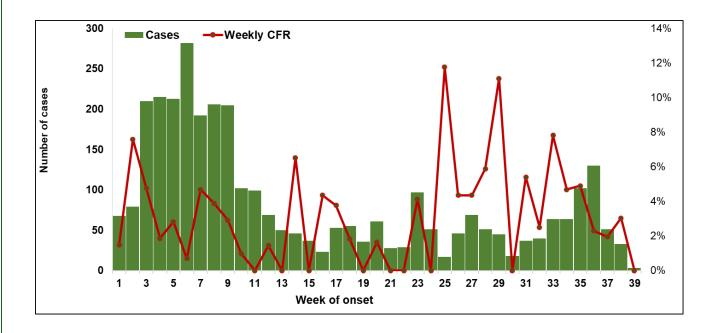


Figure 5: Trends in Case Fatality Ratio (CFR), Epi weeks 1 - 34, 2023, Nigeria

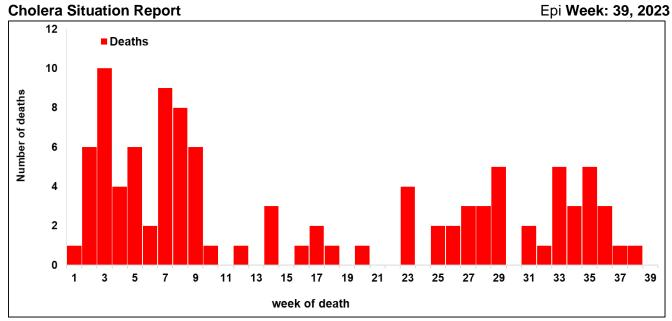


Figure 6: Trends in deaths, weeks 1 - 39, 2023, Nigeria

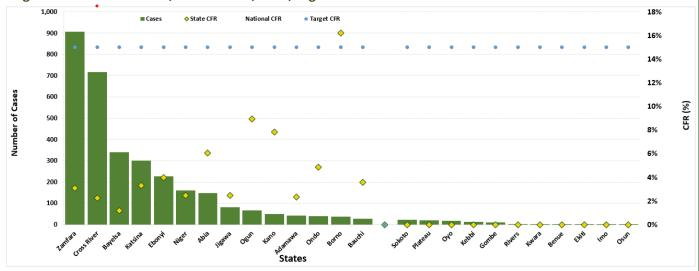


Figure 7: States' Cholera cases by Case fatality ratio (CFR) Epi-weeks 1 - 39, 2023

Table 4: Top 10 states in cumulative cases

No	State	Cases	Percent of cumulative cases	Cumulative % of total cases
1	Zamfara	907	28%	28%
2	Cross River	718	22%	50%
3	Bayelsa	341	10%	60%
4	Katsina	302	9%	69%
5	Ebonyi	227	7%	76%
6	Niger	161	5%	81%
7	Abia	149	5%	86%
8	Jigawa	81	2%	84%
9	Ogun	67	2%	90%
10	Kano	51	2%	92%
Total		3004	92%	

Table 5: Top 15 Local Government Areas (LGAs) in cumulative cases

No	LGA	State	Cases	% of cumulative cases	Cumulative %
		Cross			
1	Obubra	River	515	16%	16%
2	Gusau	Zamfara	365	11%	27%
3	Bungudu	Zamfara	192	6%	33%
4	Ikwo	Ebonyi	146	4%	37%
5	Southern Ijaw	Bayelsa	92	3%	40%
		Cross			
6	Abi	River	80	2%	42%
7	Yenagoa	Benue	77	2%	45%
8	Umuahia North	Abia	72	2%	45%
9	Ijebu North	Ondo	66	2%	49%
10	Talata Mafara	Zamfara	65	2%	51%
11	Mokwa	Niger	62	2%	53%
12	Bakura	Zamfara	58	2%	55%
13	Maradun	Zamfara	53	2%	56%
14	Nembe	Bayelsa	50	2%	58%
15	Anka	Zamfara	46	1%	59%
Total			1939	59%	

Epi Week: 39, 2023

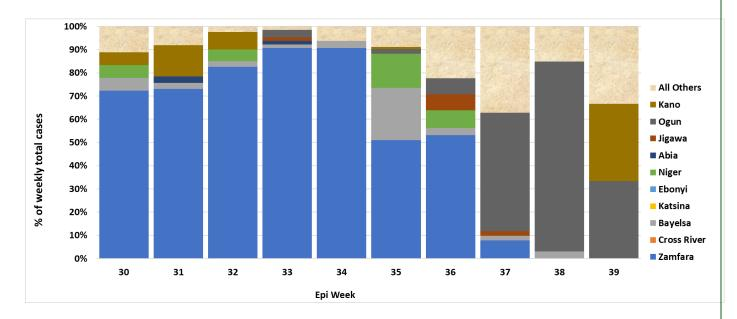


Figure 8: Proportion contribution of suspected cases by states in recent 10 epidemiologic week

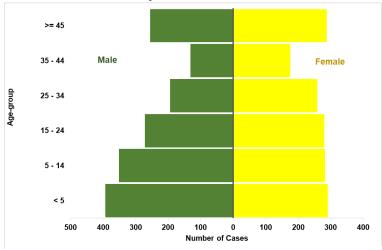


Figure 9. Age-Sex Pyramid for cumulative Cholera Cases, week 1-39, 2022: N=3,273

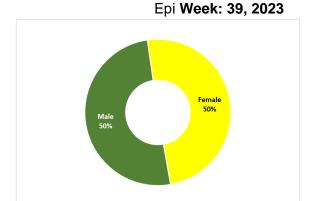


Figure 10. Sex disaggregation for cumulative Cholera cases, week 1-39 , 2022: N=3,273

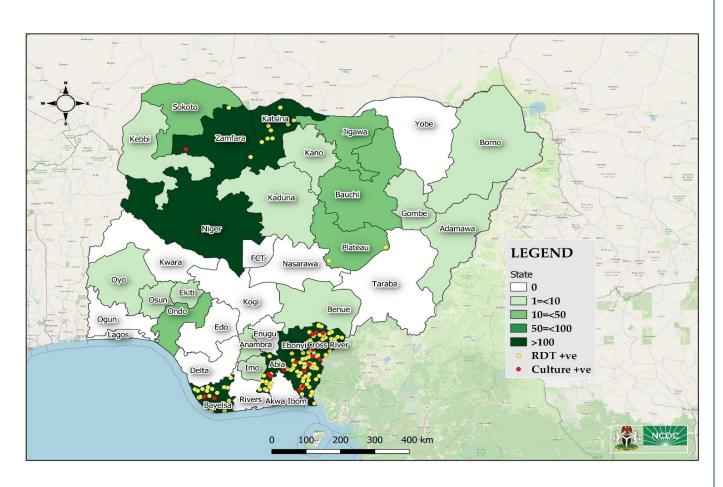


Fig. 11: Map of Nigeria showing states with RDT + Culture and suspected cases, weeks 1 - 39, 2023

Table 6. Summary table for Weekly & Cumulative number of Cholera Cases, for 2023

States			Current week: (Week 39)			Cumi	Cumulative (Week 1 - 39)					
Reporting	State outbreak	Cases Deaths		Tests					Test	Tests		
cases in 2023		Cases	% change	Deaths	% change	RDT (%Pos)	Culture (%pos)	Cases	Deaths	CFR	RDT (%Pos)	Culture (%pos)
1 Abia								149	9	6.0%	55 (24%)	17 (24%
2 Adamawa	Active		▼ 100%					43	1	2.3%		10 (30%
3 Anambra								1	-	0.0%		
4 Bauchi								28	1	3.6%		4 (0%)
5 Bayelsa	Active		▼ 100%					341	4	1.2%	118 (19%)	27 (7%
6 Benue								2	-	0.0%		2 (0%)
7 Borno								37	6	16.2%		16 (50%
8 Cross River								718	16	2.2%	227 (34%)	63 (19%
9 Ebonyi								227	9	4.0%	5 (0%)	
0 Ekiti								1	-	0.0%		1 (0%)
11 Gombe								10	-	0.0%		3 (33%
2 Imo								1	-	0.0%		1 (0%)
13 Jigawa	Active							81	2	2.5%	1 (0%)	38 (0%
4 Kaduna	#N/A							27	-	0.0%	(/	5 (0%)
15 Kano	Active	1	1 00%					51	4	7.8%		- (
6 Katsina								302	10	3.3%	33 (30%)	44 (0%
7 Kebbi								12	-	0.0%	1 (0%)	2 (0%
8 Kwara								2	-	0.0%	1 (0/0)	2 (070)
9 Niger								161	4	2.5%		64 (0%
Ogun	Active	1	▼ 96%		▼ 100%			67	6	9.0%	4 (50%)	2 (0%)
1 Ondo	710070	_	* 50%		1 100/0			41	2	4.9%	11 (0%)	8 (0%)
2 Osun								1	-	0.0%	11 (070)	8 (070
3 Oyo	Active	1						19	-	0.0%		5 (0%)
4 Plateau	Active	1						21		0.0%	1 (100%)	1 (100%
5 Rivers	Active		▼ 100%					4	-	0.0%	1 (100%)	1 (100%)
6 Sokoto	Active		¥ 100%					22		0.0%		13 (0%)
7 Zamfara	Active							907	- 28	3.1%	102 (59%)	59 (29%
Zailliala	Active							907	20	5.1%	102 (35%)	39 (29/
National	8	3	3 ▼ 91%	0	▼ 100%			3,276	102	3.1	% 558 (33%)	386 (

Epi Week: 39, 2023

Table 7: Response activities

Pillar	Activities to date	Next steps
Coordination	Response is being coordinated by the national multi-sectoral TWG hosted at NCDC, in collaboration with Federal Ministry of Health (FMOH), Federal Ministry of Water Resources (FMWR), Federal Ministry of Environment (FMEnvrt), National Primary Health Care Development Agency (NPHCDA) and Development Partners	 The national multi-sectoral TWG will continue to coordinate the national response Continue sub-national level preparedness and response support Ongoing review of National Cholera Plan
Surveillance	 Ongoing surveillance in all states through the routine Integrated Disease Surveillance and Response (IDSR) and Event Based Surveillance (EBS) Providing offsite/onsite support to states and follow up for daily reporting and progress with response activities 	 Continue data collation and harmonisation Ongoing cholera surveillance evaluation across states
Case Management & IPC	 Provided technical support and response commodities to affected states Finalization workshop held on cholera case management guideline, treatment protocol and SOP harmonization 	 Continue providing technical support on case management and IPC to states Continue training of Health Care Workers (HCW) on management of cholera Continuous follow up with states for updates and support
Laboratory	Supported ongoing testing across state-level laboratories at NCDC National Reference Laboratory (NRL), Abuja and CPHL Yaba-Lagos	 Ongoing sub-national level training of Laboratory Scientists on sample collection and analysis Ongoing finalization of cholera diagnostics guidelines and SOP
WASH	 Hygiene promotion, provision of safe water, water chlorination, household disinfection and sensitisation on dangers of open defecation ongoing in high-risk communities by WASH sector partners and Community Health Volunteers in the affected states Continuous construction of sanitation and hygiene facilities with boreholes in cholera hotspots Conducted WASH Sector review workshop 	Continue distribution of hygiene kits to affected states
Logistics	Essential response commodities are being distributed to all cholera affected states	Continue supporting affected states with

Epi **Week: 39, 2023**

Cholera Situation Re	Cholera Situation Report				
		essential response commodities			
Vaccination (led by NPHCDA)	 Epidemiological trend is being monitored to guide ICG request for planned vaccination campaigns 	Continue monitoring epidemiological trend to guide ICG request for planned vaccination campaigns			
Risk communication	 Cholera jingles are being aired in English and local languages Community social mobilisation, media interviews, distribution of Information, Education and Communication (IEC) materials and awareness campaigns ongoing in affected communities Cholera advisory developed and circulated 	 Continue airing of cholera jingles and distribution of IEC materials Continue media engagement meetings and training of journalist, other media professionals Continued follow-up with states for update on risk communication 			
State Response	Multi-sectoral State-level Emergency Operation Centres (EOCs) activated in Cross River, Zamfara, Adamawa, Bayelsa and Ogun States	Continue supporting state response activities			

Challenges

- Difficulty in accessing some communities due to security concerns
- Open defecation in affected communities
- · Lack of potable drinking water in some rural areas and urban slums
- Poor hygiene practice in most cholera affected communities
- Inadequate health facility infrastructure and cholera commodities for management of patients (Ringer's lactate and ORS)
- Inadequate trained personnel in states for case management
- Poor and inconsistent reporting from states

Next Steps

- Continue training on cholera surveillance, hotspot mapping and develop state level preparedness and response plans
- Maintain communication with and support to states for data reporting and response
- Continue advocacy to State Governments to increase funding in WASH infrastructure
- Continue distributing response commodities across states
- Build capacity for sample collection, transportation and laboratory diagnosis
- Continue cholera surveillance evaluation across states
- Scale up risk communications
- Continue review of the National Cholera Plan

Notes on this report

Data Source

Information for this disease was from routine case-based data and outbreak line-lists retrieved by the National Cholera Technical Working Group

Epi Week: 39, 2023

Case definitions

Suspected Case:

- ➤ Any patient aged ≥2 years with acute watery diarrhoea and severe dehydration or dying from acute watery diarrhoea with or without vomiting.
- In areas where a Cholera outbreak is declared, any person presenting with or dying from acute watery diarrhoea with or without vomiting.

Confirmed Case: A suspected case in which Vibrio cholerae O1 or O139 has been isolated in the stool by culture.

Erratum

- A backlog of suspected cases from epi week 27 30 (94) was added
- A backlog of deaths in suspected cases from epi week 27 30 (7) was added

DATA AS REPORTED AND ACCURATE BY NCDC AS AT MIDNIGHT 1st OCTOBER 2023