Epi Week: 9 2021

Lassa Fever Situation Report





Nigeria Centre for Disease Control

Protecting the health of Nigerians

www.ncdc.gov.ng

PLOT 801 EBITU UKIWE STREET, JABI ABUJA, NIGERIA. TOLL FREE CALL: 0800-970000-10. Email: info@ncdc.gov.ng

@NCDCgov

# Lassa fever Situation Report

Epi Week 9: 1 – 7 March 2021

# **Key Points**

Table 1: Summary of current week (9), cumulative from Epi week 01–09, 2021 and comparison with previous year (2020)

Reporting Period			Probable cases	Deaths (Confirmed cases)	Case Fatality Ratio (CFR)	States and LGAs affected (Confirmed cases)
Current week (week 9)	107	25	0	1	4.0%	State(s): 6 LGA(s): 12
2021 Cumulative (week 1-9)	1066	161	2	32	19.9%	State(s): 12 LGA(s): 45
2020 Cumulative (week 1-9)	3054	775	9	132	17.0%	State(s): 27 LGA(s): 118

## Highlights

- In week 9, the number of new confirmed cases decreased from 34 in week 8, 2021 to 25 cases. These were reported from 6 States (Edo, Ondo, Ebonyi, Taraba, Kaduna and Benue) (Table 3)
- Cumulatively from week 1 to week 9, 2021, 32 deaths have been reported with a case fatality rate (CFR) of 19.9% which is higher than the CFR for the same period in 2020 (17.0%)
- In total for 2021, 12 States have recorded at least one confirmed case across 45 Local Government Areas (Figure 2 and 3)
- Of all confirmed cases, 79% are from Edo (45%), Ondo (24%) and Taraba (10%) States.
- The predominant age-group affected is 21-30 years (Range: <1 to 70 years, Median Age: 30 years). The male to female ratio for confirmed cases is 1:0.8 (Figure 4)
- The number of suspected cases has decreased compared to that reported for the same period in 2020
- Two (2) new Healthcare worker were affected in the reporting week 9
- National Lassa fever multi-partner, multi-sectoral Technical Working Group (TWG) continues to coordinate the response activities at all levels



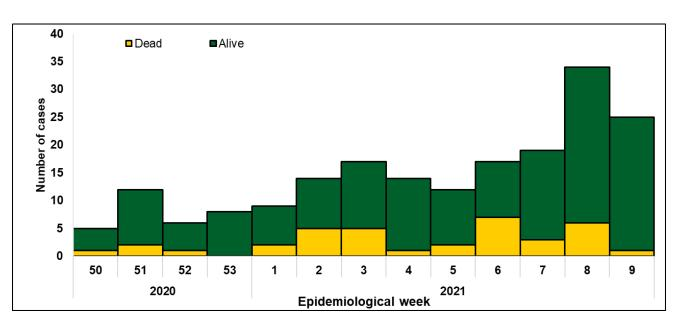


Figure 1. Epidemic curve of confirmed Lassa fever cases epidemiological week 09, 2021

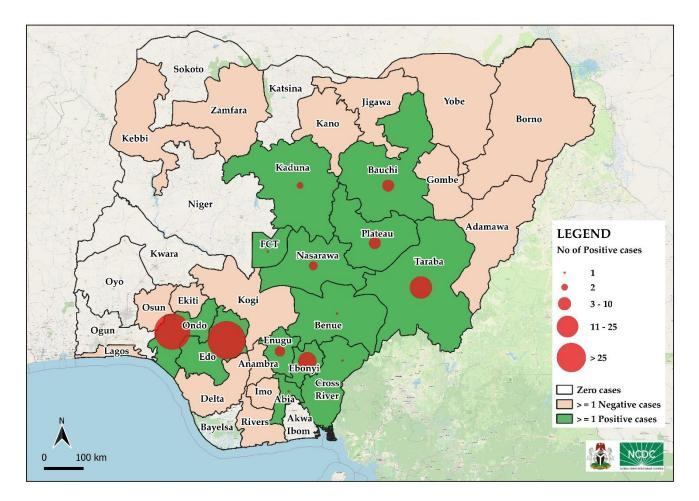


Figure 2. Confirmed Lassa fever cases by States in Nigeria, week 09, 2021

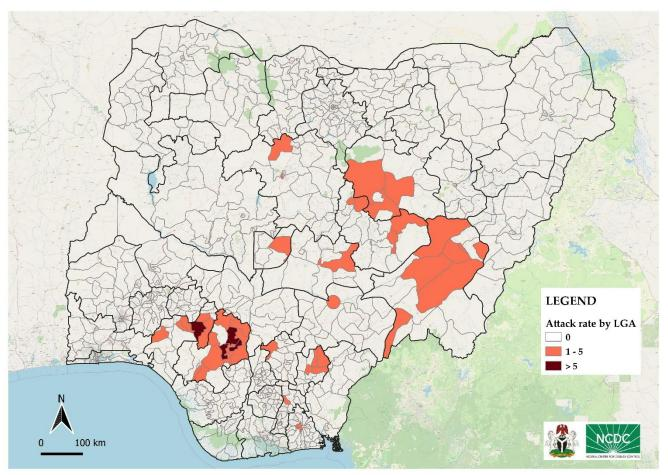


Figure 3. Confirmed Lassa fever rate per 100,000 population for LGAs in Nigeria, week 09, 2021

Indicator	Number for current week	Trend from previous week	Cumulative number for 2020
Probable cases	0	$\leftarrow \rightarrow$	2
Health Care Worker affected	2	Ŷ	4
Cases undergoing treatment in Treatment centres	24	Ļ	145
Contact tracing			
Cumulative contact listed	15	$\downarrow$	971
Contacts under follow up	451	Ŷ	451
Contacts completed follow up	0	Ļ	520
Symptomatic contacts	0	$\leftarrow \rightarrow$	0
Positive contacts	0	$\leftrightarrow \rightarrow$	0
Contacts lost to follow up	0	$\leftrightarrow \rightarrow$	0

Table 2: Key indicators for current week 2021 and trend con	npared to previous week. Nigeria
Tuble 2. Rey maloators for ourrent week 2021 and trend oon	inpulse to previous week, higena

Key


Increase Decrease No difference

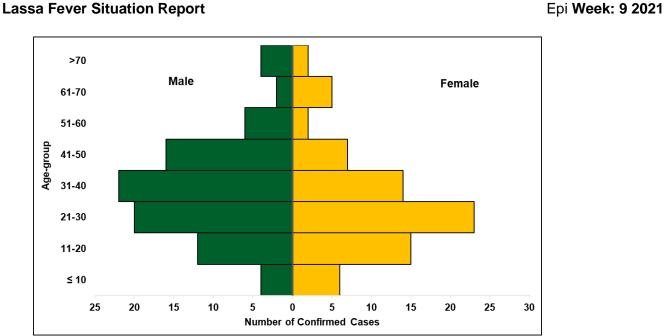
## Lassa Fever Situation Report

### Epi Week: 9 2021

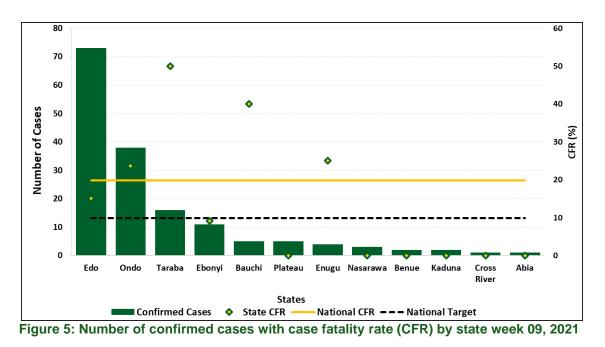
## Table 3. Weekly and Cumulative number of suspected and confirmed cases for 2021

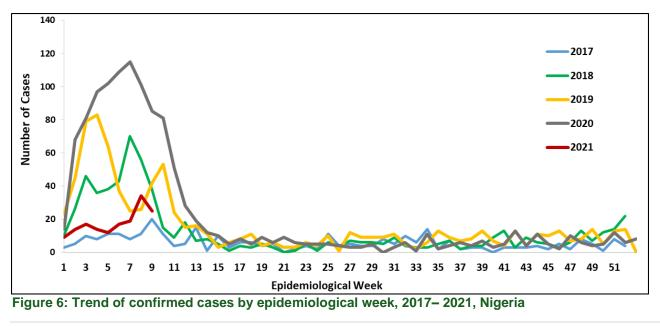
			Cur	rent we	ek: (Week 9 )	)	Cumulative (Week 1 - 9 )			
	States	Cases		Deaths		Cases		Deaths		
	States	Suspected	Confirmed	Trend	Probable HCW	(Confirmed Cases)	Suspected	Confirmed	Probable HC	W (Confirmed Cases)
1	Edo	58	13			1	660	73		11
2	Ondo	20	6		2		183	38		2 9
3	Taraba	5	2	▼			43	16	1	1 8
4	Ebonyi	11	2	▼			64	11		1
5	Bauchi			▼			25	5		2
6	Plateau			▼			10	5		
7	Enugu	1		▼			5	4	1	1 1
8	Nasarawa						4	3		
9	Benue	1	1				6	2		
10	Kaduna	2	1				4	2		
11	Cross River			▼			3	1		
12	Abia			▼			4	1		
13	Rivers	3					3			
14	Zamfara						1			
15	Jigawa						6			
	Adamawa						4			
17	Gombe						2			
18	Lagos	2					4			
	Kano						1			
	Kogi						3			
	Ekiti						1			
	Yobe						2			
	FCT	1					3			
	Imo						1			
	Kebbi						1			
	Borno						5			
	Anambra	2					5			
	Delta	1					11			
	Osun						2			
	Total	107	25	•	0 2	1	1066	161	2	4 32











5|Page

## **Response activities**

- Conducted 2021 Lassa fever high burden States preparedness/response engagement meeting
- · Lassa fever alert letters sent to States
- The National Emergency Operations Centre alert mode activated 2021 for effective multisectoral, multi-disciplinary coordination of Lassa fever response
- State Public Health Emergency Operations Centre activated in affected States
- The five Lassa fever molecular laboratories in the NCDC network are working full capacity to ensure that all samples are tested and results provided within the shortest turnaround time
- · Confirmed cases are treated at identified treatment centres across the states
- Dissemination of reviewed case management and safe burial practices guidelines
- Risk communications and community engagement activities have been scaled up across states using television, radio, print, social media and other strategies
- Implementation of Lassa fever Environmental response campaign in high burden states by Federal Ministry of Environment

## Notes on this report

#### Data Source

Information for this disease was case based data retrieved from the National Lassa fever Emergency Operations Centre.

#### Case definitions

- **Suspected case**: any individual presenting with one or more of the following: malaise, fever, headache, sore throat, cough, nausea, vomiting, diarrhoea, myalgia, chest pain, hearing loss and either a. History of contact with excreta or urine of rodents b. History of contact with a probable or confirmed Lassa fever case within a period of 21 days of onset of symptoms OR Any person with inexplicable bleeding/hemorrhagia.
- Confirmed case: any suspected case with laboratory confirmation (positive IgM antibody, PCR or virus isolation)
- Probable case: any suspected case (see definition above) who died or absconded without collection of specimen for laboratory testing
- **Contact:** Anyone who has been exposed to an infected person, or to an infected person's secretions, excretions, or tissues within three weeks of last contact with a confirmed or probable case of Lassa fever

WK-PHRST MARICA COCT

#### Calculations

Case Fatality Rate (CFR) for this disease is reported for confirmed cases only

🕂 giz ...... BNITM

ALMAICRC

📲 🗿 🖓 byłada 🖬 🖬 🚛 😳 🎉 🎆 🏭