



30<sup>th</sup> June, 2017

NIGERIA CENTRE FOR DISEASE CONTROL

## Weekly Epidemiological Report

Main Highlight of the week

# WASH ACTIVITIES TO PREVENT CHOLERA OUTBREAK



The number of suspected cases in the ongoing Cholera outbreak in Kwara state rose to 1,528 (6.5% increase from the last Epi-week) in the Epi-week beginning 26<sup>th</sup> June 2017. Of the 19 samples tested, 13 were laboratory confirmed.

The age-group, 1-5 years, is the most affected with a total of 248 cases, accounting for 17% of affected cases. Total number of deaths recorded so far is 11, with a case fatality rate (CFR) of 0.7%. Number of affected Local Government Areas (LGAs) still remains four, with 52.8% of affected cases reported from Ilorin West LGA of the state.

Since the onset of the outbreak, response activities have been led by the State Government with support from the Nigeria Centre for Disease control (NCDC) and partners. Cholera Treatment Centres have been designated by the State for management of cases. Commodities

such as medicines, intravenous giving sets and fluids have been provided by the NCDC and other partnering agencies and subsequently prepositioned for use at treatment centres.

One key effort to prevent and control an outbreak of Cholera is the practice of Water, Sanitation and Hygiene activities (WASH) in communities. The provision of clean drinking water and practice of sanitation and basic hygiene are essential for the prevention of spread of diseases such as cholera. Many communities face challenges such as poor access to potable water, indiscriminate environmental defecation and poor waste management leading to contamination of water sources.

Water Chlorination involves adding chlorine to public sources of drinking water to kill microbes, thereby making water safe for drinking. It is an intermediate measure used to help prevent the spread of diseases (in this case, Cholera) particularly in communities or regions with shared sources of water. It is a quick means of water disinfection killing microbes within minutes. As a result, a large number of people are able to access clean drinking water within a very short time.

It is important that affected communities in a cholera outbreak are able to understand the importance and impact of WASH activities. Community involvement in pre-outbreak sensitization and mobilization activities such as water chlorination, clearing of refuse and drainages and health education are key steps that should not be overlooked. This helps to create a sense of ownership by the community. It also helps to build trust and fosters collaboration between partner agencies and communities. Carrying out these activities before or during an outbreak helps to enhance surveillance activities, with a view to prompt effective response to outbreaks, with unhindered support and participation of affected communities.

The Nigeria Centre for Disease Control (NCDC) continues to advocate for disease preparedness, as well as effective collaboration among the different levels of Government and also with partner agencies, to foster an all-inclusive approach to preparedness and outbreak response for all epidemic prone diseases and events of public health concern.

As the rains continue, members of the public should ensure proper sanitation and hygiene measures- boil and properly store drinking water, wash your hands always and visit a health facility if you have watery diarrhoea.

In the reporting week ending on the 18<sup>th</sup> June, 2017:

- o There were 338 new cases of Acute Flaccid Paralysis (AFP) reported. None was confirmed as Polio. The last reported case of Polio in Nigeria was in August 2016. Active case search for AFP is being intensified as Nigeria has assiduously reinvigorated its efforts at eradicating Polio.
- 108 suspected cases of Cholera were reported from seven LGAs in three States (Kwara 92, Gombe 12 & Kaduna 4) with 8 Laboratory confirmed cases and no death was recorded.
- There were 41 suspected cases of Cerebrospinal Meningitis (CSM) reported from 20 LGAs in 11 States. Of these, no was laboratory confirmed and one death was recorded.
   Ongoing surveillance for CSM has been intensified in the States.

o There were 579 suspected cases of Measles reported from 35 States. Six were laboratory confirmed and two deaths were recorded.

In the reporting week, Akwa-Ibom State failed send in any report. Timeliness of reporting remains at 82% in both previous and current weeks while completeness increased from 99% in the previous week to 100%. It is very important for all States to ensure timely and complete reporting at all times, especially during an outbreak.

It is important to note that only 24 States sent their reports using the nationally approved IDSR002 template while the following States failed to report using this template: Adamawa, Akwa-Ibom, Benue, Cross-River, Delta, Ebonyi, Edo, Imo, Jigawa, Kebbi, Oyo, Taraba and Yobe States. All States are advised to use the nationally approved IDSR002 template (SOP attached on the template for guidance) and continue to use this template for subsequent reporting.

Summary Table 1 (IDSR Weekly Report as at 23/06/2017)

| Disease  AFP  Polio  Cholera  Lassa Fever  CSM  Measles | Variables       | Week 23 | Wee    | k 24   | Cumulati      | ve Weeks      |
|---|-----------------|---------|--------|--------|---------------|---------------|
| Disease   | variables       | 2017    | 2017   | 2016   | 01 - 24, 2017 | 01 - 24, 2016 |
|   | Cases           | 294     | 338    | 301    | 7,337         | 6098          |
| AFP   | Deaths          | 0       | 0      | 0      | 0             | 0             |
|   | CFR             | 0.00%   | 0.00%  | 0.00%  | 0.00%         | 0.00%         |
| AFP Polio Cholera Lassa Fever CSM                       | WPV Types 1 & 3 | 0       | 0      | 0      | 0             | 0             |
|   | WPV Types 1     | 0       | 0      | 0      | 0             | 0             |
|   | WPV Types 3     | 0       | 0      | 0      | 0             | 0             |
|   | Cases           | 126     | 108    | 29     | 396           | 247           |
| Cholera   | Deaths          | 1       | 0      | 1      | 6             | 2             |
|   | CFR             | 0.79%   | 0.00%  | 3.45%  | 1.52%         | 0.81%         |
| Lassa Fever   | Cases           | 3       | 6      | 0      | 308           | 717           |
|   | Deaths          | 0       | 1      | 0      | 50            | 87            |
|   | CFR             | 0.00%   | 16.67% | 0.00%  | 16.23%        | 12.13%        |
|   | Cases           | 50      | 41     | 3      | 9656          | 504           |
| CSM   | Deaths          | 1       | 1      | 1      | 601           | 27            |
|   | CFR             | 2.00%   | 2.44%  | 33.33% | 6.22%         | 5.36%         |
|   | Cases           | 408     | 579    | 214    | 13,144        | 19567         |
| Measles   | Deaths          | 0       | 2      | 0      | 76            | 83            |
|   | CFR             | 0.00%   | 0.35%  | 0.00%  | 0.58%         | 0.42%         |
|   | Cases           | 0       | 0      | 0      | 0             | 0             |
| <b>Guinea Worm</b>                                      | Deaths          | 0       | 0      | 0      | 0             | 0             |
|   | CFR             | 0.00%   | 0.00%  | 0.00%  | 0.00%         | 0.00%         |

### 1. Lassa fever

Please note that the data reflects the routine reports i.e. all suspected cases including the laboratory positive and negative cases

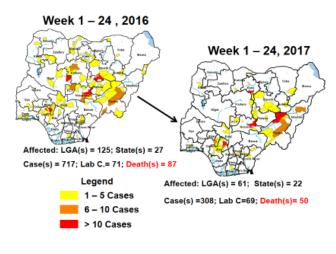
- 1.1. Six suspected cases of Lassa fever with three Laboratory confirmed and one death were reported from four LGAs (Edo, Ondo & Plateau States) in week 24, 2017 compared with zero case at the same period in 2016.
- 1.2. Laboratory results of the six suspected cases were three positives (Edo -2 & Ondo -1) and three pending (Plateau -3).

1.3. Between weeks 1 and 24 (2017), 308 suspected Lassa fever cases with 69 laboratory confirmed cases and 50 deaths (CFR, 16.23%) from 61 LGAs (22 States) were reported compared with 717 suspected cases with 71 laboratory confirmed cases and 87 deaths (CFR, 12.15%) from 125 LGAs (27 States) during the same period in 2016 (Figure 1).

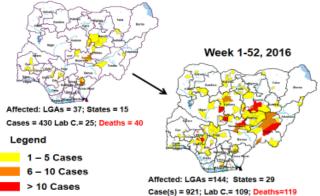
Issue: Volume 7 No. 24

- 1.4. Between weeks 1 and 52 2016, 921 suspected Lassa fever cases with 109 laboratory confirmed cases and 119 deaths (CFR, 12.92%) from 144 LGAs (28 States and FCT) were reported compared with 430 suspected cases with 25 laboratory confirmed cases and 40 deaths (CFR, 9.30%) from 37 LGAs (14 States and FCT) during the same period in 2015 (Figure 2).
- 1.5. Investigation and active case search ongoing in affected States with coordination of response activities by the NCDC with support from partners.
- 1.5.1. National Lassa Fever Working Group meeting and weekly National Surveillance and Outbreak Response meeting on-going at NCDC to keep abreast of the current Lassa fever situation in the country.
- 1.5.2. Response materials for VHFs prepositioned across the country by NCDC at the beginning of the dry season
- 1.5.3. New VHF guidelines have been developed by the NCDC (Interim National Viral Haemorrhagic Fevers Preparedness guidelines and Standard Operating Procedures for Lassa fever management)
- 1.5.4. Ongoing reclassification of reported Lassa fever cases
- 1.5.5. Ongoing review of the variables for case-based surveillance for VHF
- 1.5.6. VHF case-based forms completed by affected States are being entered into the new VHF management system. This system allows for the creation of a VHF database for the country.
- 1.5.7. NCDC team sent to Edo State to support Lassa fever data harmonization & Updating of VHF case-based management database
- 1.5.8. Confirmed cases are being treated at identified treatment/isolation centres across the States with Ribavirin and necessary supportive management also instituted
- 1.5.9. Onsite support was earlier provided to Ogun, Nasarawa, Taraba, Ondo and Borno States by the NCDC and partners
- 1.5.10. Offsite support provided by NCDC/partners in all affected States
- 1.5.11. NCDC and partners are providing onsite support in Ondo State
- 1.5.12. States are enjoined to intensify surveillance and promote Infection, Prevention and Control (IPC) measures in health facilities.

Figure 1: Map of Nigeria showing areas affected by Lassa fever, week 1- 24, 2016 & 2017







\* Backlog of data are being collected from States/LGAs

#### 2. MEASLES

- 2.1. In the reporting week, 579 suspected cases of Measles with six Laboratory confirmed and two deaths (CFR, 0.35%) were reported from 35 States compared with 214 suspected measles cases and six deaths from 25 States during the same period in 2016.
- 2.2. So far, 13,144 suspected Measles cases with 77 laboratory confirmed cases and 76 deaths (CFR, 0. 58%) have been reported in 2017 from 36 States and FCT (Figure 4) compared with 19,567 suspected cases and 83 deaths (CFR, 0.42%) from 36 States and FCT during the same period in 2016.
- 2.3. In 2016 (week 1 -52), 25,251 suspected Measles cases with 102 deaths (CFR, 0.40%) were reported from 36 States and FCT compared with 24,421 suspected cases with 127 deaths (CFR, 0.52%) during the same period in 2015 (Figure 5)
- 2.4. Response measures include immunization for all vaccine-preventable diseases in some selected/affected wards/LGAs during SIAs, as well as case management.
- 2.5. Scheduled Measles campaigns in the North East were conducted from 12th-17th January, 2017 in Adamawa, Borno and Yobe States (Phase I) and Phase II from  $21^{st}-25^{th}$  January, 2017 in Borno State and  $4^{th}-8^{th}$  February, 2017 in Yobe State

Figure 3: Suspected Measles attack rate by States, week 24, 2017 as at 23<sup>rd</sup> June, 2017

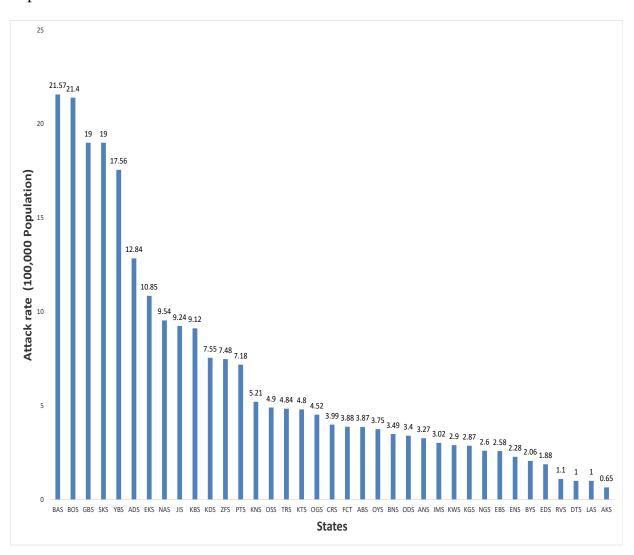


Figure 4: Map of Nigeria showing Distribution of suspected Measles cases, Weeks 1- 24, 2017as at 23/06/2017

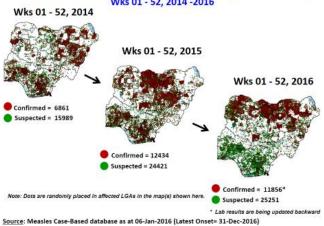
Distribution of Suspected Measles Cases, Wks01-24 2017

Black

Bl

Figure 5: Suspected & confirmed (Lab + Epi Link + Clinical) Measles cases weeks 1 – 52, 2014 - 2016

Suspected and Confirmed (Lab + Epi Link + Clinical) Measles Cases,
Wks 01 - 52, 2014 - 2016



#### 3. POLIOMYELITIS

- 3.1. As at June 16<sup>th</sup> 2017, no new case of WPV was recorded
- 3.2. Three new cVDPV2, environmental derived and Polio compatible cases identified
- 3.2.1. In the reporting week, 338 cases of AFP were reported from 255 LGAs in 34 States and FCT

- 3.2.2. AFP Surveillance has been enhanced and outbreak response is on-going in Borno and other high risk States
- 3.2.3. The  $1^{st}$  round of SIPDs in 2017 was conducted from  $28^{th} 31^{st}$  January 2017 in the 18 high risk States. This was carried out using mOPV2 ( $2^{nd}$  mOPV2 OBR). The schedule for other SIAs is as described in Table 2
- 3.2.4. The 2<sup>nd</sup> round of SIPDs completed (25<sup>th</sup>-28<sup>th</sup> February, 2017) in 14 high risk States using bOPV.
- 3.2.5. The  $1^{st}$  and  $2^{nd}$  rounds of NIPDs completed (from  $25^{th} 28^{th}$  March, 2017 and  $22^{nd} 25^{th}$  April, 2017) nationwide respectively.
- 3.2.6. Between weeks 1 and 52 in 2016, four WPVs were isolated from Borno State compared to no WPV isolated during the same period in 2015.
- 3.3. No circulating Vaccine Derived Polio Virus type 2 (cVDPV2) was isolated in week 1 52, in both 2016 and 2015.
- 3.4. Between weeks 1 and 52, 2016 two (2) cVDPV2 were isolated in two LGAs (two States) while one (1) cVDPV2 was isolated from Kwali, FCT during the same period in 2015.
- 3.5. Six confirmed WPVs were isolated in 2014.
- 3.6. The SIAs were strengthened with the following events:
- 3.6.1. Immunization for all vaccine-preventable diseases in some selected wards/LGAs.
- 3.6.2. Use of health camp facilities.
- 3.6.3. Field supportive supervision and monitoring.
- 3.6.4. Improved Enhanced Independent Monitoring (EIM) and Lots Quality Assessments (LQAs) in all Polio high risk States.
- 3.6.5. High level of accountability framework

Figure 6: Polio Compatible cases in Nigeria as at Week 1 - 52, 2014 - 2016 (Data as at 16/06/17)

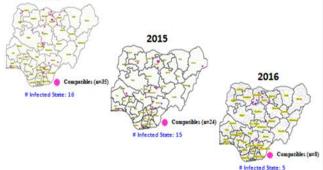


Table 2: 2017 SIAs

| S/N | Month    | Dates                               | Scope                          | Remarks  | Target<br>Populations | Antigen |  |
|-----|----------|-------------------------------------|--------------------------------|--|-----------------------|---------|--|
| 1   | January  | 28 <sup>th</sup> - 31 <sup>st</sup> | SIPDs (18 States)              | 2nd mOPV2 OBR in<br>18 states  | 33,478,035            | mOPV2   |  |
| 2   | February | 25 <sup>th</sup> - 28 <sup>th</sup> | SIPDs (14 High Risk<br>States) | List of high risk states<br>reviewed using the<br>HR Algorithm and<br>local information on<br>risk | 26,256,251            | bOPV    |  |
| 3   | March    | 25 <sup>th</sup> - 28 <sup>th</sup> | NIPDs (36+1)                   | Nationwide   | 59,961,520            | bOPV    |  |
| 4   | April    | 22 <sup>nd</sup> - 25 <sup>th</sup> | NIPDs (36+1 )                  | Nationwide   | 59,961,520            | bOPV    |  |
| 5   | July     | 1 <sup>st</sup> - 4 <sup>th</sup>   | SIPDs (18 High Risk<br>States) | High Risk States   | 33,478,035            | bOPV    |  |
| 6   | October  | 14 <sup>th</sup> - 17 <sup>th</sup> | SIPDs (18 High Risk<br>States) | High Risk States   | 33,478,035            | bOPV    |  |
| 7   | December | 9 <sup>th</sup> - 12 <sup>th</sup>  | SIPDs (6 High Risk<br>States)  | High Risk States   |                       | bOPV    |  |

#### 4. CHOLERA

4.1. 108 suspected cases of Cholera with eight laboratory confirmed cases were reported from seven LGAs (three States) in week 24 compared with 29 suspected cases and one death (CFR, 3.4%) at the same period in 2016.

Issue: Volume 7 No. 24

- 4.2. Between weeks 1 and 24 (2017), 396 suspected Cholera cases with eight laboratory confirmed and six deaths (CFR, 1.52%) from 21 LGAs (13 States) were reported compared with 247 suspected cases and two deaths (CFR, 0.81%) from 27 LGAs (nine States) during the same period in 2016 (Figure 7).
- 4.3. Between weeks 1 and 52 (2016), 768 suspected Cholera cases with 14 laboratory confirmed cases and 32 deaths (CFR, 4.17%) from 57 LGAs (14 States) were reported compared with 5,301 cases with 29 laboratory confirmed cases and 186 deaths (CFR, 3.51%) from 101 LGAs (18 States and FCT) during the same period in 2015 (Figure 8).
- 4.4. Cholera preparedness workshop held from 31<sup>st</sup> May 1<sup>st</sup> June, 2017 in Abuja to develop Cholera preparedness plan as the season set in.
- 4.5. NCDC/partners are providing onsite support in Kwara State.
- 4.6. States are enjoined to intensify surveillance, implement WASH activities and ensure early reporting.

Figure 8: Status of LGAs/States that reported

Cholera cases in week 1-52, 2015 & 2016

LGAs/States affected by Cholera

Cholera cases in week 1- 24, 2016 & 2017 Week 1 - 24, 2016

Week1-53, 2015 Week 1 - 24, 2017 Week 1-52, 2016 Cases = 247; Lab C.= 0; Deaths = 2 Affected: LGAs = 101: States = 19 Affected: LGAs = 21: States = 13 Cases = 5301; Lab C.=29; Deaths=186 Cases = 396 Lab C.=8; Deaths=6 LGAs/States affected by Cholera Affected: LGAs = 57: States = 14 Cases = 768; Lab C.= 14; Deaths = 32

Figure 7: Status of LGAs/States that reported

#### 5. CEREBROSPINAL MENINGITIS (CSM)

- 5.1. In the reporting week 24, 41 suspected Cerebrospinal Meningitis (CSM) cases and one deaths (CFR, 2.44%) were reported from 20 LGAs (11 States) compared with three suspected cases and one death (CFR, 66.67%) from three LGAs (three States) at the same period in 2016.
- 5.2. Between weeks 1 and 24 (2017), 9656 suspected CSM cases with 108 laboratory confirmed cases and 601 deaths (CFR, 6.22%) were recorded from 296 LGAs (31 States)

- compared with 504 suspected cases and 27 deaths (CFR, 5.36%) from 119 LGAs (25 States) during the same period in 2016 (Figure 9).
- 5.3. Between weeks 1 and 52, 2016, 831 suspected CSM cases with 43 laboratory confirmed cases and 33 deaths (CFR, 3.97%) were recorded from 154 LGAs (30 States and FCT) compared with 2,711 suspected cases and 131 deaths (CFR, 4.83%) from 170 LGAs (28 States and FCT) during the same period in 2015 (Figure 10)

Figure 9: Map of Nigeria showing areas affected by CSM, Week 1 - 24, 2016 & 2017

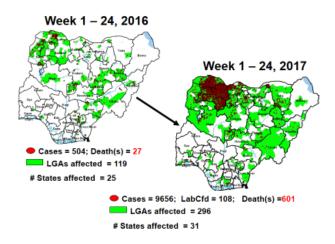
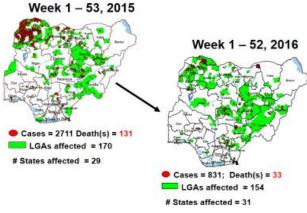


Figure 10: Nigeria: Dot maps of CSM cases, week 1 - 53, 2015 & 2016

Week 1 - 53, 2015



- 5.4. Timeliness/completeness of CSM case-reporting from States to the National Level (2017 versus 2016): on average, 79.8% of the 26 endemic States sent CSM reports in a timely manner while 98.2% were complete in week 1-24, 2017 as against 83.0% timeliness and 97.8% completeness recorded within the same period in 2016
- 5.5. CSM preparedness checklist sent to 36 States and FCT ahead of 2017 meningitis season
- 5.6. Confirmed cases treated at identified treatment centres in affected States (Zamfara, Sokoto, Katsina, Kebbi, Niger, Kano, Yobe and Jigawa) and necessary supportive management also instituted
- 5.7. CSM National Emergency Operations Centre constituted at the Nigeria Centre for Disease Control
- 5.8. Onsite support provided to Zamfara, Sokoto, Katsina, Kebbi, Kano, Yobe and Niger States by NCDC and partners
- 5.9. Off-site support provided to States
- 5.10. Intensive Surveillance in high risk States.
- 5.11. Reactive vaccination completed in Zamfara State for people aged one to 29 years using polysaccharide meningococcal A & C vaccine.
- 5.12. Reactive vaccination completed in two wards (Gada and Kaffe) in Gada LGA in Sokoto State using polysaccharide meningococcal A & C vaccine for people aged two to 29 years.
- 5.13. Reactive vaccination completed in nine LGAs in Sokoto State using monosaccharide meningococcal conjugate C vaccine for aged one to 20 years.
- 5.14. Reactive vaccination campaign completed in Yobe State for people aged two to 29 years using polyvalent ACW conjugate vaccine.

Weekly Epidemiological Report

Issue: Volume 7 No. 24 30<sup>th</sup> June, 2017

- 5.15. Medical teams were trained and deployed to support case management in Sokoto and Zamfara States completed (from Friday  $5^{th}$   $26^{th}$  May, 2017).
- 5.16. Deployed mobile testing laboratory to Zamfara State to aid diagnosis
- 5.17. A Team was deployed by NCDC/WHO to support surveillance activities, laboratory data harmonization and monitoring of the implementation plan in Yobe state
- 5.18. National CSM EOC has been stepped down

#### 6. GUINEA WORM DISEASE

- 6.1. In the reporting week, no rumour report of Guinea Worm disease was received from any State.
- 6.2. Nigeria has celebrated eight consecutive years of zero reporting of Guinea worm disease in the country. The Country has been officially certified free of Dracunculiasis transmission by the International Commission for the Certification of Dracunculiasis Eradication (ICCDE).

(For further information, contact NIGEP NC/Director: Mrs. I, Anagbogu: +2348034085607, ifechuba@yahoo.co.uk)

#### FOR MORE INFORMATION CONTACT

Surveillance Unit:
Nigeria Centre for Disease Control
801 Ebitu Ukiwe Street, Jabi, Abuja, Nigeria.
epidreport@ncdc.gov.ng
www.ncdc.gov.ng/reports
0800-970000-10

| Keys:                                   |          |      |        |           |       |       |      |      |       |      |       |       |       |      |      |       |      |       |       |       |      |       |       |       |      |               |             | m .       | <50%           | Poor      | 3     |
|---|----------|------|--------|-----------|-------|-------|------|------|-------|------|-------|-------|-------|------|------|-------|------|-------|-------|-------|------|-------|-------|-------|------|---------------|-------------|-----------|----------------|-----------|-------|
| T= Arrived on Time                      |          |      |        |           |       |       |      |      |       |      |       |       |       |      |      |       |      |       |       |       |      |       |       |       |      |               |             | Timely    | 50-79%         | Good      | 11    |
| L= Arrived late                         |          | N    | Report | t not rec | eived |       |      |      |       |      |       |       |       |      |      |       |      |       |       |       |      |       |       |       |      |               |             | Reports   | 80-100%        | Excellent | ıt 23 |
| N = No Report (Report not received)     |          |      | -u-por |           |       |       |      |      |       |      |       |       |       |      |      |       |      |       |       |       |      |       |       |       |      |               |             |           | 00 200%        | Littlian  | 1     |
|   |          |      |        |           |       |       |      |      |       |      |       |       |       |      | П    |       |      |       |       |       |      |       |       |       |      |               | Timely Rpts | Late Rpts | Rpts Not Recvo | %         | T     |
| State                                   | GeoZones | W01  | W02    | W03       | W04   | W05   | W06  | W07  | W08   | W09  | W10   | W11   | W12   | W13  | W14  | W15   | W16  | W17   | W18   | W19   | W20  | W21   | W22   | W23   | W24  | Expected (Es) | (Ts)        | (Ls)      | (Ns)           | Timely    | Co    |
| Abia                                    | SEZ      | Ţ    | L      | L         | L     | Ţ     | T    | Ţ    | Ţ     | Ţ    | T     | T     | L     | T    | Ī    | Ţ     | Ţ    | T     | T     | T     | T    | Ţ     | T     | Ī     | T    | 24            | 14          | 10        | 0              | 58%       | 1     |
| Adamawa                                 | NEZ      | L    | L      | L         | L     | L     | L    | T    | L     | T    | T     | T     | T     | T    |      | L     | T    | L     | T     | L     | L    | L     | T     | T     | T    | 24            | 11          | 13        | 0              | 46%       |       |
| Akwa Ibom                               | SSZ      | T    | L      | T         | T     | T     | T    | L    | T     | T    | T     | L     | L     | L    | T    | T     | T    | T     | T     | T     | T    | L     | T     | Ī     | N    | 24            | 17          | 6         | 1              | 71%       |       |
| Anambra                                 | SEZ      | T    | T      | T         | T     | Ĺ     | T    | T    | T     | T    | T     | L     | L     | T    | T    | T     | T    | T     | T     | T     | T    | L     | T     | Ī     | T    | 24            | 20          | 4         | 0              | 83%       |       |
| Bauchi                                  | NEZ      | T    | T      | T         | T     | T     | T    | T    | Ĺ     | T    | T     | T     | T     | T    | T    | T     | T    | T     | T     | T     | T    | T     | T     | Ī     | T    | 24            | 23          | 1         | 0              | 96%       |       |
| Bayelsa                                 | SSZ      | T    | T      | T         | T     | T     | T    | T    | Ĩ     | T    | T     | T     | T     | T    | Ī    | T     | T    | T     | T     | T     | T    | T     | T     | T     | T    | 24            | 24          | 0         | 0              | 100%      |       |
| Benue                                   | NCZ      | T    | T      | T         | T     | T     | T    | L    | T     | T    | T     | T     | T     | T    | L    | L     | T    | L     | T     | T     | T    | L     | Ţ     | L     | T    | 24            | 18          | 6         | 0              | 75%       | T     |
| Borno                                   | NEZ      | Ţ    | T      | T         | T     | T     | T    | Ţ    | Ţ     | Ţ    | T     | T     | T     | T    | T    | T     | Ţ    | T     | T     | T     | Ī    | T     | Ī     | Ĩ     | T    | 24            | 19          | 5         | 0              | 79%       | Ī     |
| Cross River                             | SSZ      | L    | L      | L         | L     | L     | Ţ    | Ţ    | L     | L    | T     | T     | T     | T    | T    | T     | T    | L     | Ţ     | T     | T    | L     | Ţ     | T     | T    | 24            | 12          | 12        | 0              | 50%       |       |
| Delta                                   | SSZ      | L    | T      | L         | L     | L     | T    | Ţ    | L     | L    | Ţ     | L     | T     | T    | T    | T     | T    | Ī     | T     | T     | Ţ    | T     | Ţ     | T     | T    | 24            | 15          | 9         | 0              | 63%       | Ī     |
| Ebonyi                                  | SEZ      | T    | L      | L         | L     | T     | L    | T    | Ĩ     | Ţ    | T     | T     | T     | T    | Ī    | T     | T    | Ţ     | Ţ     | T     | T    | T     | T     | T     | T    | 24            | 17          | 7         | 0              | 71%       | Ī     |
| Edo                                     | SSZ      | L    | L      | L         | L     | T     | L    | T    | Ī     | T    | T     | T     | L     | T    | Ţ    | T     | Ţ    | Ţ     | T     | T     | L    | L     | Ĺ     | L     | T    | 24            | 11          | 13        | 0              | 46%       | ſ     |
| Ekiti                                   | SWZ      | T    | T      | T         | T     | T     | T    | T    | Ī     | T    | T     | Ţ     | T     | T    | Ī    | T     | T    | T     | T     | T     | T    | T     | T     | T     | T    | 24            | 23          | 1         | 0              | 96%       | Ī     |
| Inugu                                   | SEZ      | Ţ    | L      | L         | L     | T     | L    | T    | Ţ     | T    | T     | T     | T     | Ţ    | Ī    | T     | T    | T     | T     | T     | Ī    | L     | Ĺ     | Ĩ     | T    | 24            | 15          | 9         | 0              | 63%       | I     |
| CT                                      | NCZ      | T    | T      | T         | T     | T     | T    | T    | T     | T    | T     | T     | T     | T    | T    | T     | T    | T     | T     | T     | T    | T     | T     | Ī     | T    | 24            | 24          | 0         | 0              | 100%      | Ī     |
| Gombe                                   | NEZ      | T    | T      | T         | T     | T     | T    | T    | T     | T    | T     | T     | T     | T    | T    | T     | T    | L     | T     | T     | T    | T     | T     | T     | T    | 24            | 23          | 1         | 0              | 96%       | Ī     |
| no                                      | SEZ      | L    | L      | L         | L     | L     | Ţ    | Ţ    | L     | L    | T     | T     | T     | T    | T    | T     | T    | Ī     | T     | T     | T    | T     | T     | T     | T    | 24            | 15          | 9         | 0              | 63%       | 1     |
| gawa                                    | NWZ      | T    | T      | T         | L     | L     | Ţ    | Ţ    | L     | T    | T     | T     | T     | T    | T    | T     | T    | Ī     | T     | T     | L    | T     | L     | T     | Ţ    | 24            | 16          | 8         | 0              | 67%       | 1     |
| Kaduna                                  | NWZ      | T    | T      | T         | T     | L     | T    | Ţ    | Ĩ     | T    | T     | L     | T     | T    | T    | T     | T    | Ī     | T     | T     | Ţ    | T     | Ţ     | T     | T    | 24            | 21          | 3         | 0              | 88%       | 1     |
| Kano                                    | NWZ      | T    | T      | T         | T     | T     | T    | T    | Ī     | T    | T     | T     | T     | T    | Ī    | T     | T    | T     | T     | T     | T    | T     | T     | T     | T    | 24            | 24          | 0         | 0              | 100%      | 1     |
| Katsina                                 | NWZ      | T    | T      | T         | T     | T     | T    | T    | Ī     | T    | T     | T     | T     | T    | T    | T     | T    | T     | T     | Ţ     | T    | T     | Ī     | Ţ     | T    | 24            | 22          | 2         | 0              | 92%       |       |
| (ebbi                                   | NWZ      | T    | T      | T         | T     | L     | L    | T    | T     | T    | T     | T     | T     | L    | T    | T     | T    | T     | T     | T     | T    | T     | Ţ     | T     | T    | 24            | 21          | 3         | 0              | 88%       |       |
| Kogi                                    | NCZ      | T    | T      | T         | T     | T     | T    | T    | T     | T    | T     | T     | T     | T    | L    | T     | T    | T     | T     | T     | T    | T     | Ţ     | T     | T    | 24            | 23          | 1         | 0              | 96%       |       |
| (wara                                   | NCZ      | L    | L      | L         | L     | L     | L    | L    | L     | L    | T     | L     | L     | L    | L    | L     | L    | L     | T     | T     | T    | T     | Ţ     | T     | T    | 24            | 8           | 16        | 0              | 33%       | I     |
| agos                                    | SWZ      | T    | T      | T         | T     | T     | T    | T    | Ĩ     | T    | T     | T     | T     | T    | Ī    | T     | T    | T     | T     | T     | T    | T     | T     | T     | T    | 24            | 24          | 0         | 0              | 100%      | 1     |
| Nasarawa                                | NCZ      | T    | T      | T         | T     | T     | T    | T    | T     | T    | T     | T     | T     | T    | T    | T     | T    | T     | T     | T     | T    | T     | Ţ     | T     | T    | 24            | 24          | 0         | 0              | 100%      |       |
| Viger                                   | NCZ      | T    | T      | T         | T     | T     | T    | T    | T     | L    | T     | T     | T     | T    | T    | T     | T    | T     | T     | T     | T    | T     | T     | T     | L    | 24            | 22          | 2         | 0              | 92%       |       |
| )gun                                    | SWZ      | T    | T      | T         | T     | T     | T    | T    | T     | T    | T     | T     | T     | T    | T    | T     | T    | T     | T     | T     | T    | T     | T     | Ī     | T    | 24            | 24          | 0         | 0              | 100%      |       |
| Ogun<br>Ondo                            | SWZ      | T    | T      | T         | T     | T     | T    | T    | T     | T    | T     | T     | T     | Ţ    | T    | Ţ     | T    | T     | T     | L     | T    | T     | Ţ     | Ţ     | T    | 24            | 20          | 4         | 0              | 83%       | Ī     |
| Osun                                    | SWZ      | T    | T      | T         | T     | T     | T    | T    | T     | T    | T     | T     | T     | T    | T    | T     | T    | T     | T     | T     | T    | T     | Ţ     | T     | T    | 24            | 24          | 0         | 0              | 100%      |       |
| )vo                                     | SWZ      | T    | T      | L         | T     | T     | T    | T    | Ī     | L    | T     | T     | T     | L    |      | T     | T    | L     | T     | T     | T    | T     | Ţ     | L     | T    | 24            | 18          | 6         | 0              | 75%       | Ī     |
| Plateau<br>Rivers                       | NCZ      | T    | T      | T         | T     | T     | T    | T    | Ī     | T    | T     | T     | T     | T    | T    | T     | T    | Ţ     | T     | T     | T    | T     | T     | T     | T    | 24            | 24          | 0         | 0              | 100%      |       |
| livers                                  | SSZ      | T    | T      | T         | T     | T     | T    | T    | Ī     | T    | T     | T     | T     | T    | T    | T     | T    | T     | T     | T     | Ī    | T     | Ī     | Ī     | T    | 24            | 24          | 0         | 0              | 100%      |       |
| okoto                                   | NWZ      | T    | T      | T         | T     | T     | T    | T    | Ī     | T    | T     | T     | T     | T    | T    | T     | T    | T     | T     | T     | Ī    | T     | Ī     | Ī     | T    | 24            | 24          | 0         | 0              | 100%      |       |
| araba a                                 | NEZ      | T    | T      | T         | T     | T     | T    | T    | Ī     | T    | T     | T     | T     | T    | Ī    | T     | Ī    | Ī     | T     | T     | Ī    | T     | Ī     | L     | T    | 24            | 23          | 1         | 0              | 96%       |       |
| (obe                                    | NEZ      | T    | Ţ      | T         | T     | T     | T    | T    | Ī     | T    | T     | T     | T     | T    | Ī    | T     | T    | Ī     | T     | T     | Ī    | T     | Ī     | T     | T    | 24            | 23          | 1         | 0              | 96%       | I     |
| Zamfara                                 | NWZ      | T    | T      | T         | L     | T     | L    | L    | T     | T    | T     | Ţ     | T     | T    | Ī    | T     | T    | T     | T     | T     | Ī    | T     | Ī     | Ī     | T    | 24            | 21          | 3         | 0              | 88%       |       |
| Total number of reports expected (E     | )        | 37   | 37     | 37        | 37    | 37    | 37   | 37   | 37    | 37   | 37    | 37    | 37    | 37   | 37   | 37    | 37   | 37    | 37    | 37    | 37   | 37    | 37    | 37    | 37   | 888           |             |           |                |           |       |
| Total reports sent on time (I           |          | 28   | 27     | 27        | 26    | 27    | 27   | 26   | 28    | 28   | 36    | 31    | 32    | 31   | 31   | 32    | 33   | 29    | 35    | 34    | 34   | 30    | 34    | 31    | 34   |               | 731         |           |                |           | J     |
| Total reports sent late (L              |          | 9    | 10     | 10        | 11    | 10    | 10   | 11   | 9     | 9    | 1     | 6     | 5     | 6    | 6    | 5     | 4    | 8     | 2     | 3     | 3    | 7     | 3     | 6     | 2    |               |             | 156       |                |           | Ī     |
| Total number of reports not received (N |          | 0    | 0      | 0         | 0     | 0     | 0    | 0    | 0     | 0    | 0     | 0     | 0     | 0    | 0    | 0     | 0    | 0     | 0     | 0     | 0    | 0     | 0     | 0     | 1    |               |             |           | 1              |           | Ī     |
| Timeliness of reports =100°T/1          |          | 75.7 | 73.0   | 73.0      | 70.3  | 73.0  | 73.0 | 70.3 | 75.7  | 75.7 | 97.3  | 83.8  | 86.5  | 83.8 | 83.8 | 86.5  | 89.2 | 78.4  | 94.6  | 91.9  | 91.9 | 81.1  | 91.9  | 83.8  | 91.9 |               |             |           |                | 82%       | İ     |
| Completeness of reporting=100*(E-N)/1   |          |      |        | 100.0     | -     | 100.0 | _    | _    | 100.0 | -    | 100.0 | 100.0 | 100.0 | _    | _    | 100.0 | _    | 100.0 | 100.0 | 100.0 | _    | 100.0 | 100.0 | 100.0 |      |               |             |           |                |           | 1     |
|   |          |      |        |           |       |       |      |      |       | _    |       |       |       |      | Т    |       |      |       |       |       |      |       |       |       |      |               |             |           |                |           | f     |

Table 4: Updates on Epidemics, Week 1- 24 (12th – 18th June, 2017) as at 23rd June, 2017)

