30th November 2018





Issue: Volume 8 No. 46

Issue: Volume 8 No. 46

30th November 2018

NIGERIA CENTRE FOR DISEASE CONTROL

Weekly Epidemiological Report

Main Highlight of the week

Developing Nigeria's All Infectious Disease Risk Communication Strategic Plan





In addition to the outbreaks of infectious diseases in Nigeria, there is a growing occurrence of 'infodemics'. An infodemic is an excessive amount of information concerning a problem such that the solution is made more difficult. Infectious disease outbreaks are often characterised by uncertainty, confusion, panic and a sense of urgency.

Following multiple outbreaks of infectious diseases in 2018, the Nigeria Centre for Disease Control (NCDC) and its National Risk Communication Technical Working Group (NRCTWG) developed an All Infectious Disease Risk Communication Plan (IDRCP) to ensure inter-sectoral collaboration in response to infectious diseases.

Risk information communication/early warning is one of the key priorities for risk reduction. This is important to ensure the public has information from a trusted source, to avoid panic.

In the week under review, the NCDC organised an advocacy meeting with selected State Directors of Public Health and health educators from 14 states, as well as different Ministries, Departments, and Agencies at the federal level on $30^{\rm th}$ November, 2018 in Abuja.

The purpose of the meeting was to ensure a full buy-in of relevant stakeholders, a key part of the all hazard risk communications strategy. The meeting also provided an opportunity to adapt the plan to local outbreak response structure and scenarios in Nigeria.

The outcome of these activities will ensure that the country is better prepared for the next season of outbreaks, especially in terms of risk communications. The strategy will help define a clear pathway for communication during emergencies.

SUMMARY OF REPORTS

In the reporting week ending on November 18, 2018:

- o There were 181 new cases of Acute Flaccid Paralysis (AFP) reported. None was confirmed as polio. The last reported case of polio in Nigeria was in August 2016. Active case search for AFP is being intensified with the goal to eliminate polio in Nigeria.
- There were 47 suspected cases of Cholera reported from 11 LGAs in seven States (Adamawa – 1, Borno – 20, Kaduna – 7, Kano – 4, Kwara – 1, Osun – 1 and Yobe - 13). Of these, 13 were laboratory confirmed and two deaths were recorded.
- \circ There were 16 suspected cases of Lassa fever reported from two LGAs in two States (Edo 1 & Ondo \cdot 15). Three were laboratory confirmed and one death was recorded.
- There were eight suspected cases of Cerebrospinal Meningitis (CSM) reported from eight LGAs in six States (Ebonyi 1, Kano 1, Katsina 1, Niger 1, Taraba 2 & Yobe 2). Of these, none was laboratory confirmed and no death was recorded.
- o There were 214 suspected cases of measles reported from 26 States. None was laboratory confirmed and no death was recorded.

In the reporting week, all States sent in their report except Akwa-Ibom, Cross River, Delta and Edo States. Timeliness of reporting remains 87% in both previous and current weeks (45 & 46) while completeness also remains 99% at same period. It is very important for all States to ensure timely and complete reporting at all times, especially during an outbreak.

Issue: Volume 8 No. 46

REPORT ANALYSIS AND INTERPRETATION

1. AFP

- 1.1. As at November 18th 2018, no new case of WPV was recorded
- 1.2. In the reporting week, 181 cases of AFP were reported from 148 LGAs in 30 States
- 1.3. Between week 1 and 46 2018, 7841 suspected cases of AFP have been reported from 751 LGAs in 37 States

Table 1: 2018 SIAs

S/No	Month	Dates	Scope
1	January	20 ²⁷ – 23 rd January	SIPDs (13 HR States) (Excluding Zami
2	Feb & March	1st February - 31st March	HH based Micro plan with Enumera
3	March	3rd-6th March	SIPDs (Borno,Yobe, Adamawa) & Zar
4	March	24th-27th March	35th ERC
5	April	7th-10th April	NIPDs (17+1) (Northern)
6	April	21st-24th April	NIPDs (19) (Southern)
7	April - June	23rd April - 23rd June	HH based Micro plan with Enumera
В	April	27th-30th April	deferred NIPDs (Lagos & Kogi)
9	May	10th - 13th May	1st OBR to cVDPV2 in Jigawa & Gom mop-uo response in Bauchi (11LGAs)
10	May	17th-18th May	Review Meeting with 17 Southern St population and vaccine accountability
11	May	26th-29th May	2nd OBR to cVDPV2 in Jigawa & Gommop-uo response in Bauchi (11LGAs)
12	June	18th-22nd June	ARCC
1.3	June -July	30 th June - 3 th July	NIPDs
1	August-Sept	1st Aug -30th Sept	HH based Micro plan with Enumerat
15	October	10th-11th October	36th ERC
16	October	20th - 23th October	SIPDs (18 HR States)
17	December	8th-11th December	SIPDs (Borno + 7 HR States)

2. CEREBROSPINAL MENINGITIS (CSM)

2.1 In the reporting week, eight suspected Cerebrospinal Meningitis (CSM) cases were reported from eight LGAs (six States; Ebonyi – 1, Kano – 1, Katsina – 1, Niger – 1, Taraba - 2 & Yobe – 2) compared with 22 suspected case reported from 11 LGAs (eight States) at the same period in 2017 (Figure 1)

- 2.2 Between weeks 1 and 46 (2018), 4416 suspected meningitis cases with 318 laboratory confirmed and 359 deaths (CFR, 8.1%) from 296 LGAs (34 States) were reported compared with 9879 suspected cases and 602 deaths (CFR, 6.1%) from 325 LGAs (34 States) during the same period in 2017.
- 2.3 Timeliness/completeness of CSM case-reporting from States to the National Level (2018 versus 2017): on average, 88.2% of the 26 endemic States sent CSM reports in a timely manner while 98.2% were complete in week 1 46, 2018 as against 76.4% timeliness and 92.3% completeness recorded within the same period in 2017

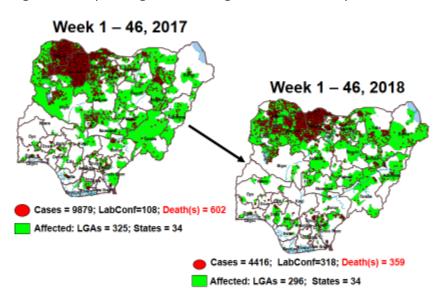


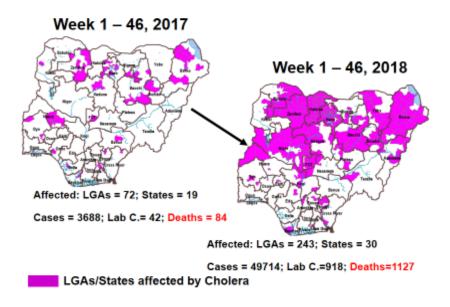
Figure 1: Map of Nigeria showing areas affected by CSM, week 1 - 46, 2017 & 2018

3. CHOLERA

- 3.1 47 suspected cases of Cholera with 13 Lab. Confirmed cases and two deaths (CFR, 4.3%) were reported from 11 LGAs (seven States; Adamawa 1, Borno 20, Kaduna 7, Kano 4, Kwara 1, Osun 1 and Yobe 13) in week 46, 2018 compared with ten suspected cases reported from three LGAs (three States) during the same period in 2017 (Figure 2).
- 3.2 Between weeks 1 and 46 (2018), 49,714 suspected Cholera cases with 918 laboratory confirmed and 1127 deaths (CFR, 2.3%) from 243 LGAs (30 States) were reported compared with 3688 suspected cases and 84 deaths (CFR, 2.3%) from 72 LGAs (19 States) during the same period in 2017.

- 3.3 The cholera National Emergency Operations Centre (EOC) has been de-escalated to a Technical Working Group following decline in number of new cases reported from States for the last six weeks.
- 3.4 National Preparedness and Response to Acute Watery Diarrhoea/ Cholera Guidelines available via http://ncdc.gov.ng/themes/common/docs/protocols/45 1507196550.pdf

Figure 2: Status of LGAs/States that reported Cholera cases in week 1 - 46, 2017 & 2018

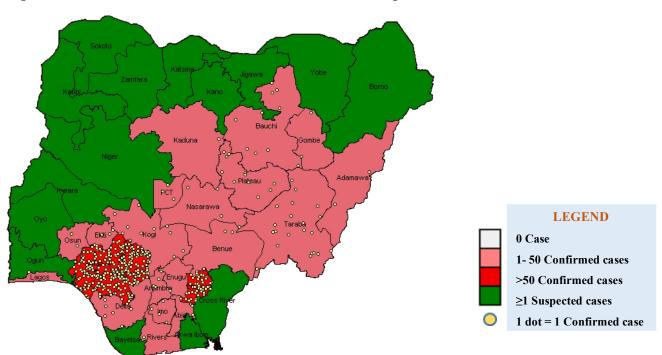


4 LASSA FEVER

- 4.1 In the reporting Week 46 (12 18 November, 2018) three new confirmed cases were reported from Edo (1) and Ondo (2) States with one new death
- 4.2 From 1st January to 18th November 2018, a total of 3086 **suspectedⁱ cases** have been reported from 22 states. Of these, **562 were confirmed positive**, **17 are probable**, **2507** <u>negative</u> (not a case)
- 4.3 Since the onset of the 2018 outbreak, there have been 144 deaths in confirmed cases and 17 in probable cases. Case Fatality Rate in confirmed cases is 25.6%

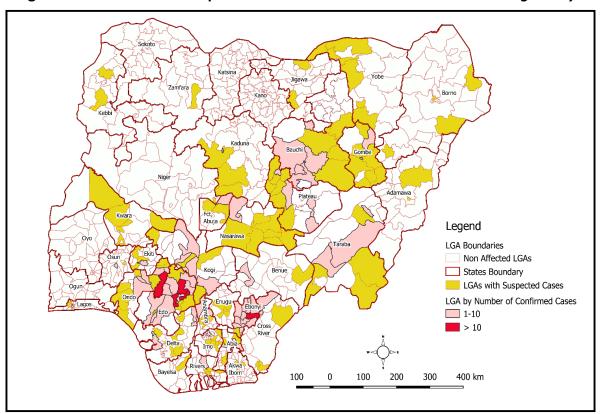
- 4.4 22 states have recorded at least one confirmed case across 90 Local Government Areas (Edo, Ondo, Bauchi, Nasarawa, Ebonyi, Anambra, Benue, Kogi, Imo, Plateau, Lagos, Taraba, Delta, Osun, Rivers, FCT, Gombe, Ekiti, Kaduna, Abia, Adamawa and Enugu). Nineteen states have exited the active phase of the outbreak while three Edo, Ondo and Ebonyi States remain active^{iv}
- 4.5 Workshop on review and update of Lassa fever case management guideline
- 4.6 Lassa fever international Conference scheduled for 16th to 17th January 2019, registration is ongoing on @ www.lic.ncdc.gov.ng
- 4.7 The Lassa fever national multi-partner, multi-agency Technical Working Group (TWG) continues to coordinate response activities at all levels.

Figure 3: Distribution of confirmed Lassa fever cases in Nigeria as at 18th November, 2018



Issue: Volume 8 No. 46

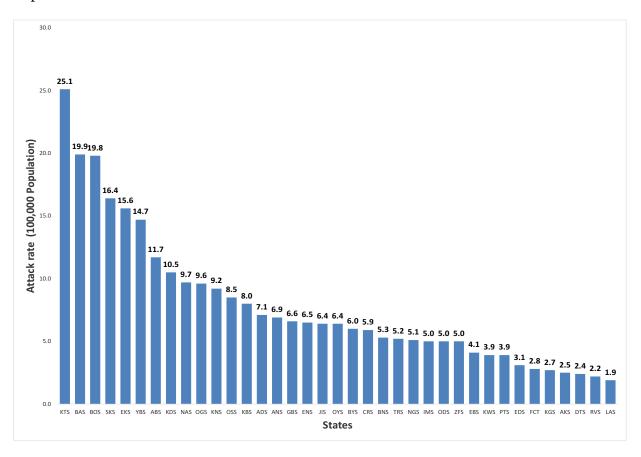
Figure 4. Distribution of Suspected and Confirmed Lassa Fever cases in Nigeria by LGA



5 MEASLES

- 5.1 In the reporting week, 214 suspected cases of measles were reported from 26 States compared with 265 suspected cases reported from 33 States during the same period in 2017
- 5.2 Since the beginning of the year, 15937 suspected measles cases with 1110 Lab. Confirmed and 123 deaths (CFR, 0.8%) were reported from 36 States and FCT compared with 20599 suspected cases with 108 laboratory confirmed and 112 deaths (CFR, 0.54%) from 36 States and FCT, during the same period in 2017
- 5.3 Response measures include immunization for all vaccine-preventable diseases in some selected/affected wards/LGAs during SIAs, as well as case management

Figure 5: Suspected Measles attack rate by States, week 1 - 46, 2018 as at 11th November, 2018

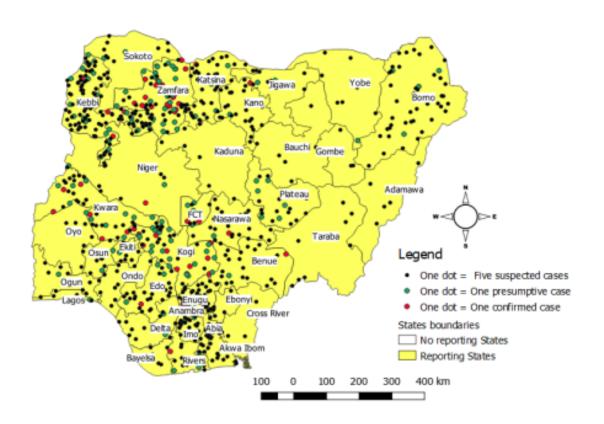


6 Yellow fever

- 6.1 In this reporting week 5th 11th November, 2018, 85 suspected cases were reported from 31 LGAs in 20 States
- 6.2 One inconclusive case was recorded from NCDC Central Public health Laboratory, Lagos in the reporting week from Bakassi LGA in Cross River State
- 6.3 A national yellow fever Emergency Operation Centre (EOC) has been activated at level 2
- 6.4 From the onset of this outbreak on September 12, 2017, a total of 3,456 suspected yellow fever cases with 56 Laboratory confirmed and 55 deaths (CFR, 1.6%) have been reported from 570 LGAs (36 States & FCT)
- 6.5 Yellow fever reactive vaccination campaigns conducted in the following States [Kebbi (7 LGAs), Niger (5 LGAs), Sokoto (1 LGA) & Katsina (1 LGA)]
- 6.6 Yellow fever vaccination campaigns have been successfully completed in six States (Nassarawa, Cross River, Akwa-Ibom, Kogi, Kwara & Zamfara) and 57 political wards in 25 LGAs in Borno State

- 6.7 Two Rapid Response Teams have been deployed to support the ongoing response in Edo state
- 6.8 The 2018 phase 2b November PMVC implementing is ongong from 22nd November 1st December, 2018 in Sokoto, Kebbi, Niger, FCT, Plateau and some LGAs in Borno States. Target population 9 months to 44 years, (85% of the total population)

Figure 6: Map of Nigeria showing States with suspected/presumptive/confirmed cases as at week 45, 2018 (as at 11th November, 2018)



7. Update on national Influenza sentinel surveillance, Nigeria week 1-45, 2018

- 7.1. From week 1- 44, 313-suspected cases were reported, of which 280 were Influenza like-illness (ILI), 33 Severe Acute Respiratory Infection (SARI).
- 7.2 A total of 313 samples were received and all samples were processed. Of the processed samples, 280(89.5%) were ILI cases, 33 (10.5%) were Severe Acute Respiratory Infection (SARI).
- 7.3 Of the 280 processed ILI samples, 21 (7.5%) was positive for Influenza A; 29(10.4%) positive for Influenza B and 230 (82.1%) were negative.

- Issue: Volume 8 No. 46
- For the processed 33 SARI samples, seven (21.2%) were positive for Influenza A, two (6.1%) were positive for Influenza B, while the remaining 24 (72.7%) were negative.
- 7.5 Of the 313 processed samples, 59 (18.8%) were positive for Influenza, with 28 (47.5%) of these positive for Influenza A and 31 (52.5%) positive for Influenza B.
- 7.6 The subtypes A seasonal H3, 2009A/H1N1 and A/not subtyped account for 2(7.1%), 24 (85.7%) and 2 (18.5%) of the total influenza A positive samples respectively.
- 7.7 The subtypes B VICTORIA, B Not subtyped and B Yamagata account for 24(77.4%), 4(12.9%) and 3(9.7%) of the total influenza B positive samples respectively
- 7.8 The percentage of influenza positive was highest (100.0%) in week 43, 2018
- 7.9 In the reporting week 1 -45, all samples were processed

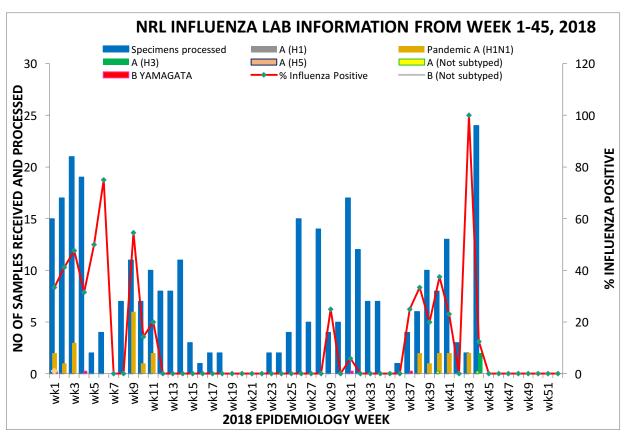


Figure 7: Number of Influenza Positive Specimens and Percent Positive by Epidemiological Week (Week 1- 45, 2018)

FOR MORE INFORMATION CONTACT

Surveillance Unit:
Nigeria Centre for Disease Control,
801 Ebitu Ukiwe Street, Jabi, Abuja, Nigeria.
epidreport@ncdc.gov.ng
www.ncdc.gov.ng/reports
0800-970000-10

Issue: Volume 8 No. 46 30th November, 2018

Table 2: Status of Reporting by the State Epidemiologists, Nigeria, Weeks 1 - 46, 2018, as at 18th, November, 2018

Keps: = Armed on Time = Armed late		N	Reports	ntrere	hed																																													Timely Report	is a	50-79% 0-100%	Good	4
= No Report (Report not received)																																																		-	-	V 11V/I	LACCE	
State	GeoZones	W01	WZ	WI3	W14	W15	W16	W	7 W08	8 W	9 W10) W11	W12	W13 V	V14	W15 V	V16 N	V17	W18	W19	W20	W21	W22	W23	W24	W25	W26	W27 W	28 W	19 W3	W31	W32	W33	W34	W35	1/36	W37 V	W38	N39 N	V40 V	741 W	12 W	43 W	14 W	45 W	46 Ex	pected (E	SI	ely Rpts (Ts)	Late Rp (Ls)		Not Recv (Ns)	i % Time	k Cı
lbia	SEZ	Ī	Ĩ	Ĩ	Ī	T	L	I	L	T	I,	Ī	Ī	Ī	T	Ĩ	Ĩ	ī	I,	Ĩ	Ī	Ī	Ī	Ī	L	Ť	Ī	Ī.	1	I	I.	Ī	ī	Ĭ,	Ī	L	I.	Ī	I.	T	ľ	1 1	١ '	1	1	ſ	46	+	34	12	-	1	74%	-
damawa	NEZ	Ī	Ī	Ī	Ī	Ī	T	T	Ī	Ī	Ī	Ī	Ī	Ī	Ī	Ī	Ī	Ī	Ī	Ī	Ī	Ī	Ī	Ī	Ī	Ī	Ī	Ī.	1	1	Ī	Ī	L	Ĺ	Ī	Ī	Ī	Ī	Ī	T	1			1	[]	1	46	_	4	2	t	0	96%	
kwa Ilom	SSZ	Ī	Ī	Ţ	T	Ī	T	T	Ī	Ī	Ī	Ī	Ī	Ī	T	Ī	Ţ	Ī	Ī	Ī	Ī	Ī	Ī	Ī	Ĺ	Ī	N	N I	1	Ī	Ī	Ī	Ĩ	Ī	N	Ī	Ī	Ĺ	Ī	T	ľ	1 1	1	1	[]	Ī	46		39	2	Ť	5	85%	
nambra	SEZ	Ī	Ī	Ĩ	Ī	Ī	Ī	Ţ	Ī	Ī	Ī	Ī	Ī	Ī	Ī	Ī	T	Ī	Ī	Ĩ	Ī	Ī	Ī	Ī	Ī	Ī	Ī	ľ	1	Ī	Ī	Ī	Ī	Ī	Ī	Ĺ	T	Ī	Ī	L	ľ	l				[46		4)	6		0	87%	
euchi	NEZ	Ī	Ī	Ī	Ī	Ī	Ī	Ī	Ĩ	Ī	Ī	Ī	Ī	Ī	T	Ī	Ī	Ī	Ī	Ĩ	Ī	Ī	Ī	Ī	Ī	Ĩ	Ī	ľ	1	Ī	Ī	Ĺ	Ţ	Ī	Ī	Ī	Ī	Ī	Ī	Ī	1]	1	ľ	[]	1	46	_	4	2	┸	0	96%	
ayelsa	SSZ	Ī	Ī	Ī	Ī	Ī	Ĩ	Ī	Ī	Ī	Ī	Ī	Ī	Ī	Ī	Ī	Ī	Ī	Ī	Ī	Ī	Ī	Ī	Ī	Ī	Ī	Ī	Ī '	1	Ī	Ī	Ī	Ī	Ī	Ī	Ī	Ī	Ī	Ī	Ī	I :				[]		46	_	46	0	1	0	100	1
enue	NCZ	L	I	T	T	T	I	L	L	L	L	I	I	I	Т.	T.	T	I	I	T	I	I	I	I	T	L	I	Τ.		I	I	I	L	I	I	Į.	T	I	Ī	T	L .						46		29	17	+	0	63%	-
om)	NEZ cc7	Ī	I	I	T	I	L	I	I	I	I	1	Ī	I	I T	I T	I T	Ī	Ī	I	I	I	1	1	I	I	I	I		1	I	I	L	T	1	I	I	L T	L	I T	L.						46	_	40	6	+	1	87%	
noss River elta	.SZ .SZ	Ī	T	I T	I	I	T	I	I	I	I.	Ī	T	1	T	I T	ī	ī	I Ţ	I N	1	I N	1	I	T.	I T	T	L ·		T	T	T	T	T	I V	I I	I T	ī	T	T	1	1					46 46	-	31 32	14 5	-	0	70%	-
bonyi	SEZ	Ī	I	1	Ī	T	J	Ţ	I	Ţ	Ī	Ī	Ī	I	T	Ţ	Ī	Ī	Ţ	ï	Ī	ī	I	Ī	I	Ţ	Ţ	Ţ,		1	Ī	Ī	Ţ	1	Ī	Ţ	Ţ	Ī	Ţ	Ţ							46	_	38	8	+	1	839	
do	SSZ	Ī	Ţ	Ţ	Ī	L	J.	Į.	Į.	Ţ	Ī	Ī	Ţ	Ī	Ī	Ī	Ī	L	Ī	Ī	Ī	Ī	Ī	L	Ţ	Ī	L	Ī		Ī	Ī	Ī	L	Ţ	Ī	L	Ī	Ī	Ī	Ī	Ī						46		35	10	+	1	76%	
kii	SWZ	Ī	Ī	Ī	Ī	Ī	Ī	Ī	Ī	Ī	Ī	Ī	Ī	Ī	Ī	Ī	Ī	Ī	Ī	Ī	Ī	Ī	Ī	Ī	Ī	Ī	Ī	Ī	1	1	Ī	Ī	Ĺ	Ī	Ī	Ţ	Ī	Ī	Ī	Ī	Ī			[[]	1	46		45	1	$^{+}$	0	98%	
nozu	SEZ	Ī	Ī	Ī	Ī	T	Ī	Ĺ	Ĩ	Ī	Ī	Ī	Ī	Ī	T	Ī	Ţ	Ī	Ī	Ī	Ī	Ī	Ī	Ī	Ī	Ī	Ī	['	1	Ī	Ī	Ī	Ī	Ī	Ţ	Ī	T	Ī	Ī	T	L :	1 1	1	1	[]	1	46	_	42	4	Ť	0	91%	
CT	NCZ	Ī	Ī	Ī	T	T	T	T	Ĩ	Ī	Ī	Ī	Ī	Ī	T	Ī	Ī	Ī	Ī	Ī	Ī	Ī	Ī	Ī	Ī	Ī	Ī	ľ	1	Ī	Ī	Ī	Ţ	Ī	Ī	Ī	Ī	Ī	Ī	T	ľ		1	1	I 1	1	46		45	1	T	0	98%	
Gombe	NEZ	Ī	Ī	Ĩ	Ĺ	Ī	Ī	Ī	Ţ	Ī	Ī	Ĺ	Ī	Ī	Ī	Ī	Ī	Ī	Ī	Ī	Ī	Ī	Ī	Ī	Ī	Ţ	Ĺ	ľ	1	Ī	Ī	Ī	Ī	Ţ	Ţ	Ī	Ī	Ī	Ī	Ī	L :			ľ	[]	[46		38	8		0	83%	
10	SEZ	Ĺ	Ī	Ī	Ī	Ī	Ī	Ī	Ī	Ī	Ī	Ī	Ţ	Ī	Ī	Ī	Ī	Ī	Ī	Ī	Ī	Ţ	Ţ	Ī	Ţ	Ī	Ī	[]	Ī	Ī	Ī	Ī	Ī	Ī	Ī	Ī	Ī	Ī	Ī	ľ]]	[]	ľ	[]	[46	_	4)	6		0	87%	
ranva	NWZ	Ī	Ī	Ī	Ĺ	Ī	Ţ	Ţ	Ī	Ţ	Ţ	Ī	Ĺ	Ī	Ī	Ī	L	Ī		Ĩ	Ī	Ĺ	Ī	Ĺ	Ţ	Ī	Ĺ	Į.	, 1	Ī	Ĺ	Ī	Ţ	Ī	Ţ	Ĺ	Ĺ	Ĺ	Ĺ	L	L :						46	-	18	28	1	0	3%	
aduna	NWZ	Ī	Ī	Ī	Ī	Ĩ	Ĩ	Ī	Ĩ	Ĩ	Ī	Ĺ	Ī	Ī	Ī	Ī	Ī	Ī	Ī	L	Ĺ	Ī	Ī	L	Ī	Ī	Ī	L	1	Î	Ī	Ī	Ī	Ī	Ī	Ī	Ĩ	Ī	Ī	Ī	1						46	_	40	6	1	0	87%	
ano	NWZ	Ī	I	T	T	I	T	I	Ī	I	I	I	I	I	T	Ī	T	I	I	Ī	I	I	I	I	I	Ī	I	T	1	I	I	I	I	I	I	I	T	I	Ī	T	L .	. 1					46		4	2	+	0	96%	
atsina alsi	NWZ NWZ	I	I	I	T	I	I	I	I	I	1	1	Ī	Ī	I T	I	I T	L T	I	T	L T	I	1	Į.	I	I	I	I .		. I	I	I	L T	T	L	I	I	L T	L T	I T	I.				I .	r	46		36 39	10 7	+	0	78%	
Gebbi Goei	NCZ	Ī	ľ	T	T	T	I	T	I	I	Ī	Ī	Ī	T	I T	ľ	I T	I T	Ī	I	I	Ī	I	Ī	I	1	Ţ	I T	1	1 T	Ī	Ī	I	I	Ī	I T	T	Ī	I T	I T	1 .	1 1	l .	1	I .	1	46 46	_	43	3	+	N N	07/1	
wara	NCZ	Ī	Ī	T	T	T	I	T	T	T	Ī	Ī	Ī	ī	T	T	T	ı T	ī	ľ	Ī	Ī	Ī	Ī	ī	T	Ī	I '	1	1	Ī	Ī	ī	T	I	I	T	ī	I	ı T	1 . T .	1 1			1 1	١	46	-	1) 41	5	+	0	904	+
agos	SWZ	Ī	Ī	Ī	T	Ī	T	T	T	T	Ī	Ī	Ī	Ī	T	Ī	Ī	i T	Ī	Ī	Ī	Ī	Ī	Ì	Ī	Ī	Ī	ī '	1	1	Ī	I	Ī	T	Ī	Ī	T	Ī	I.	T	1 1	1 1	1		1	1	46	_	11 44	2	+	0	969	+
asarawa	NCZ	Ī	Ī	Ī	Ī	Ī	Ī	Į	Ţ	Ī	Ī	Ī	Ī	Ī	Ī	Ī	Ī	Ī	Ī	Ī	Ī	Ī	Ī	Ī	Ţ	Ī	Ī	Ī	1	Ī	Ī	Ī	Ī	Ī	Ţ	Ī	Ī	Ī	Ī	Ī		l		1	· ·	1	46	_	4)	6	Ť	0	87%	
iger	NCZ	Ī	Ī	Ī	T	T	T	T	Ĩ	Ī	Ī	Ī	Ī	Ī	T	Ī	Ī	Ī	Ī	Į.	Ĺ	Ĺ	Ī	Ī	Ī	Ţ	Į,	ľ	1	1	Ī	Ī	L	T	Ţ	Ī	T	Ī	Ī	T	1 :	1 1	1	1	I 1	1	46	_	39	7	T	0	85%	1
)gun	SWZ	Ī	Ī	Ī	Ţ	Ī	Ţ	Ī	Ī	Ī	Ī	Ī	Ī	Ī	Ī	Ī	Ţ	Ī	Ī	Ĩ	Ī	Ī	Ī	Ī	Ī	Ī	Ī	ľ	1	Ī	Ī	Ī	Ī	Ī	Ī	Ī	T	Ī	Ī	Ī	ľ]	1	ľ	[]	1	46		46	0	T	0	100	6
Ondo Ondo	SWZ	Ī	Ī	Ĩ	Ī	Ī	Ī	Ţ	Ţ	Į	Ī	Ī	Ī	Ī	Ī	Ī	Ī	Ī	Į.	Ĩ	Ī	Ī	Ī	Ī	Ī	Ī	Ī	ľ	1	Ī	Ī	Ī	Ī	Ī	Ī	Ī	Ī	Ī	Ī	Ī	ľ]	ľ	[]	[46		41	5		0	89%	
)sun	SWZ	Ī	Ī	Ī	Ī	Ī	Ī	Ī	Ĩ	Ī	Ī	Ī	Ī	Ī	T	Ī	Ī	Ī	Ī	Ĩ	Ī	Ī	Ī	Ī	Ī	Ĩ	Ī	ľ	1	Ī	Ī	Ī	Ī	Ī	Ī	Ī	Ī	Ī	Ī	Ī	ľ]	1	ľ	[]	1	46	_	46	0	┸	0	100	1
yo .	SWZ	Ĺ	Ī	Ī	Ī	_	Ī	-	Ī	Ī	Ī	Ī	Ī	_	-	_	Ī	Ī	_	Ĩ	_	$\overline{}$	Ī	Ī	Ī	ı	_	[-	-	-	-	-	_	_	_	-	-	Ī	-	-	-	-	-	[]	_	46	_	45	1	1	0	98%	
Caheau	NCZ	Ī	Ī	Ī	Ī	Ī	Ī	I	Ī	I	Ī	Ī	Ī	Ī	T	Ī	Ī	Ī	Ī	Ī	Ī	Ī	Ī	I	Ī	Ī	Ī	Ī '		I	Ī	Ī	Ī	Ī	Ī	Ī	T	Ī	Ī	T	I I			-		-	46		46	0	_	0	100	+
ivers	SSZ	Ī	I	I	T	I	I	I	L	I	1	1	1	1	T	I T	Ī	Ī	1	I T	I	Ī	1	1	I	I	I	I ·		I	1	1	Ī	I	I	I	I	I	I T	T	l.			+		-	46	_	45	1	+	0	98%	+
okoto araba	NWZ NEZ	I	I	I	I	I	I	I	I	1	I	I	1	1	I T	I I	I T	I T	I T	I T	Ī	Ī	1	I	I	I	1	I		1	1	1	I	1	I	I	I	1	I T	I T	1 .				I 1	-	46 46		46 32	0 14	+	0	70%	
arara Tobe	NEZ NEZ	Ī	Ţ	T	T	T	T	I	Ţ	T	Ī	Ī	Ī	Ī	T	Ī	T	ī	Ī	Ī	Ī	Ī	Ī	Ī	Ī	1	Ī	T :		1	Ī	Ī	T	T	L T	T	T	Ī	Ī	T	L .	1					40 46	_	oz 46	0	+	0	100	
amfara	NWZ	Ī	Ī	Ī	T	Ī	T	Į.	T	T	Ī	Ī	L	Ī	T	Ī	Ī	ī	Ī	Ī	Ī	Ī	I	İ	Ī	Ī	I.	T '		Ī	Ī	Ī	L	T	Ī	Ī	T	L	L	T	1 1				1	1	46		36	10	+	0	78%	
Total number of reports expected [E		37	77	Ñ	37	37	37	37	37	37	37	37	37	37	37	Ñ	37	37	37	Ñ	37	37	37	37	Ñ	37	37	37 3	3	37	37	37	3	37	37	Ĭ	37	37	37	37	37 3	7 3	1 3	7	7 3	1	1702	Ħ			Ť		147	T
Total reports sent on time (T		32	35	34	35	34	29	25	27	33	33	35	34	36	_	_	35	_	_	32	32	33	33	33	29	34	30	29 3	2 3	2 35	33	33	24	31	27	29	34	31	29	35	8 3	5 3	3 3	1	2 3	0		T	1475		Ť		t	t
Total reports sent late (L		5	2	3	2	3	8	12	10	4	ļ	2	3	1	1	2	2	2	ļ	4	4	3	3	4	7	3	6	6		2	4	4	13	6	8	7	3	6	8	2	9 :		ı	6	5 3	Ť		T		211	T		Г	Ť
otal number of reports not received (N		1	0	0	0	0	0	0	0	0	0	0	1	1	0	0	0	0	0	1	1	1	1	0	1	1	1	2	(0	0	0	0	0	2	1	0	0	0	0	0	())	0 4						T	16	Г	Ť
Timeliness of reports =110°T/1		865	94.6	919	946	919	78.4	67.	730	89.	2 89.2	94,6	919	973	W3	946	46 9	46	89.2	N65	865	89.2	89.2	892	78.4	91,9	81.1	78.4 8	5 8	5 94	892	89.2	64.9	83.8	73.0	78.4	91,9	83.8	784 9	46 7	57 9	.6 89	2 8	88 8	65 81	1					Ī		87%	
mpleteness of reporting=1004[E-N]/1		1000	100.0	100.0	1000	100,0	100.0	100	0 100	100	0 100	100.0	1000	100	00.0	00.0	000 1	NO :	100,0	973	973	97.3	97.3	100.0	973	1000	973	946 9	3 10	100.	100,0	100.0	100.0	100,0	94.6	973	WJ 1	100.0	000 1	NA 1	00.0 10	00 100	0.0 10	0.0 10	00 89	12					Ī			Ī
																J													Ţ												Ţ	ļ	Ţ	Ţ	Ţ	Ţ								I
est Week		46																																																	Lis	t update	16th N	nend