



SITUATION REPORT

Nigeria Centre For Disease Control (NCDC)

www.ncdc.gov.ng

PLOT 800 EBITU UKIWE STREET, JABI ABUJA, NIGERIA. TOLL FREE CALL: 0800-970000-10. E: info@ncdc.gov.ng 📝 f @NCDCgov



HIGHLIGHTS

TITLE:	2019 MEASLES OUTBREAK IN NIGERIA
SERIAL NUMBER:	5
EPI-WEEK:	15
DATE:	April 20, 2019

Highlights

- The National Measles Emergency Operations Centre was activated on the 11th March 2019, in response to rising number of measles cases across some states and is coordinating response activities.
- At epi week 15, 1925 suspected cases of Measles were recorded in 31 states with 11 deaths (CFR 0.57%.)
- Between epi weeks 1 and 15, 2019, a total of 20,127 suspected cases have been recorded from 621 LGAs in 36 states and FCT with 50 deaths (CFR =0.25%). Of the 4338 samples tested, 819 were IgM positive for Measles (confirmed).
- Borno (958), Adamawa (180), Yobe (161), and Kaduna (124) account for 75.0% of all the cases reported in week 15 of 2019.
- Rapid response teams (RRT) have been deployed to states to support intensified surveillance, reactive vaccination and other response activities.
- The first RRTs were deployed to Borno, Katsina, Ogun and Bauchi states in epi weeks 5 and 6, 2019. Another RRT is deployed to Yobe and Katsina states (25th March, 2019).

Key Indicators(Weeks 1 to 15)	Number
New cases reported at week 15	1925
Total death as at week 15	11(0.57%)
Total cases reported	20127
Total Deaths	50(0.25%)
Confirmed cases	819
Total samples collected	4338
Total number of LGAs with suspected	621
cases	021

















TABLE 1: SUMMARY OF MEASLES REPORTED CASES BY STATES WEEK 01_15, 2019

States	Epiweek15	WK 01- 15,2019
Abia	10	169
Adamawa	180	450
Akwa Ibom	17	64
Anambra	15	183
Bauchi	54	584
Bayelsa	9	62
Benue	6	68
Borno	958	9759
Cross River	8	40
Delta	0	12
Ebonyi	6	54
Edo	6	68
Ekiti	20	209
Enugu	12	105
FCT	6	71
Gombe	29	169
Imo	23	139
Jigawa	0	307
Kaduna	124	701
Kano	76	897
Katsina	3	2671
Kebbi	19	165
Kogi	2	128
Kwara	8	92
Lagos	6	88
Nasarawa	6	92
Niger	0	107
Ogun	19	235
Ondo	0	110
Osun	28	226
Оуо	40	315
Plateau	18	173
Rivers	15	91
Sokoto	36	273
Taraba	2	28
Yobe	161	1139
Zamfara	3	83
Total cases	1925	20127

















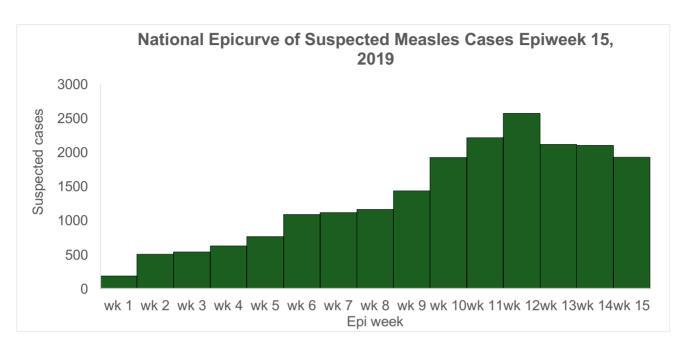
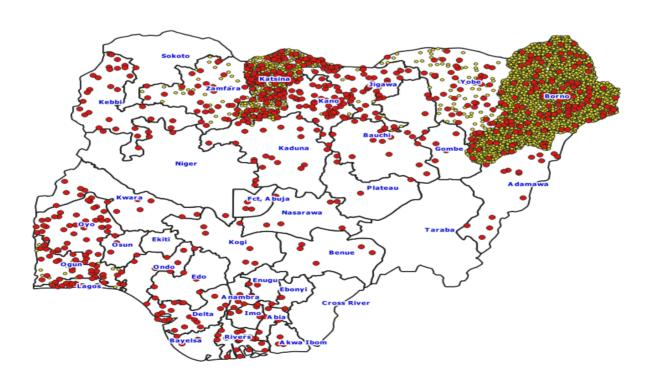


Figure 1: Epidemic curve of Measles cases in Nigeria as at Epiweek 15






















Figure 2: Nigeria Measles Randomized dot Map of Confirmed/Epi Link cases as at week 15, 2019

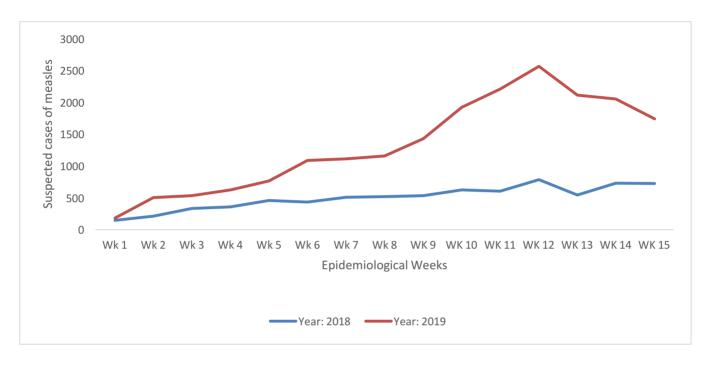


Figure 3: Trends of reported Measles cases in Nigeria 2018 and 2019 week 1-15















