Epi Week: 47 2021

**Cholera Situation Report** 





Nigeria Centre for Disease Control

Protecting the health of Nigerians

www.ncdc.gov.ng

PLOT 801 EBITU UKIWE STREET, JABI ABUJA, NIGERIA. **TOLL FREE CALL**: 6232. **Email**: info@ncdc.gov.ng

@NCDCgov

# **Cholera Situation Report**

WEEKLY EPIDEMIOLOGICAL REPORT 24

Epidemiological week 47: (22 November to 28 November 2021)

Key Points							
Table 1: Summar	y of current week (Ep	i week 47 ,2021)					
Suspected	Deaths	Case Fatality	States	LGAs			
Cases	(Suspected cases)	Ratio (%)	Reporting Cases	Reporting cases			
217	9	4.1%	9	21			

## Table 2: Cumulative summary from Epi week 1 - 47,2021

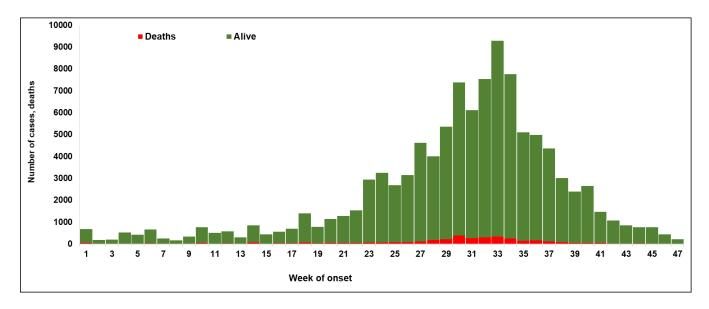
Suspected	Deaths	Case Fatality	States	LGAs
Cases	(Suspected cases)	Ratio (%)	Reporting Cases	Reporting cases
106,348	3,579	3.4%	33	402

# Week 47 Highlights

- Thirty-two states and FCT have reported suspected cholera cases in 2021. These are Abia, Adamawa, Bauchi, Bayelsa, Benue, Borno, Cross River, Delta, Ebonyi, Ekiti, Enugu, FCT, Gombe, Jigawa, Kaduna, Kano, Katsina, Kebbi, Kogi, Kwara, Lagos, Nasarawa, Niger, Ogun, Ondo, Osun, Oyo, Plateau, Sokoto, Taraba, Yobe, Rivers and Zamfara
- In the reporting week, 9 states reported **217** suspected cases Adamawa (139), Nasarawa (22), Taraba (22), Yobe (14), Zamfara (7), Oyo (7), Benue (4), Gombe (1) and Ondo (1)
- There was **51% decrease in the number of new suspected cases** in week 47 (217) compared with week 46 (440)
- Adamawa (139), Nasarawa (22) and Taraba (22) account for 84% of 217 suspected cases reported in week 47
- During the reporting week, 27 Cholera Rapid Diagnostic Test (RDT) was conducted. RDT conducted was from Adamawa (15), Taraba (11) and Ondo (1). Of this, a total of 10 (37%) was positive
- No stool culture was done
- Of the cases reported, there were nine deaths from three states reporting with a weekly case fatality ratio (CFR) of 4.1%
- No new state reported cases in week 47
- The national multi-sectoral EOC activated at level 02 continues to coordinate the national response

## Cholera Situation Report Cumulative Epi-Summary

- As of **28<sup>th</sup> November 2021**, a total of **106**,348 suspected cases including **3**,579 deaths (CFR **3**.4%) have been reported from 32 states and FCT in 2021
- Of the suspected cases since the beginning of the year, **age group 5 14 years** is the most affected age group for male and female
- Of all suspected cases, **50% are males and 50% are females**
- Four states Bauchi (19,470 cases), Jigawa (15,141 cases) Kano (12,116 cases), and Zamfara (11,927 cases) account for 55% of all cumulative cases
- Twelve LGAs across five states Bauchi (4), Zamfara (4), Jigawa (2), Kano (1) and Katsina (1) have reported more than 1,000 cases each this year



## Figure 1: National Epidemic curve of weekly reported Cholera cases, week 1 to week 47, 2021

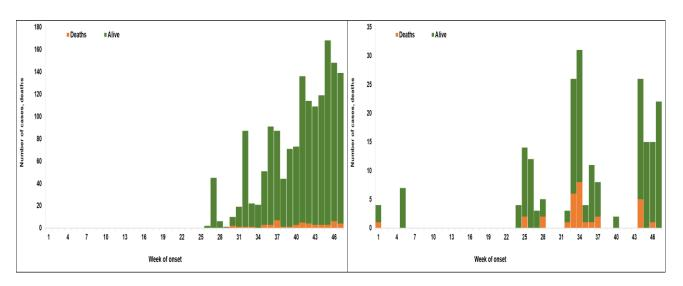
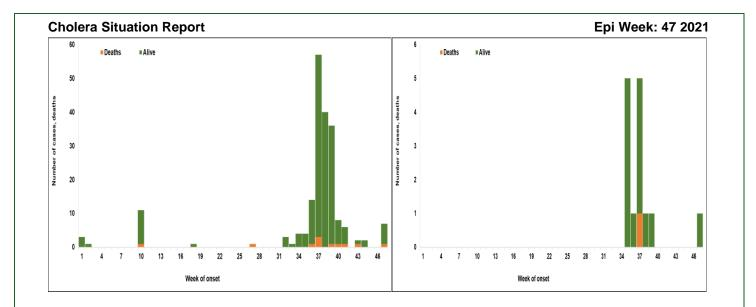


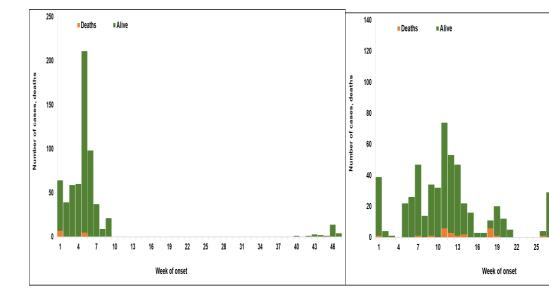
Fig 2: Adamawa epidemic curve, week 1 to week 47,

Fig 3: Taraba epidemic curve, week 1 to week 47, 2021











# Fig 7: Nasarawa epidemic curve, week 1 to week 47, 2021

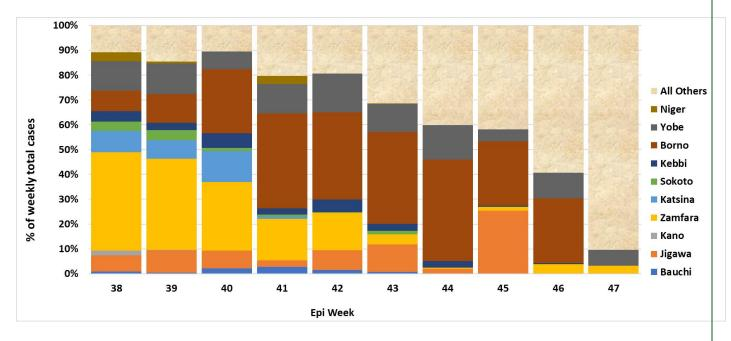
28 31 34 37 40 43 46

# Table 3: Top 10 states in cumulative cases

			Percent of cumulative	Cumulative % of
No	State	Cases	cases	total cases
1	Bauchi	19,470	18%	18%
2	Jigawa	15,141	14%	33%
3	Kano	12,116	11%	44%
4	Zamfara	11,927	11%	55%
5	Katsina	8,602	8%	63%
6	Sokoto	8,477	8%	71%
7	Kebbi	5,949	6%	77%
8	Borno	4,750	4%	81%
9	Yobe	3,993	4%	85%
10	Niger	2,821	3%	88%
Total		93,246	88%	

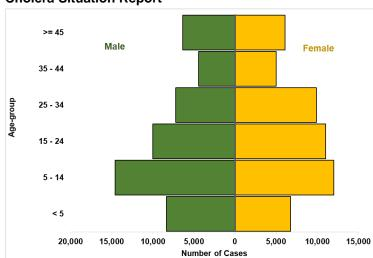
# Cholera Situation Report Table 4: Top 15 Local Government Areas (LGAs) in cumulative cases

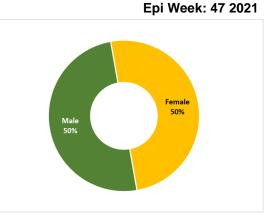
				% of cumulative	
No	LGA	State	Cases	cases	Cumulative %
1	Bauchi	Bauchi	9336	9%	9%
2	Zurmi	Zamfara	2888	3%	11%
3	Anka	Zamfara	2637	2%	14%
4	Shinkafi	Zamfara	2342	2%	16%
5	Gusau	Zamfara	2012	2%	18%
6	Funtua	Katsina	1959	2%	20%
7	Sumaila	Kano	1923	2%	22%
8	Toro	Bauchi	1911	2%	24%
9	Ganjuwa	Bauchi	1311	1%	25%
10	Tafawa Balewa	Bauchi	1081	1%	26%
11	Gwadabawa	Sokoto	969	1%	27%
12	Dange-Shuni	Sokoto	958	1%	28%
13	Damaturu	Yobe	896	1%	28%
14	Ningi	Bauchi	860	1%	29%
15	Bichi	Kano	837	1%	30%
Total			31,920	30%	



## Figure 8: Percentage contribution of weekly cases by state in recent 10 weeks, week 38 - 47, 2021







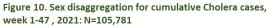
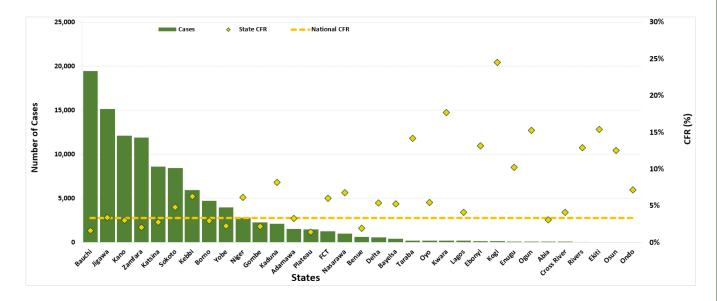


Figure 9. Age-Sex Pyramid for cumulative Cholera Cases, week 1-47 , 2021: N=105,781  $\,$ 



## Figure 11: Number of cumulative cholera cases with case fatality ratio (CFR) by state, week 1 - 47, 2021

**Cholera Situation Report** 

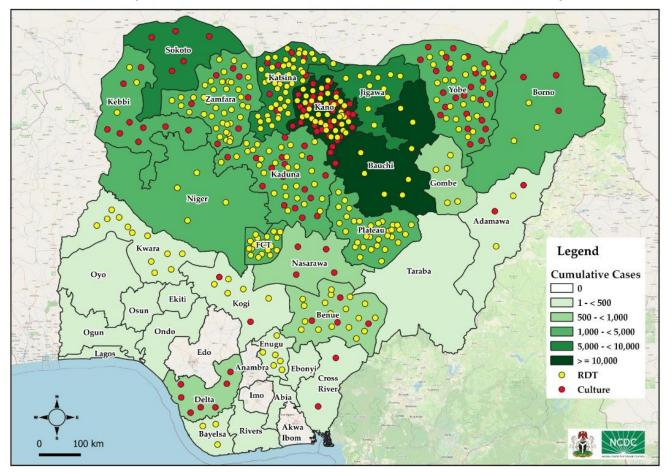
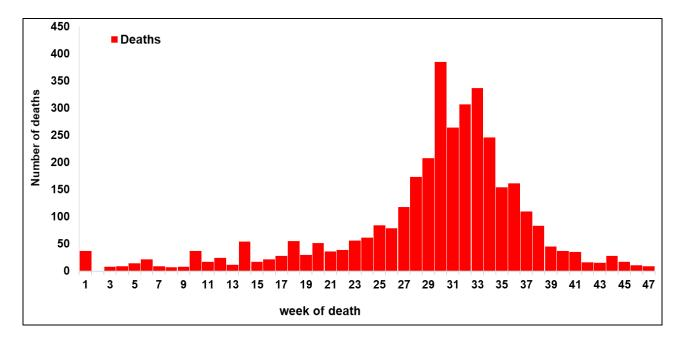


Figure 12. Map of Nigeria showing states with RDT + Culture confirmation and suspected cases, week 1 - 47, 2021



### Figure 13: Trends in Deaths, week 1 - 47, 2021, Nigeria

## Cholera Situation Report Table 5. Summary table for Weekly & Cumulative number of Cholera Cases, for 2021

States		Current week: (Week 47 )			Cumulative (Week 1 - 47 )							
Reporting State		Cases		Deaths			Tests				Tests	
cases in 2021	outbreak status*	Cases	% change	Deaths	% chan	e RDT (%Po			Deaths	CFR	RDT (%Pos)	Culture (%pos)
1 Bauchi								19,470	320	1.6%	152 (67%)	25 (100
2 <b>Jigawa</b>	Active							15,141	. 517	3.4%	507 (2%)	
3 Kano								12,116	368	3.0%	21 (95%)	21 (819
4 Zamfara	Active	7	▼ 59%					11,927	244	2.0%	147 (67%)	100 (749
5 Katsina								8,602	237	2.8%	222 (23%)	139 (12
6 Sokoto								8,477	410	4.8%		5 (80
7 Kebbi	Active		▼ 100%					5,949	374	6.3%	69 (65%)	25 (72
8 Borno	Active		▼ 100%					4,750	140	2.9%	1245 (12%)	250 (28
9 Yobe	Active	14	▼ 69%		▼ 10	)%		3,993	91	2.3%	167 (52%)	89 (90
10 Niger								2,821	174	6.2%	79 (61%)	
11 Gombe	Active	1	▼ 98%					2,303	50	2.2%	294 (84%)	
12 Kaduna	Active		▼ 100%					2,132	175	8.2%	190 (53%)	15 (87
13 Adamawa	Active	139	▼ 6%	4	▼ 3	3% 15 (6	7%)	1,563	51	3.3%	251 (64%)	95 (64
14 Plateau								1,486	5 21	1.4%	76 (43%)	5 (0
15 FCT								1,286		6.0%	29 (72%)	
16 Nasarawa	Active	22	▼ 44%	4	▲ 30	0%		1,013		6.8%	15 (100%)	30 (80
17 Benue	Active	4	▼ 71%					624		1.9%	30 (67%)	4 (100
18 Delta								578		5.4%	()	5 (40
19 Bayelsa								440		5.2%	8 (75%)	6 (0
20 Taraba	Active	22	▲ 47%		▼ 10	)% 11(	7%)	212		14.2%	30 (50%)	- (-
21 <b>Oyo</b>	Active	7	▲ 100%			0%	5767	201		5.5%	14 (50%)	1 (100
22 Kwara	, locive		_ 100/	-				198		17.7%	137 (12%)	1 (100
23 Lagos	Active		▼ 100%		▼ 10	1%		196		4.1%	137 (1270)	192 (5
24 Ebonyi	Active		100/0		, 10	//0		175		13.1%	3 (100%)	152 (5
25 Kogi								173		24.5%	9 (78%)	8 (50
26 Enugu								127		10.2%	7 (100%)	0 (50
27 Ogun								105		15.2%	45 (62%)	
28 Abia								97		3.1%	43 (02%) 5 (40%)	5 (40
29 Cross River	Active							97		4.1%	4 (75%)	6 (33
	Active							-			4 (75%)	0 (55
30 Rivers 31 Ekiti								62		12.9%	E (000/)	0 /25
								26		15.4%	5 (80%)	8 (25
32 Osun 33 Ondo	Active	1	▲ 100%				0%)	16		12.5% 7.1%	2 (50%)	2 (0 1 (100
33 01100	Active	I	100%			1(	J70]	14	• 1	7.176	5 (20%)	1 (100
National	15	217	▼ 51%	9	▼ 18	% 27 (3)	<b>!%</b> )	106,348	3,579	3.4%	3768 (35%)	1037 (4

# Table 6: Response activities

Cholera Situation Rep	ort	Epi Week: 47 2021
Pillar	Activities to date	Next steps
Coordination	<ul> <li>Response is being coordinated by the national multi-sectoral EOC hosted at NCDC, in collaboration with Federal Ministry of Health (FMOH), Federal Ministry of Water Resources (FMWR), Federal Ministry of Environment (FMEnvrt), and partners</li> <li>National Rapid Response Teams (RRTs) with response commodities deployed by NCDC to support the response in sixteen states - Benue, Kano, Kaduna, Zamfara, Bauchi, Plateau, Jigawa, Katsina, Niger, Gombe, Sokoto, Kebbi, Oyo, Yobe, Adamawa, Borno, Ogun, Cross River and the FCT</li> </ul>	<ul> <li>The national multi- sectoral EOC activated at level 02 continues to coordinate the national response</li> <li>Continue zonal level trainings on cholera detection, reporting and case management</li> <li>Planned After Action Review (AAR)</li> </ul>
Surveillance	<ul> <li>Ongoing surveillance in all states through the routine Integrated Disease Surveillance and Response (IDSR) and Event Based Surveillance (EBS)</li> <li>Providing offsite/onsite support to states and follow up for daily reporting and progress with response activities</li> </ul>	<ul> <li>Continue data collation and harmonisation</li> <li>Continue zonal level trainings on data analysis</li> </ul>
Case Management & IPC	Provided technical support and response commodities to affected states	<ul> <li>Continue providing technical support on case management and IPC to states</li> <li>Continue training of Health Care Workers (HCW) on management of cholera</li> <li>Continuous follow up with states for updates and support</li> </ul>
Laboratory	<ul> <li>Supported testing of samples received from Benue, Niger, Plateau, Bauchi, Jigawa, Kaduna, Kano, Kwara, Katsina, Enugu, Bayelsa, Adamawa, Nasarawa, Gombe, Yobe, Borno, Oyo, Kebbi, Sokoto, Ebonyi, Abia, Taraba and FCT at NCDC National Reference Laboratory (NRL), Abuja</li> <li>Ongoing testing across state-level laboratories</li> </ul>	<ul> <li>Planned sub-national level training of Laboratory Scientists on sample collection and analysis</li> </ul>
WASH	<ul> <li>Hygiene promotion, provision of safe water, water chlorination, household disinfection and sensitisation on dangers of open defecation ongoing in high-risk communities by WASH sector partners and Community Health Volunteers in the affected states</li> <li>Continuous construction of sanitation and hygiene facilities with boreholes in cholera hotspots</li> </ul>	<ul> <li>Continue distribution of hygiene kits to affected states</li> </ul>
Logistics	Essential response commodities are being distributed to all cholera affected states	Continue supporting affected states with

Cholera Situation Rep	Cholera Situation Report			
		essential response commodities		
Vaccination (led by NPHCDA)	<ul> <li>Epidemiological trend is being monitored to guide ICG request for planned vaccination campaigns</li> <li>Reactive OCV campaigns were conducted in March at Agatu LGA, Benue State; July at Bauchi LGA, Bauchi State; October at Dutse, Birnin-Kudu and Hadejia LGAs of Jigawa state, Damaturu LGA of Yobe state</li> </ul>	<ul> <li>Continue monitoring epidemiological trend to guide ICG request for planned vaccination campaigns</li> <li>Planned OCV campaigns in: Zamfara State (LGAs: Shinkafi, Zurmi)</li> </ul>		
Risk communication	<ul> <li>Cholera jingles are being aired in English and local languages</li> <li>Community social mobilisation, media interviews, distribution of Information, Education and Communication (IEC) materials and awareness campaigns ongoing in affected communities</li> <li>Conducted Ministerial press briefings</li> </ul>	<ul> <li>Continue airing of cholera jingles and distribution of IEC materials</li> <li>Continue media engagement meetings and training of journalist, other media professionals</li> <li>Continued follow-up with states for update on risk communication</li> </ul>		
State Response	Multi-sectoral State-level EOCs currently activated in Zamfara, Kaduna, Bauchi, Plateau, Kano, Enugu, Jigawa, Niger, Gombe, Sokoto, Katsina, Adamawa, Borno, Oyo, Lagos, Kebbi, Yobe, Ogun, Cross River, Taraba and the FCT	Continue supporting state response activities		

## **Cholera Situation Report**

# Challenges

- Difficulty in accessing some communities due to security concerns
- Open defecation in affected communities
- Lack of potable drinking water in some rural areas and urban slums
- Inadequate vaccines to cover all LGAs, wards and settlements with cholera outbreaks
- Inadequate health facility infrastructure and cholera commodities for management of patients (Ringer's lactate and ORS)
- Inadequate trained personnel in states for case management
- Poor and inconsistent reporting from states

# Next Steps

- Conduct training on cholera surveillance, hotspot mapping and develop state level preparedness and response plans
- Maintain communication with and support to states for data reporting and response
- Conduct OCV campaigns in Zamfara State
- Develop and submit cholera vaccination request to International Coordinating Group (ICG) and the Global Task Force for Cholera Control (GTFCC) for reactive and preventive cholera campaign with NPHCDA
- Continue advocacy to State Governments to increase funding in WASH infrastructure
- Pre-position response commodities across states
- Build capacity for sample collection, transportation and laboratory diagnosis
- Planned deployment of RRTs to more affected states
- Planned After Action Review (AAR)
- Scale up risk communications

# Notes on this report

# Data Source

Information for this disease was case based data retrieved from the National Cholera Emergency Operations Centre.

# Case definitions

# Suspected Case:

- Any patient aged ≥2 years with acute watery diarrhoea and severe dehydration or dying from acute watery diarrhoea with or without vomiting
- In areas where a Cholera outbreak is declared, any person presenting with or dying from acute watery diarrhoea with or without vomiting

**Confirmed Case:** A suspected case in which Vibrio cholerae O1 or O139 has been isolated in the stool by culture

## Erratum

• A backlog of 387 cases were added to the 53 cases for week 46 and makes a total of 440 cases

# DATA AS REPORTED AND ACCURATE BY NCDC AS AT MIDNIGHT 28th NOVEMBER 2021